# 2016 Michigan MI-1040

Individual Income Tax Forms and instructions

- ✤ E-filing your return is easy, fast, and secure!
- ≁ Eighty percent (over 4 million) of all Michigan taxpayers choose e-file.
- E-filed returns are usually processed within 14 business days (see page 3). Allow 14 days before checking the status of your e-filed return.
- Tax preparers who complete 11 or more Michigan Individual Income Tax returns are required to e-file all eligible returns supported by their software (see page 3).
- ✓ Free e-file is available. Do you qualify?
- ✓ Visit Treasury's Web site at www.MIfastfile.org for a list of e-file resources, how to find an e-file provider, and more information on free e-file services.

# WWW.MIFASTFILE.ORG

**UNCLAIMED PROPERTY**. The Michigan Department of Treasury is holding millions of dollars in abandoned and unclaimed property belonging to Michigan residents. In the past three years nearly **\$300 million has been returned to rightful owners.** To check if Treasury is holding funds for you or your family visit www.michigan.gov/unclaimedproperty.

# FILING DUE DATE: APRIL 18, 2017

### WWW.MICHIGAN.GOV/TAXES

This booklet is intended as a guide to help complete your return. It does not take the place of the law.



### **Help With Your Taxes**

#### New for 2016

**Michigan Standard Deduction.** If the older of you or your spouse (if married filing jointly) was born during the period January 1, 1946 through January 1, 1950, and reached the age of 67 on or before December 31, 2016, you may deduct \$20,000 for single or married filing separately filers or \$40,000 for joint filers against all income, rather than solely against retirement and pension income. Taxpayers that qualify for the Michigan Standard Deduction are not eligible to deduct retirement and pension income on the *Michigan Pension Schedule* (Form 4884).

**Expanded Subtraction for Retirement Benefits.** If the older of you or your spouse (if married filing jointly) was born on or after January 1, 1953 but before January 2, 1955, have reached age 62 and receive Social Security exempt retirement benefits due to employment with a governmental agency, you may be eligible for a retirement and pension deduction. For more information see *Michigan Pension Schedule* (Form 4884).

#### **City of Detroit**

In January 2016, the Michigan Department of Treasury began processing City of Detroit Individual Income Tax Returns. Your City of Detroit return may be filed with your Michigan return. For more information and instructions visit **www.michigan.gov/citytax**.

#### **Tax Assistance**

The Michigan Department of Treasury (Treasury) offers a variety of services designed to assist you, and most are available 24 hours a day, seven days a week.

**IMPORTANT:** To obtain information about your account using the Internet and Telephone Options you will need the following information from your return:

- Social Security number (SSN) of the primary filer (the filer listed first on the return)
- Tax year of the return
- Adjusted gross income (AGI) or total household resources
- Filing status (single, married filing jointly, married filing separately).

#### Internet Options

#### www.michigan.gov/incometax

Find the following information on this Web site:

- Current year forms and instructions
- Answers to many tax preparation questions
- Most commonly used tax forms
- Free assistance in preparing your return
- Retirement, Pension, Interest, Dividends, Capital Gain Estimators
- Other tax resources.

Select "Check My Income Tax Information" where you can:

- Check the status of your return
- Check estimated payments you made during the year
- Check the status of letters you have sent to Treasury
- Pay your tax due on the MI-1040, and make quarterly estimated income tax and individual income tax extension payments
- Change your address
- Ask a specific question about your account.

#### <u>Telephone Options</u> 517-636-4486 Automated Information Service

With Treasury's automated phone system, you can:

- Request the status of your refund
- Check the status of letters you have sent to Treasury
- · Request information on estimated payments
- Order current tax year forms.

While most questions can be answered by the Automated Information Service, customer service representatives are available from 8 a.m. to 4:45 p.m., Monday through Friday.

Assistance is available using TTY through the Michigan Relay Service by calling 1-800-649-3777 or 711. Printed material in an alternate format may be obtained by calling 517-636-4486.

#### Forms

Find tax forms using the Internet and Telephone Options listed on this page. Commonly used forms are also available at Treasury offices (see back cover), most public libraries, Northern Michigan post offices, and Michigan Department of Health and Human Services (MDHHS) county offices.

#### Adjusted Gross Income (AGI)

Throughout this booklet, Treasury refers to adjusted gross income as AGI. When AGI is asked for, copy your AGI directly from your U.S. Form *1040*, U.S. Form *1040A*, or U.S. Form *1040EZ*.

# Tax Rate, Exemption Allowances, and Deductions for Retirees and Seniors

The income tax rate for 2016 is 4.25 percent.

For tax year 2016, the personal exemption allowance is \$4,000, the special exemption allowance for deaf, blind, hemiplegic, paraplegic, quadriplegic, or totally and permanently disabled is \$2,600 and the exemption allowance for qualified disabled veterans is \$400. See page 8 for more information.

Retirement and pension benefits included in AGI from a pension or an Individual Retirement Account (IRA) may be deductible. See Form 4884 instructions beginning on page 14 for further details regarding retirement and pension benefit deductions based on year of birth and filing status.

Senior citizens born before 1946 may be able to deduct part of their interest, dividends, and capital gains that are included in AGI. For 2016, the deduction is limited to a maximum of \$11,115 for single filers and \$22,229 for joint filers. See *Michigan Schedule 1* (Schedule 1) instructions beginning on page 10 for further details regarding dividend/interest/capital gains deductions.

# Filing Extension Granted for Military Personnel Serving in a Combat Zone

United States military personnel serving in a combat zone on April 18, 2017, will be given 180 days after leaving the combat zone to file their federal and State tax returns and will be exempt from penalties and interest. When e-filing, service men and women serving in combat zones should enter the words "*Combat Zone*" in the preparer notes. When filing a paper return, print "*Combat Zone*" in ink on the top of page 1 of the MI-1040.

#### Appeals of Adjusted Refunds or Credits

Taxpayers have 60 days from the issuance of refund denials, refund adjustments, or Treasury decisions (other than final assessment), that may be appealed under Section 22 of the Revenue Act, to request informal conferences.

# Choose e-file Instead of Paper Returns. Get Your Refund Fast!

E-filing eliminates many of the errors that lengthen processing times. E-filed returns are usually processed within 14 days. Tax preparers who complete 11 or more individual income tax returns are required to e-file all eligible returns. Visit **www.MIfastfile.org** for a list of e-file resources, how to find an e-file provider, and more information on free e-file services. When e-filing, do not mail a paper copy of your return.

#### Property Tax Credits/Refunds

A reminder from the Internal Revenue Service (IRS): Michigan homestead property tax credit and homestead exemption refunds received in 2016 may be taxable on your 2016 U.S. Form *1040*. If you claimed an itemized deduction for property taxes on your 2015 U.S. Form *1040* and then received a refund in 2016 from the State or your local unit of government for a portion of those taxes, you must include that refund as income on your 2016 U.S. Form *1040*. If you have questions about the taxability (for federal tax purposes) of the refunds, call the IRS at 1-800-829-1040.

What You Should Know About Your Michigan 1099-G

If you claimed itemized deductions on your 2015 federal income tax return and received a Michigan tax refund in 2016, you will be mailed a 2016 Michigan 1099-G in early 2017 that shows the amount of your 2015 refund that was issued in 2016. The refund amount will include any amounts credited forward to 2016 estimated tax, prior year refunds issued in 2016, refund amounts intercepted for back tax assessments or other debts (such as child support or court-ordered garnishments), and any portion of a refund assigned to pay use tax or any amount you contributed as a voluntary contribution. The refund amount will not include homestead property tax credits, earned income tax credits, or other refundable tax credits claimed on your MI-1040. The 1099-G is not a bill. Visit www.michigan.gov/taxes for more information about your Michigan 1099-G.

#### A Note About Debts

By law, any money you owe to the State and other state agencies must be deducted from your refund or credit before it is issued. Debts include money you owe for past-due taxes, student loans, child support due to the Friend of the Court, an IRS levy, money due to a state agency, a court-ordered garnishment, or other court orders. Taxpayers who are married filing jointly may receive an *Income Allocation for Non-Obligated Spouse* (Form 743) after the return is filed. Completing and filing this form may limit the portion of the refund that can be applied to a debt. If Treasury applies all or part of your refund to any of these debts, you will receive a letter of explanation.

#### Who Must File a Return

File a return if you owe tax, are due a refund, or your AGI exceeds your exemption allowance. You should also file a Michigan return if you file a federal return, even if you do **not** owe Michigan tax. This will eliminate unnecessary correspondence from Treasury.

If your parents (or someone else) can claim you as a dependent on their return and your AGI is \$1,500 or less if single or married filing separately or \$3,000 or less if filing a joint return, you do not need to file a return unless you are claiming a refund of withholding.

**Important:** If your income subject to tax (MI-1040, line 14) is less than your personal exemption allowance (line 15) and Michigan income tax was withheld from your earnings, you must file a return to claim a refund of the tax withheld.

#### Who Must File a Joint Return

If you are considered married for federal tax purposes, you must file your Michigan return using either the married filing jointly or married filing separately filing status. This applies to all couples who are married under the laws of the State of Michigan or under the laws of another state. If you filed a joint federal income tax return, you must file a joint Michigan income tax return. If you and your spouse filed separate federal returns, you may file separate or joint Michigan returns.

#### When to File Your Return

Always complete your federal tax return before your Michigan return. You may file a Michigan return even if you are not required to file a federal return.

Your return must be postmarked no later than April 18, 2017, to avoid penalty and interest. Payment must be included with your return. Make your check payable to "State of Michigan" and write the last four digits of your Social Security number(s) and "2016 income tax" on the front of the check.

### How to Complete and File Paper Returns

#### **Completing Michigan Forms**

Treasury captures the information from paper income tax returns using an Intelligent Character Recognition (ICR) process. If completing a paper return, avoid unnecessary delays by following the guidelines below so your return is processed quickly and accurately.

- Use black or blue ink. Do not use pencil, red ink, or felt tip pens. Do not highlight information.
- **Print using capital letters** (UPPER CASE). Capital letters are easier to recognize.
- 0123456789 Print numbers like this: Do **not** put a slash through the zero ( $\emptyset$ ) or seven ( $\mathcal{P}$ ).
- Fill check boxes with an [X]. Do not use a check mark.
- Leave lines/boxes blank if they do not apply or if the amount is zero unless otherwise directed.
- Do not write extra numbers, symbols, or notes on the return, such as cents, dashes, decimal points, commas, or dollar signs. Enclose any explanations on a separate sheet unless you are instructed to write explanations on the return.
- Stay within the lines when entering information in boxes.
- If a form is multiple pages, all pages must be filed.
- Report all amounts in whole dollars. Round down amounts of 49 cents or less. Round up amounts of 50 cents or more. If cents are entered on the form, they will be treated as whole dollar amounts.

#### When You Have Finished

If the tax preparer is someone other than the taxpaver, he or she must enter the business name, address, and telephone number of the firm he or she represents and Preparer Tax Identification Number (PTIN), Federal Employer Identification Number (FEIN), or Social Security number. Check the box to indicate if Treasury may discuss your return with your tax preparer.

Assemble your returns and attachments and staple in the upper-left corner. Do not staple your check to your return. A sequence number is printed in the upper-right corner of the following Michigan forms to help you assemble them in the

If you cannot file before the due date and you owe tax, you may file an Application for Extension of Time to File Michigan Tax Returns (Form 4) with your payment. This allows an extension of time to file, but not to pay. Payment is due no later than April 18, 2017, otherwise penalty and interest may apply. See page 5. If you are due a refund, you must file a return within four years of the due date to obtain the refund. Keep a copy of your return and all supporting schedules for six years.

#### Penalty and Interest Added for Filing and Paving Late

If you file and pay late, Treasury will add a penalty of 5 percent of the tax due. After the second month, penalty will increase by an additional 5 percent per month, or fraction thereof, up to a maximum of 25 percent of the tax due. If you pay late, you must add penalty and interest to the amount due. For the latest interest rates visit, www.michigan.gov/taxes.

correct order behind your MI-1040:

- Additions and Subtractions (Schedule 1)
- Nonresident and Part-Year Resident (Schedule NR)
- Farmland Preservation Tax Credit (MI-1040CR-5)
- Schedule of Taxes and Allocation to Each Agreement (Schedule CR-5)
- Property Tax Credit (MI-1040CR or MI-1040CR-2)
- Federal Schedules (see Table 3, page 59)
- Schedule of Apportionment (MI-1040H)
- Underpayment of Estimated Income Tax (MI-2210)
- Withholding Tax Schedule (Schedule W)
- Adjustments of Capital Gains and Losses (MI-1040D)
- Adjustments of Gains and Losses From Sales of Business Property (MI-4797)
- Voluntary Contributions Schedule (4642)
- Sales and Other Dispositions of Capital Assets (MI-8949)
- Pension Schedule (4884)
- Pension Continuation Schedule (4973)
- Married Filing Separately and Divorced or Separated Claimants Schedule (5049).

If you are also filing a Home Heating Credit Claim (MI-1040CR-7), do not staple it to your return; fold it and leave it loose in the envelope. Do not staple multiple prior year returns together.

If you are also filing a City of Detroit return, do not staple it to your State of Michigan return; fold it and leave it loose in the envelope.

#### Where to Mail Your Return

Mail refund, credit, or zero due returns to: Michigan Department of Treasury Lansing, MI 48956

If you owe tax, mail your return to: Michigan Department of Treasury Lansing, MI 48929

Make your check payable to "State of Michigan" and print the last four digits of your Social Security number and "2016 income tax" on the front of your check. To ensure accurate processing of your return, send one check for each return type. Do not staple your check to your return.

Do not mail your 2016 return in the same envelope with a return for years prior to 2016; mail your 2016 return in a separate envelope.

#### **Important Reminders**

- **Missing pages.** The MI-1040, MI-1040CR, MI-1040CR-2, MI-1040CR-7, MI-1040X-12 and MI-1040X are multiple-page forms. All pages must be completed and submitted for Treasury to process the return timely.
- Use correct tax year forms. For example, do not use a 2015 form to file your 2016 return.

### **Special Situations**

#### Extensions

To request more time to file your Michigan tax return, send a payment of your estimated tax to Treasury with a copy of your federal extension (U.S. Form 4868) on or before the original due date of your return. Treasury will extend the due date to your new federal due date. If you do not have a federal extension, file an *Application for Extension of Time* to File Michigan Tax Returns (Form 4) with your payment. Treasury will not notify you of approval. Do not file an extension if you will be claiming a refund.

An extension of time to file is not an extension of time to pay. If you do not pay enough with your extension request, you must pay interest on the unpaid amount. Compute interest from the original due date of the return. Interest is 1 percent above the prime rate and is adjusted on July 1 and January 1. For help calculating the penalty and interest, visit www.michigan.gov/taxes.

You may be charged a penalty of 10 percent or more if the balance due is not paid with your extension request.

When you file your MI-1040, include on line 30 the amount of tax you paid with your extension request. Attach a copy of your federal or state extension to your return.

#### **2017 Estimated Payments**

Usually, you must make estimated income tax payments if you expect to owe more than \$500 when you file your 2017 MI-1040. This is after crediting the property tax, farmland, any other refundable or nonrefundable credits, and amounts you paid through withholding.

Common income sources which make estimated payments necessary are self-employment income, salary, wages, or retirement benefits if you do not have enough tax withheld, tips, lump sum payments, unemployment benefits, dividend and interest income, income from the sale of property (capital gains), business income and rental income.

You may ask your employer to increase your withholding to cover the taxes on other types of income.

Estimated payments are due April 18, 2017; June 15, 2017; September 15, 2017; and January 16, 2018. If you are a fiscal year filer, the due dates are the same as your federal estimated payment due dates.

If you made estimated payments for 2016, Treasury will send you personalized vouchers for 2017, unless you used a tax preparer. Do not use vouchers intended for another taxpayer. If you do not receive personalized vouchers, use a tax preparer, or use tax preparation software to complete your return, you can obtain a *Michigan Estimated Individual Income Tax Voucher* (MI-1040ES) from Treasury's Web site.

• Required attachments. If you do not include all the

required attachments with your return, your refund may be reduced, denied, or delayed. Send original forms. Do

MI-1040CR, MI-104CR-2 and MI-1040CR-7 forms may

be filed alone. All other forms must be filed with a

Missing, incomplete, or applied for Social Security

number. If you don't have an SSN or an Individual

Taxpayer Identification Number (ITIN), apply for one

through the IRS. Do not file your Michigan return until

the

MI-1040,

**Exceptions.** If you expect to owe more than \$500, you may not have to make estimated payments if you expect your 2017 withholding to be at least:

- 90 percent of your total 2017 tax, or
- 100 percent of your total 2016 tax.

not send photocopies.

completed MI-1040.

• Schedules received alone. Only

you have received your SSN or ITIN.

• 110 percent of your total 2016 tax if 2016 AGI was more than \$150,000 if filing joint or single (\$75,000 if your 2016 filing status is married filing separately).

Total 2016 tax is the amount on your 2016 MI-1040, line 21, less the amount on lines 25, 26, 27b and 28.

**Farmers, fishermen or seafarers** may have to make estimated payments, but have different filing options. If at least two-thirds of your gross income is from farming, fishing, or seafaring, you may:

- Delay paying your first 2017 quarterly installment (MI-1040ES) until as late as January 16, 2018, and pay the entire amount of your 2017 estimated tax due, or
- File your 2017 MI-1040 return and pay the entire amount of tax due on or before March 1, 2018.

If you are a farmer or fisherman you will have filed a U.S. *Schedule F, Schedule C,* or *Schedule E* to report income from these activities. Wages earned as a farm employee or from a corporate farm do **not** qualify you for this exception. You are considered a seafarer if your wages are exempt from income tax withholding under Title 46, Shipping, USC, Sec. 11108.

**Failure to make payments or underpayment of estimated payments.** If you fail to make required estimated payments, pay late, or underpay in any quarter, Treasury may charge penalty and interest. Penalty is 25 percent of the tax due (with a minimum of \$25) for failing to make estimated payments or 10 percent (with a minimum of \$10) for failing to pay enough estimated payments or making estimated payments late. Interest is one percent above the prime rate and is computed monthly. The rate is adjusted on July 1 and January 1.

#### Residency

**Resident.** You are a Michigan resident if Michigan is your permanent home. Your permanent home is the place you intend to return to whenever you go away. A temporary absence from Michigan, such as spending the winter in a southern state, does **not** make you a part-year resident.

Income earned by a Michigan resident in a nonreciprocal state (see "Reciprocal States") or Canadian province is taxed by Michigan, and may also be taxed by the other jurisdiction. If you pay tax to both, you can claim a credit on your Michigan return. See instructions for MI-1040, line 18 and the example on page 9.

**Part-year resident.** You are a part-year resident if, during the year, you move your permanent home into or out of Michigan. You must pay Michigan income tax on income you earned, received, or accrued while living in Michigan.

Use *Michigan Nonresident and Part-Year Resident Schedule* (Schedule NR) and the following guidelines to help figure your tax:

- Allocate your income from the date you moved into or out of Michigan
- Bonus pay, severance pay, deferred income, and any other amount accrued while a Michigan resident are subject to Michigan tax no matter where you lived when you received it
- Deferred compensation reported to you on U.S. Form *1099-R* and dividend and interest income are allocated to the state of residence when received
- Part-year residents who lived in Michigan at least six months of the tax year may qualify for a homestead property tax credit (see page 25).

**NOTE:** Out-of-state students who live in Michigan while they are attending school are not considered Michigan residents or part-year residents and should file as nonresidents.

**Nonresident.** Use Schedule NR to figure your Michigan taxable income. You must pay Michigan income tax on the following types of income:

- Salary, wages, and other employee compensation for work performed in Michigan, unless you live in a state covered by a reciprocal agreement (see "Reciprocal States")
- Net rents and royalties from real and tangible personal property in Michigan
- Capital gains from the sale or exchange of real property located in Michigan, or of tangible personal property located in Michigan
- Patent or copyright royalties if the patent or copyright is used in Michigan or if you have a commercial domicile in Michigan
- Income (including dividend and interest income) from an S corporation, partnership or an unincorporated business, or other business activity in Michigan
- Lottery winnings
- Prizes won from casinos or licensed horse tracks located in Michigan. Nonresidents from reciprocal states must also declare these prizes as taxable.

#### **Reciprocal States**

Illinois, Indiana, Kentucky, Minnesota, Ohio, and Wisconsin have reciprocal agreements with Michigan. Michigan residents pay only Michigan income tax on their salaries and wages earned in any of these states. A Michigan resident may file a withholding form with an employer in a reciprocal state to claim exemption from that state's income tax withholding. The out-ofstate income may make Michigan individual income tax estimate payments necessary. Residents of reciprocal states working in Michigan do not have to pay Michigan tax on salaries or wages earned in Michigan but do have to pay Michigan tax on business income earned from business activity in Michigan. A resident of a reciprocal state who claims a refund of Michigan withholding tax must file a Schedule NR along with an MI-1040.

#### **Deceased Taxpayers**

A **personal representative** for the estate of a taxpayer who died in 2016 (or 2017 before filing a 2016 return) must file if the taxpayer owes tax or is due a refund. A full-year exemption is allowed for a deceased taxpayer on the 2016 MI-1040.

Use the decedent's Social Security number and **your** address. If the taxpayer died after December 31, 2015, enter the date of death in the "Deceased Taxpayer" box on page 2 on the 2016 MI-1040.

The **surviving spouse** is considered married for the year in which the deceased spouse died and may file a joint return for that year. Write your name and the decedent's name and both Social Security numbers on the MI-1040. Write "DECD" after the decedent's last name. You must report the decedent's income. Sign the return. In the deceased's signature line, write "Filing as surviving spouse." If the taxpayer died after December 31, 2015, enter the date of death in the "Deceased Taxpayer" box on page 2 of the MI-1040. See "Deceased Taxpayer Chart of Examples" on page 59, example A.

If filing as a **personal representative** or **claimant** and you are claiming a refund for a **single** deceased taxpayer, you **must attach a U.S. Form 1310 or** *Michigan Claim for Refund Due a Deceased Taxpayer* (MI-1310). Enter the decedent's name in the Filer's Name lines and the representative's or claimant's name, title, and address in the Home Address line. See "Deceased Taxpayer Chart of Examples" on page 59, example B or C.

If filing as a **personal representative** or **claimant** of a deceased taxpayer(s) for a **jointly** filed return, you **must attach a U.S. Form 1310 or** *Michigan Claim for Refund Due a Deceased Taxpayer* (MI-1310). Enter the names of the deceased persons in the Filer's and Spouse's Name lines and the representative's or claimant's name, title, and address in the Home Address line. See "Deceased Taxpayer Chart of Examples" on page 59, example D or E.

For information about filing a credit claim, see "Deceased Claimant's Credit" on page 25.

#### **Amended Returns**

If you need to make a correction to your return for tax year 2012 or after, file a *Michigan Amended Individual Income Tax Return* (MI-1040X-12). If you need to make a correction to your 2011 or prior year return, file a *Michigan Amended Individual Income Tax Return* (MI-1040X). If you are due a

refund on your amended return, you must file it within four years of the due date of the original return.

Once you file a joint return, you cannot choose to file separate returns for that year after the due date of the return.

If a change on your federal return affects Michigan taxable income, you must file an MI-1040X-12 or MI-1040X within 120 days of the change. You must include a copy of your amended federal return and all supporting schedules. Include payment of any tax and interest due.

To amend only a homestead property tax or home heating credit, file a revised claim form and print "Amended" on the top of page 1. Do not file an MI-1040X-12 or MI-1040X. If applicable, attach a copy of your property tax statement(s), and/or lease agreement and a copy of your heat statement.

#### **Net Operating Losses (NOL)**

If you have a federal NOL deduction, you must remove the federal deduction to the extent included in federal AGI. Residents accomplish this through an addition on Schedule 1, line 7. Nonresidents accomplish this by allocating the entire NOL deduction, no matter where earned, to Column C on the Michigan Schedule NR. A Michigan NOL deduction in a carryforward year may be claimed on the Schedule 1, line 21.

Part 1 of Application for Michigan Net Operating Loss Refund (MI-1045) is used to calculate the Michigan NOL

Every state that has a sales tax has a companion tax for purchases made outside that state by catalog, telephone, or Internet. In Michigan, that companion tax is called "use tax," but might be described as a remote sales tax because it is a 6 percent tax owed on purchases made outside of Michigan.

Use tax is due on catalog, telephone, or Internet purchases made from out-of-state sellers as well as purchases while traveling in foreign countries when the items are to be brought into Michigan. Use tax must be paid on the total price (including shipping and handling charges).

Beginning October 1, 2015, additional Internet retailers began charging tax on their online sales. Taxpayers should review their records to determine if the online retailer charged tax at the time of sale. If the tax was paid then, no additional tax would be due.

#### How to Report Use Tax

Use Worksheet 1 on page 8 to calculate your use tax and enter the amount of use tax due on MI-1040, line 23.

#### **Worksheet Calculation**

**Line 1:** For purchases of \$0 to \$1,000, multiply your total purchases times 6 percent (0.06) and enter the amount on Line 1, **or**, if you have incomplete or inaccurate receipts to calculate your purchases, you may use "Table 1 - Use Tax" to estimate your taxes (see the following example).

Line 1 should contain a number unless you made no purchases under \$1,000 subject to the use tax.

for the loss year and a copy must be attached to returns to which the loss is carried forward. A separate worksheet showing how the loss has been used in years previous to and succeeding the loss year should always be submitted to verify the claimed carryforward. If carrying the loss back, Part 2 of Form MI-1045 must be filed.

#### Repayments of Income Reported in a Prior Year

If you had to repay money in 2016 that you claimed as income in a previous year (e.g., unemployment benefits), you may be entitled to a credit on your 2016 return for the tax paid in an earlier year.

If you subtracted the repayment in arriving at AGI, no additional credit is allowed on the Michigan return because your income for the year has been reduced by the repayment amount. If the amount of the repayment was deducted on U.S. *Schedule A* or a credit was claimed on U.S. Form *1040*, a credit will be allowed on the Michigan return.

To compute your Michigan credit, multiply the amount you repaid in 2016 by the tax rate which was in effect the year you paid the tax. Then add the amount of the credit to the Michigan tax withheld on MI-1040, line 29. Write "Claim of Right/Repayment" next to line 29.

Attach a schedule showing the computation of the credit, proof of the repayment, and pages 1 and 2 of your U.S. Form *1040* and *Schedule A*, if applicable.

#### Use Tax

**Line 2:** In all cases, if a single purchase is \$1,000 or more and tax is not collected by the seller, you must pay 6 percent use tax on that purchase.

**Example:** Ed ordered a computer from a catalog retailer in New York for \$1,437.50. Ed also purchased items over the Internet for less than \$1,000 during the year, but lost his receipts. He is sure he did not pay Michigan sales tax. Ed's AGI is \$46,500. Ed would complete Worksheet 1 as follows:

Line 1: Ed selects \$36 from Table 1......\$36

Ed would enter \$122 (no cents because the amount is less than 49 cents) on his MI-1040, line 23.

Estimating your taxes does not preclude Treasury from auditing your account. If additional tax is due, you may receive an assessment for the amount of the tax owed, plus applicable penalty and interest.

#### Use Tax on the Difference

If you paid at least 6 percent to another state on your purchase, you do not owe use tax to Michigan. If you paid less than 6 percent, you owe the difference.

**NOTE:** The full 6 percent use tax is also owed on purchases made in a foreign country.

For more information, visit www.michigan.gov/taxes.




TABLE 1 - USE TAX	
<u>AGI</u> *	Tax
\$0 - \$10,000	\$4
\$10,001 - \$20,000	\$12
\$20,001 - \$30,000	\$20
\$30,001 - \$40,000	\$28
\$40,001 - \$50,000	\$36
\$50,001 - \$75,000	\$50
\$75,001 - \$100,000	\$70
Above \$100,000	Multiply AGI by 0.08% (0.0008)
* AGI from MI-1040, line 10.	

### Line-by-Line Instructions for Individual Income Tax Return (MI-1040)

#### Lines not listed are explained on the form.

Line 1: Only married filers may file joint returns. Include name and address.

Lines 2 and 3: Print your Social Security number(s).

Line 5: State Campaign Fund. These funds are disbursed only to candidates for governor, regardless of political party, who agree to limit campaign spending and meet the campaign fund requirements. Checking the box will not raise your tax or reduce your refund.

**Line 6:** Farmers, fishermen, or seafarers may have to make estimated payments, and have different filing options. If at least two-thirds of your gross income is from farming, fishing, or seafaring, check this box. (For estimate filing information, see page 5.)

Line 7: Filing Status. Check the box to identify your filing status. If you filed a joint federal return, you must also file a joint Michigan return. Married couples who file separate federal returns may file a separate or joint Michigan return. If your status is married filing separately (box c), print your spouse's full name in the space provided and print his or her Social Security number on line 3. If you filed your federal return as head of household or qualifying widow(er), you must file your Michigan return as single.

**NOTE:** If you are claiming a homestead property tax credit or home heating credit and you lived with your spouse, it may be easier to file a joint Michigan return because joint total household resources are the basis for computing these credits.

Line 8: Residency. Check the box that describes your Michigan residency for 2016. If you and your spouse had a different residency status during the year, check a box for each of you. Both part-year residents and nonresidents must file *Nonresident and Part-Year Resident Schedule* (Schedule NR). For definition of residency, see page 6.

Line 9: Exemptions. Use this line to compute your Michigan exemption amount plus your Michigan special exemptions.

Line 9a: Enter the number of exemptions you claimed on your U.S. Form *1040* or *1040A*. These exemptions are for you, your spouse (if filing jointly), and your dependents.

Multiply the number of exemptions by your exemption allowance of \$4,000 and enter that amount in the box.

**Michigan Special Exemptions.** Complete the lines that apply to you, your spouse, and your dependents. If your dependent files a separate return, you and your dependent may not both claim the special exemption.

Line 9b: Deaf, Blind, or Certain Disabilities. You qualify for this exemption if you are deaf, blind, hemiplegic, paraplegic, quadriplegic, or totally and permanently disabled.

- Deaf means the primary way you receive messages is through a sense other than hearing (e.g., lip reading or sign language).
- Blind means your better eye permanently has 20/200 vision or less with corrective lenses, or your peripheral field of vision is 20 degrees or less.
- Totally and permanently disabled means disabled as defined under Social Security Guidelines 42 USC 416. If you are age 66 or older, you may **not** claim an exemption as totally and permanently disabled.

Claim only one exemption per person in this category.

Line 9c: Qualified Disabled Veterans. A taxpayer may claim an exemption of \$400 in addition to the taxpayer's other exemptions if (a) the taxpayer or spouse is a qualified disabled veteran, or (b) a dependent of the taxpayer is a qualified disabled veteran. To be eligible for the additional exemption an individual must be a veteran of the active military, naval, marine, coast guard, or air service who received an honorable or general discharge and has a disability incurred or aggravated in the line of duty as described in 38 USC 101(16). This additional exemption may not be claimed on more than one tax return.

Line 9d: If someone else can claim you as a dependent, check the box, enter 0 on line 9a and enter \$1,500 on line 9d. If your AGI is less than \$1,500 and you had no

Michigan income tax withheld from your wages, you do **not** need to file this form.

Line 10: Adjusted Gross Income. Enter your AGI from your federal return. This is the amount from your U.S. Form *1040,* U.S. Form *1040A,* or U.S. Form *1040EZ.* You must attach copies of federal schedules that apply to you (see Table 3, page 59). For Michigan adjustments to AGI, see Schedule 1, page 37. Instructions for completing Schedule 1 begin on page 11.

Line 17: Tax. Multiply the amount on line 16 by 4.25 percent (0.0425).

Line 18: Income Tax Imposed by Government Units Outside Michigan. Include the amount of income tax paid to:

- A nonreciprocal state (see page 6)
- A local government unit outside Michigan, including tax paid to local units located in reciprocal states
- The District of Columbia
- A Canadian province.

Include only income tax paid to another government unit(s) on income earned while you were a Michigan resident and taxed by Michigan. For assistance with calculating this credit, go to **www.michigan.gov/incometax**.

Attach a copy of the return filed with the other government unit(s) to your MI-1040. If you do not attach the return filed with the other government unit(s) when claiming this credit, processing of your return may be delayed or your credit may be denied.

Do **not** include taxes paid on income you subtracted on lines 10 through 26 of Schedule 1 (e.g., rental or business income from another state, part-year resident wages). If you claim credit for Canadian provincial tax, you must file a *Michigan Resident Credit for Tax Imposed by a Canadian Province* (Form 777). Attach copies of your *Canadian Federal Individual Tax Return* (Form T-1), *Canadian Statement of Remuneration Paid* (Form T-4), U.S. Form *1116*, and U.S. Form *1040*. Your credit is limited to the portion of your Canadian provincial tax not used as a credit on your U.S. Form *1040*.

Line 18a: Enter the total income tax paid to other government units. If you paid tax to more than one unit, attach a schedule showing the tax paid to each government unit. Also attach a copy of the return(s).

**Line 18b:** Credit amount. If more than one government unit is involved, compute the credit amount for each government unit separately. Then add the individual credit amounts and enter the total on line 18b. Compute your allowable credit as follows:

**Step 1:** Divide your non-Michigan income subject to tax by both states by your total income subject to Michigan tax (MI-1040, line 14); then

**Step 2:** Multiply the amount of tax shown on MI-1040, line 17, by the resulting percentage.

Your credit cannot exceed the smaller of: (1) the amount of tax imposed by another government; or (2) the amount of Michigan tax due on salaries, wages, and other personal compensation earned in another state.

### Example: Computing Michigan resident's credit for tax imposed by another state.

Hunter is a Michigan resident and has \$40,000 of Michigan wages, \$10,000 of wages earned in another state, and \$3,000 in interest and dividends. Hunter's federal AGI is \$53,000. He has no Michigan adjustments (additions or subtractions) to AGI. After subtracting his \$4,000 exemption from \$53,000 income subject to tax, Hunter's taxable income is \$49,000 (MI-1040, line 16). This results in a tax of \$2,083 (\$49,000 x 0.0425) that is reported on MI-1040, line 17. The other state imposed \$700 tax on the \$10,000 Hunter earned in that state. To compute the credit, determine the following:

**Step 1:** Calculate the percentage of non-Michigan income to total income subject to tax (\$10,000/\$53,000) = 19%

Step 2: Multiply Michigan tax of 2,083 by 19% = 396

**Step 3:** On MI-1040, line 18a, enter \$700, the tax imposed by the other state. On MI-1040, line 18b, enter \$396 (the credit is the lesser of \$700 or \$396). **Line 19: Michigan Historic Preservation Tax Credit.** Taxpayers eligible for this credit will have received a certificate from the State Historic Preservation Office indicating their eligibility. To claim this credit you must submit **all** of the supporting documentation. For a list of required forms see the instructions on the back of Form 3581.

Line 19a: Enter the amount from your 2016 Form 3581, line 9.

Line 19b: Enter the amount from your 2016 Form 3581, line 14.

Line 19: Small Business Investment Tax (Venture Investment) Credit. The Small Business Investment Tax (Venture Investment) Credit provides Qualified Investors a 25 percent tax credit over a two year period on Qualified Investments in Qualified Businesses. To qualify, investments had to be made after December 31, 2010 and before January 1, 2012. Taxpayers eligible for this credit received a certificate from the Michigan Strategic Fund Board, Small Business Investment Tax Credit Program. The certificate must be attached to the taxpayer's return.

Line 19a: Enter the contribution amount or investment amount from the required certificate.

Line 19b: Enter the income tax credit amount from the required certificate.

Line 20: Income Tax. Carry this amount to line 21.

Line 22: Voluntary Contributions. Contributions can be made on the *Voluntary Contribution Schedule* (Form 4642). Attach Form 4642 to ensure your contributions are applied to the fund(s) of your choice. Contributions will increase your tax due or reduce your refund.

Line 23: Use Tax. Enter use tax due from Worksheet 1, line 3, on page 8.

Line 25: Property tax credit information begins on page 23.

**Line 26:** Farmland preservation credit applies to farmers only. See MI-1040CR-5 instructions for information.

Line 27: Michigan Earned Income Tax Credit (EITC). Taxpayers who are eligible to claim an EITC on their federal return may claim a Michigan EITC equal to 6 percent of the taxpayer's federal credit. Enter your federal EITC amount on line 27a and 6 percent of line 27a on line 27b.

Line 28: Michigan Historic Preservation Tax Credit. Enter the amount from your 2016 Historic Preservation Tax Credit (Form 3581), line 16a or 16b, whichever applies. Attach a completed Form 3581 and U.S. Form 3581, if applicable.

**Line 29:** Enter the total **Michigan** tax withheld including Michigan flow-through withholding (from your Schedule W). If applicable, include any credit for repayments under the "Claim of Right." See "Repayments of Income Reported in a Prior Year" on page 7.

Line 30: Enter the total estimated tax paid with your 2016 MI-1040ES, the amount paid with a Form 4, and the amount of your 2015 credit forward (2015 MI-1040, line 34) to this year's tax. Do not include a prior year's refund amount or Michigan flow-through withholding.

Line 32: You Owe. If line 31 is less than line 24, enter the difference. This is the tax you owe with your return. Payments can now be made electronically. Go to www.michigan.gov/iit for more information. If the balance due is less than \$1, no payment is required, but you must still file your return. See "Pay" address on page 2 of your MI-1040.

If you pay after the due date of the return, penalty and interest for late payment is also due. Penalty accrues monthly at 5 percent of the tax due, and increases by an additional 5 percent per month, or fraction thereof, after the second month, up to a maximum of 25 percent of the tax due (e.g., penalty on a \$500 tax due will be \$125 if the tax is unpaid for six months). See "Penalty and Interest Added for Filing and Paying Late" on page 4. Add penalty and interest to your tax due and enter the total on line 32.

Generally, if you owe more than \$500, you are required to make estimated payments. Taxpayers required to make estimated payments may owe penalty and interest for underpayment, late payment, or for failing to make estimated tax payments. Use the Michigan Underpayment of Estimated Income Tax (Form MI-2210) to compute penalty and interest. If you do not file an MI-2210, Treasury will compute your penalty and interest and send you a bill. If you annualize your income, you must complete and attach an MI-2210. Enter the penalty and interest amounts on the lines provided.

**Line 35: Refund.** This includes any tax you overpaid and any credits you claimed. The state does not refund amounts less than \$1. Mail your return to the "Refund, credit, or zero returns" address on page 2 of your MI-1040.

#### Direct Deposit

Check with your financial institution to (1) make sure it will accept Direct Deposit, (2) obtain the correct Routing Transit Number (RTN) and account number, and (3) if applicable, verify that your financial institution will allow a joint refund to be deposited into an individual account.

Direct Deposit requests associated with a foreign bank account are classified as International ACH Transactions (IAT). If your Direct Deposit is forwarded or transferred to a bank account in a foreign country, it will be returned to Treasury. If this occurs, your refund will be converted to a check (warrant) and mailed to the address on your tax return. Contact your financial institution for questions regarding the status of your account.

**a. RTN.** Enter the nine-digit RTN. The RTN is usually found between the symbols |: and |: on the bottom of your check. The first two digits must be 01 through 12 or 21 through 32.

**b.** Account Number. Enter your financial institution account number up to 17 characters (both numbers and letters). The account number is usually found immediately to the right of the RTN on the bottom of your check. Include hyphens but omit spaces and special symbols. Do **not** include the check number.

c. Type of Account. Check the box for checking or savings.

#### When You Are Finished

**Sign Your Return:** Each spouse must sign a joint return. If the tax preparer is someone other than the taxpayer, he or she must include the name and address of the firm he or she represents and preparer tax identification or federal employer identification number. Check the box to indicate if Treasury may discuss your return with your preparer.

**Signing a child's return:** If a return is prepared for a child who is too young to sign it, a parent or guardian should sign the child's name, then add "by (your name) parent (or guardian) for minor child."

**Attachments:** Attach all your credit claims and required Michigan and federal schedules (see Table 3 on page 59).

If you owe tax: Make your check payable to "State of Michigan." Print the last four digits of your Social Security number and "2016 income tax" on the front of your check. If paying on behalf of another taxpayer, write the filer's name and the last four digits of the filer's Social Security number on the check. Enclose your payment but do not staple it to the return.

The **filing deadline to receive a refund** for tax year 2016 is April 15, 2021.

### Line-by-Line Instructions for Additions and Subtractions (Schedule 1)

Part-year and nonresidents, complete Schedule NR (see page 49) before proceeding.

If you have income or losses attributable to other states, you must attach all relevant federal schedules and supporting statements (see page 59). The type, source and location of the income or losses must be identified. Schedules showing rental of personal property must report where the property

is being used. Attach *Schedule K-1s* which support your attached federal *Schedules B, D, E* and 4797. If you do not attach these schedules and statements, processing of your return may be delayed or your credit/subtraction may be denied. Refer to the "Business, Rental & Royalty Activity Worksheet" available on Treasury's Web site for an example of the information requested.

#### Additions to Income

Line 1: Enter gross interest, dividends, and income from obligations or securities of states and their political subdivisions other than Michigan. Add this income even if it comes to you through a partnership, S corporation, estate, or trust. You may reduce this income by related expenses not allowed as a deduction by Section 265(a)(1) of the Internal Revenue Code (IRC).

Line 2: Enter the deduction taken for self-employment tax on your federal return and for other taxes on or measured by income, such as your share of city income tax paid by partnerships or S corporations, or your share of the taxes paid by an estate or trust.

Line 3: Use Michigan Adjustments of Capital Gains and Losses (MI-1040D) and related Michigan Sales and Other Dispositions of Capital Assets (MI-8949) only if you have capital gains or losses attributable to: (1) an election to use Section 271 treatment for property acquired before October 1, 1967; (2) the sale or exchange of U.S. obligations which cannot be taxed by Michigan; or (3) the sale or exchange of property located in other states.

If you reported gains on U.S. Form 4797 on property acquired before October 1, 1967, or located in other states, adjust the gain on the *Michigan Adjustments of Gains and Losses From Sales of Business Property* (MI-4797).

Enter gains from the Michigan column of MI-1040D, line 12, and MI-4797, line 18b(2). Instructions are with each form.

**Line 4:** Enter losses from a business or property located in another state which you own as a sole proprietor, a partner in a partnership, a shareholder in an S corporation, or as a member of a pass-through entity. If your business is taxed by both Michigan and another state, the loss must be apportioned. You must attach a *Michigan Schedule of Apportionment* (MI-1040H).

**Line 5:** Enter the net loss from the federal column of your MI-1040D, line 13, or MI-4797, line 18b(2) as a positive number.

**Line 6:** Enter gross expenses from the production of oil and gas or extraction of nonferrous metallic minerals subject to Michigan severance tax to the extent deducted from AGI. Subtract the related gross income on line 19.

**Line 7:** Enter the amount of NOL deduction (NOL carryforward) used to reduce AGI.

**Line 8:** Enter the total of the following (attach a schedule if necessary):

- Add, to the extent not included in AGI, the amount of money withdrawn in the tax year from a Michigan Education Savings Program (MESP) account, including the Michigan 529 Advisor Plan (MAP), or a Michigan Achieving a Better Life Experience Program (ABLE) account, if the withdrawal was not a qualified withdrawal as provided in the MESP or ABLE Acts. You may first exclude any amount that represents a return of contributions for which no deduction was claimed in any prior tax year.
- Refund received from a Michigan Education Trust (MET) contract. If you deducted the cost of a MET contract in previous years and received a refund from MET during 2016 because the MET contract was terminated, enter the

smaller of: (1) the refund you received or (2) the amount of the original MET contract price including fees which you deducted in previous years.

• Domestic Production Activities Deduction (DPAD) included in AGI that is attributable to business activity located in another state, and apportioned if applicable. Nonresidents and part-year residents report DPAD only on Schedule NR.

#### **Subtractions From Income**

**NOTE:** Part-year and nonresidents, subtract only income attributable to Michigan (Schedule NR, column B) that is not included on line 13.

**Line 10:** Enter income from U.S. government obligations (e.g., Series EE bonds, Treasury notes), including income from U.S. government obligations received through a partnership, S corporation, or other pass-through entity. This subtraction must be reduced by related expenses used to arrive at AGI.

Investment companies that invest in U.S. obligations are permitted to pass the tax-free exemption to their shareholders. If income from U.S. government obligations exceeds \$5,000, attach a copy of your U.S. *Schedule B* listing the amounts received and the issuing agency. Capital gains from the sale of U.S. government obligations must be adjusted on your MI-1040D.

Line 11: Include military and Michigan National Guard retirement benefits here and on Schedule W, Table 2. Also report any taxable Tier 1 and Tier 2 railroad retirement benefits. Other qualifying public or private retirement benefits must be reported on the *Michigan Pension Schedule* (Form 4884) and Schedule 1, line 25.

**Line 12:** Enter the gains from the federal column of your MI-1040D, line 12, and MI-4797, line 18b(2). See instructions for Schedule 1, line 3.

Line 13: Income Attributable to Another State. Nonresidents and part-year residents, complete Schedule NR. See instructions on page 50. Attach federal schedules.

Business income that is taxed by Michigan and another state must be apportioned. Complete and attach MI-1040H. Income reported on the MI-4797 and carried to the MI-1040D is business income, potentially subject to apportionment.

Capital gains from the sale of real property or tangible personal property located outside of Michigan must be adjusted on the MI-1040D.

Michigan residents cannot subtract salaries and wages or other compensation earned outside Michigan. However, they may be entitled to a tax credit for income tax imposed by government units outside Michigan (see page 9).

#### **Residents may subtract:**

- Net business income earned in other states and included in AGI, and
- Net rents and royalties from real property or tangible personal property located or used in another state.

**Line 14:** Compensation received for active duty in the U.S. Armed Forces included in AGI should be entered here and on Schedule W, Table 1. Enter only the taxable portion of Social Security and Military pay included on your U.S. Form *1040*, or your U.S. Form *1040A*. Do not include your total Social Security benefits.

**NOTE:** Compensation from the U.S. Public Health Service, contracted employee pay and civilian pay are not considered military pay.

**Line 15: Renaissance Zone deduction.** To be eligible you must meet all the following requirements:

- Be a permanent resident of a Renaissance Zone designated prior to January 1, 2012, for at least 183 consecutive days
- Be approved by your local assessor's office
- Not be delinquent for any State or local taxes abated by the Renaissance Zone Act
- File an MI-1040 each year
- Have gross income of \$1 million or less.

If you were a full-year resident of a Renaissance Zone, you may subtract all income earned or received. Unearned income, such as capital gains, may have to be prorated. If you lived in the Zone at least 183 consecutive days during 2016, subtract the portion of income earned while a resident of the Zone. If you are a part-year resident of a Zone, complete and attach a Schedule NR to your MI-1040. (See "Note" on the bottom of the Schedule NR instructions, page 50.)

Certain Renaissance Zones began to phase out in 2007. The tax exemption is reduced in increments of 25 percent during the Zone's final three years of existence. If you are a resident of a Zone that is phasing out (check with your local unit of government), you must reduce your deduction as follows:

- 25 percent for the tax year that is two years before the final year of designation as a Renaissance Zone
- 50 percent for the tax year immediately preceding the final year of the designation as a Renaissance Zone
- 75 percent for the tax year that is the final year of the designation as a Renaissance Zone.

For additional information regarding qualifications for the Renaissance Zone deduction, call the Michigan Economic Development Corporation at 517-373-9808.

Line 16: Subtract Michigan state and city income tax refunds and homestead property tax credit refunds that were included in AGI.

**Note to farmers:** Subtract (to the extent included in AGI) the amount that your state or city income tax refund and homestead property tax credit exceeds the business portion of your homestead property tax credit.

Line 17: Michigan Education Savings Program (MESP). You may deduct, to the extent not deducted in calculating AGI, the total of all contributions less qualified withdrawals and rollovers (compute the contributions, withdrawals and rollovers separately for each account) made during 2016 by the taxpayer in the tax year to accounts established through the MESP, including the Michigan 529 Advisor Plan (MAP), or the Michigan Achieving a Better Life Experience Program (ABLE). The deduction may not exceed \$5,000 for a single return or \$10,000 for a joint return per tax year. There are numerous education savings accounts available from other states and investment companies, but Michigan only allows a tax deduction for contributions to accounts established through MESP and MAP.

Line 18: Michigan Education Trust (MET). You may deduct the following:

- If you purchased a MET contract during 2016, you may deduct the total contract price (including the processing fee).
- If you made a charitable contribution to the MET Charitable Tuition Program during 2016, you may deduct the total contribution amount. You should have received a receipt from MET to confirm the amount. All charitable donations will go toward providing scholarships to former foster care students attending Michigan colleges.
- If you purchased a MET payroll deduction or monthly purchase contract, you may deduct the amount paid on that contract during 2016 (not including fees for late payments or insufficient funds). You will receive an annual statement from MET specifying this amount.
- If you have terminated a MET contract, you may deduct the amount included in AGI as income to the purchaser.

Line 19: Subtract the gross income subject to Michigan severance tax from the Michigan production of oil and gas or extraction of nonferrous metallic minerals to the extent included in AGI. Add back the related expenses on line 6. Attach copies of applicable federal schedules.

Line 20: Tax Agreement Tribes: A "Resident Tribal Member" (Member must be on the list submitted by their Tribe to the State of Michigan) of a federally recognized Indian tribe that has an active tax agreement with the State of Michigan may subtract certain income that is included in his or her AGI identified on line 10 of the MI-1040. Such exempt income may include income derived from wages, interest, and pension income. For a list of agreement tribes, go to www.michigan.gov/taxes and select "Individual Income Tax" and then "Native American." A list of tribes' names will be available; click to access the tax agreement and proceed to Section IV. Non-Tax Agreement Tribes: If your tribe is not listed, your tribe does not have an active tax agreement with Michigan. Non-agreement members, see Revenue Administrative Bulletin 1988-47 for guidelines in determining exempt income that may be subtracted on line 20.

**NOTE:** Michigan income earned while living outside of your Agreement Area (see your tribe's agreement for a description of your Agreement Area) or Indian Country (as defined under 18 U.S.C. 1151 for Non-Agreement Tribes) may not be subtracted from Michigan AGI.

Line 21: Net Operating Loss (NOL) Deduction. You may only deduct the Michigan NOL. Your Michigan NOL carryforward entered here must be reduced by the domestic production activities deduction attributable to Michigan that was used to arrive at your 2015 AGI (see MI-1045 instructions). You must attach Form MI-1045, pages 1 and 2 of your federal return and all supporting schedules and statements.

#### Line 22: Miscellaneous subtractions only include:

- Any portion of a qualified withdrawal from an MESP account, including the MAP, or ABLE account to the extent included in federal AGI. **NOTE:** Any amounts not included in AGI or that are already deducted on the U.S. Form *1040* to arrive at AGI **do not** qualify for this subtraction.
- Benefits from a discriminatory self-insured medical expense reimbursement plan, to the extent these reimbursements are included in AGI.

12

- Losses from the disposal of property reported in the Michigan column of MI-1040D, line 13, or MI-4797, line 18b(2).
- Amount used to determine the credit for elderly or totally and permanently disabled from U.S. Form *1040 Schedule R*, line 19. Attach a copy.
- Holocaust victim payments.

#### You may not subtract:

- Retirement and pension benefits on line 22. See Form 4884
- Itemized deductions from U.S. Schedule A
- Sick pay (except railroad sick pay included in AGI), disability benefits, and wage continuation benefits paid to you by your employer or by an insurance company under contract with your employer
- Unemployment benefits included in AGI, except railroad unemployment benefits
- Contributions to national or Michigan political parties or candidates
- Proceeds and prizes won in State of Michigan regulated bingo, raffle, or charity games
- Distributions from a deferred compensation plan received while a resident of Michigan
- Lottery winnings. (Exception: installment payments from prizes won on or before December 30, 1988, may be subtracted.) Include installment gross winnings as reported on your Form W-2G, box 1, and enter on your Schedule W, Table 1.

### Lines 23C and 23F: Benefits From Employment Not Covered by the Federal Social Security Act (SSA).

SSA exempt employment is not covered by the federal SSA, which means the worker did not pay Social Security taxes and is not eligible for Social Security benefits based on that employment. Almost all employment is covered by the federal SSA. The most common instances of retirement and pension benefits from employment that is not covered by Social Security are police and firefighter retirees, some federal retirees covered under the Civil Service Retirement System and hired prior to 1984, and a small number of other state and local government retirees. Federal retirees hired since 1984 and those covered by the Federal Employees' Retirement System are covered under the SSA.

A recipient born between January 1, 1946 and January 1, 1955 who receives, or whose spouse receives, retirement or pension benefits from employment with a governmental agency that was not covered by the federal SSA is entitled to a greater retirement or pension deduction or Michigan Standard Deduction. If you or your spouse are SSA exempt this increases your maximum allowable deduction.

For taxpayers born before 1953, answer the questions below to determine if you should check boxes 23C and/or 23F.

#### Line 23C:

- **1.** Was the older of the filer or spouse born between January 1, 1946 and December 31, 1952?
  - Yes: Continue to question 3.
  - No: Continue to question 2.

**2.** Did the filer receive retirement or pension benefits from a deceased spouse born between January 1, 1946 and December 31, 1952?

Yes: Continue to question 3.

- No: Stop. You are not eligible to check box 23C.
- **3.** Did the filer receive SSA Exempt retirement or pension benefits?
  - Yes: Check box 23C.
  - No: Continue to question 4.
- **4.** Did the filer receive SSA Exempt surviving spouse benefits?

Yes: Check box 23C.

No: Stop. You are not eligible to check box 23C.

#### Line 23F:

- **1.** Was the older of the filer or spouse born between January 1, 1946 and December 31, 1952?
  - Yes: Continue to question 3.
  - No: Continue to question 2.
- **2.** Did the spouse receive retirement or pension benefits from a deceased spouse born between January 1, 1946 and December 31, 1952?

Yes: Continue to question 3.

- No: Stop. You are not eligible to check box 23F.
- **3.** Did the spouse receive SSA Exempt retirement or pension benefits?
  - Yes: Check box 23F.
  - No: Continue to question 4.
- **4.** Did the spouse receive SSA Exempt surviving spouse benefits?
  - Yes: Check box 23F.
  - No: Stop. You are not eligible to check box 23F.

If the older of the filer or spouse was born on or after January 1, 1953 but before January 2, 1955, has reached age 62 and either the filer or spouse receives Social Security exempt retirement benefits, check box 23C (for the filer) and/or box 23F (for the spouse).

Line 24: Michigan Standard Deduction. If the older of you or your spouse (if married filing jointly) was born during the period January 1, 1946 through January 1, 1950, and reached the age of 67 on or before December 31, 2016, you are eligible for a deduction against all income and will no longer deduct retirement and pension benefits. The deduction is \$20,000 for a return filed as single or married filing separately, or \$40,000 for a married filing jointly return. If you checked either box 23C or 23F your standard deduction is increased by \$15,000. If you checked both boxes 23C and 23F your standard deduction is increased by \$30,000.

The standard deduction is reduced by any amounts reported on line 11 and any military pay included on line 14.

In most cases, taxpayers who complete line 24 should not complete lines 25 or 26. However, if a taxpayer is the unremarried surviving spouse of a decedent born prior to 1946 who also died after reaching age 65, check the box below line 26 to claim the Michigan standard deduction on line 24 and a deduction for investment income on line 26 (if applicable). Line 25: Qualifying retirement and pension benefits included in your AGI may be subtracted from income. Retirement and pension benefits are taxed differently depending on the age of the recipient. See "Which Benefits are Taxable" below.

You must attach Form 4884. If you were born during the period January 1, 1946 through January 1, 1950, see line 24.

Line 26: Senior citizens born prior to 1946 (or the unremarried surviving spouse of a decedent born prior to 1946 who also died after reaching age 65) may subtract interest, dividends, and capital gains included in AGI. This

### General Information - Pension Schedule (Form 4884)

#### What are Retirement and Pension Benefits

Under Michigan law, qualifying retirement and pension benefits include most payments that are reported on a 1099-R for federal tax purposes. This includes defined benefit pensions, IRA distributions, and most payments from defined contribution plans. Payments received before the recipient could retire under the provisions of the plan or benefits from 401(k), 457, or 403(b) plans attributable to employee contributions alone are not retirement and pension benefits under Michigan law, are taxable, and are subject to withholding.

### Qualifying benefits include distributions from the following sources:

- Pension plans that define eligibility for retirement and set contribution and benefit amounts in advance
- Qualified retirement plans for the self-employed
- Retirement distributions from a 401(k) or 403(b) plan attributable to employer contributions or attributable to employee contributions that result in additional employer contributions (e.g., matching contributions)
- IRA distributions received after age 59½ or described by Section 72(t)(2)(A)(iv) of the IRC (series of equal periodic payments made for life)
- Benefits from any of the previous plans received due to a disability, or as a surviving spouse if the decedent qualified for the subtraction at the time of death and was born prior to January 1, 1953
- Benefits paid to a senior citizen (age 65 or older) from a retirement annuity policy that are paid for life (as opposed to a specified number of years)
- Foreign retirement and pension benefits that meet Michigan's qualifications may also be eligible.

# Qualifying <u>public</u> benefits include distributions from the following sources:

- The State of Michigan
- Michigan local governmental units (e.g., Michigan counties, cities, and school districts)
- Federal civil service.

Retirement and pension benefits that are transferred from one plan to another (rolled over) continue to be treated as if they remained in the original plan. subtraction is limited to a maximum of \$11,115 on a single return or \$22,229 on a joint return and is reduced by any deduction for:

- Military (including Michigan National Guard) retirement benefits from line 11
- Railroad retirement benefits from line 11
- Public and private retirement and pension benefits from line 25
- Amount used for the federal credit for the elderly and totally and permanently disabled from line 22.

For further assistance, go to www.michigan.gov/incometax.

# For public and private retirement or pension benefits, you may <u>not</u> subtract:

- Amounts received from a deferred compensation plan that lets the employee set the amount to be put aside and does not set retirement age or requirements for years of service. These plans include, but are not limited to, plans under Sections 401(k), 457, and 403(b) of the IRC
- Amounts received before the recipient could retire under the plan provisions, including amounts paid on separation, withdrawal, or discontinuance of the plan
- Amounts received as early retirement incentives, unless the incentives were paid from a pension trust.

#### Which Benefits are Taxable

Retirement and pension benefits are taxed differently depending on the age of the recipient. Married couples filing a joint return should complete Form 4884 based on the year of birth of the older spouse. Military and Michigan National Guard pensions, railroad retirement benefits and Social Security benefits are exempt from tax and should be reported on the Schedule 1, line 11 or line 14.

#### Who May Claim a Pension Subtraction

• Recipients born before 1946 may subtract all qualifying retirement and pension benefits received from public sources, and may subtract qualifying private retirement and pension benefits up to \$49,861 if single or married filing separate, or \$99,723 if married filing a joint return. If your public retirement benefits are greater than the maximum amount you are not entitled to claim an additional subtraction for private pensions.

**NOTE:** In addition to the public retirement benefits listed above, the private pension limits are also reduced by the following from Schedule 1, line 11:

- Military retirement from the U.S. Armed Forces
- Retirement from the Michigan National Guard
- Railroad retirement.
- Recipients born during the period January 1, 1946 through January 1, 1950, do not complete Form 4884. See Schedule 1, line 24.
- Recipients born after January 1, 1950 through December 31, 1952 will be able to deduct up to \$20,000 in qualifying retirement and pension benefits if single or married filing separate, or up to \$40,000 if married filing

a joint return. Generally, all retirement or pension benefits (public and private) are treated the same unless the recipient also has significant benefits from service in the U.S. Armed Forces or Michigan National Guard, or receives taxable railroad retirement benefits. Recipients who deduct military retirement benefits due to service in the U.S. Armed Forces or Michigan National Guard, or taxable railroad retirement benefits on Schedule 1, line 11 may have lower deduction limits if these deductions total more than \$29,861 on a single return or \$59,723 on a joint return. See the instructions for line 16 or 27 of Form 4884, whichever applies, for more information.

- Recipients born on or after January 1, 1953 but before • January 2, 1955 who have reached age 62 and receive retirement benefits from employment exempt from Social Security may deduct up to \$15,000 in qualifying retirement and pension benefits. If both spouses on a joint return receive Social Security exempt retirement benefits, the maximum deduction increases to \$30,000. See Form 4884, line 28 instructions for more information.
- All other recipients born after 1952, all retirement and pension benefits are taxable and you are not entitled to a pension subtraction.

For help calculating the retirement and pension subtraction, see "Which Section of Form 4884 Should I Complete?" on page 16.

#### **Retirement Benefits from a Deceased Spouse**

Calculate the amount of deductible retirement benefits received as a survivor of a deceased spouse based on the birth year of the

For help calculating the retirement and pension subtraction, visit www.michigan.gov/incometax.

NOTE: For purposes of this form, single limits apply to taxpayers who are married filing separately.

Lines not listed are explained on the form.

Lines 1, 2, and 3: Enter your name(s) and Social Security number(s). If you are married filing separate returns, enter both Social Security numbers, but do not enter your spouse's name.

deceased spouse and the filing status of the surviving spouse. Retirement benefits received as a survivor generally have a distribution code of 4 on the federal Form 1099-R. The 1099-R reports retirement benefits to the Internal Revenue Service and it is sent by the pension administrator paying the benefits.

Example 1: A married filer who receives retirement benefits as the surviving spouse of a decedent born in 1942 (Tier 1) would be able to subtract all public retirement benefits received from the deceased spouse and private retirement benefits received up to \$99,723, reduced by any public benefits received from the deceased spouse.

Generally, any retirement benefits deducted as a survivor reduce the amount of other retirement benefits that may be deducted.

Example 2: A single filer who receives retirement benefits as the surviving spouse of a decedent born in 1952 (Tier 2) would be able to subtract up to \$20,000 in qualified retirement benefits received from the deceased spouse.

**Example 3:** If the filer in Example 2 was born in 1952 (Tier 2), any retirement benefits received from the deceased spouse that are deductible will reduce the filer's maximum deduction for retirement benefits of \$20,000.

NOTE: Filers born after 1952 (Tier 3) receiving survivor benefits from a deceased spouse born in Tier 1 complete Section B of Form 4884. Filers born after 1952 (Tier 3) receiving survivor benefits from a deceased spouse born in Tier 2 complete Section C of Form 4884.

### Line-by-Line Instructions for *Pension Schedule* (Form 4884)

Lines 4 and 5: Enter your year(s) of birth. If you are married and filing separately, do not enter your spouse's year of birth. Line 6: Enter deceased spouse name, Social Security number and year of birth. If deceased spouse was born after December 31, 1952, STOP; you may not deduct retirement benefits from the deceased spouse. If you are filing your final joint tax return because your spouse died during the tax year, do not complete line 6 or check box 7B.

Filing Status	Birth Year	Retirement Benefits Tier	Retirement Benefits Deduction Limits
Single/Separate	Before 1946	Tier 1	All public plus private benefits up to \$49,861 combined
Single/Separate	**1946 through 1952	Tier 2	\$20,000
Single/Separate	After 1952	Tier 3	***No deduction
*Joint	Before 1946	Tier 1	All public plus private benefits up to \$99,723 combined
*Joint	**1946 through 1952	Tier 2	\$40,000
*Joint	After 1952	Tier 3	***No deduction

\* On a joint return, determine the eligibility for deducting retirement benefits using the age of the older spouse.

\*\* Taxpayers born during the period January 1, 1946 through January 1, 1950 should not deduct retirement benefits; you are eligible for the Michigan Standard Deduction. See Schedule 1, line 24 instructions.

\*\*\*Taxpayers in Tier 3 who have reached age 62 and receive pension benefits from employment with governmental agencies not covered by the Social Security Act, may be eligible for a retirement and pension deduction. See Form 4884, line 28 instructions.

**NOTE:** When completing Form 4884, surviving spouse means the deceased spouse died prior to the current tax year (e.g. when filing a 2016 return the spouse died in 2007). Deceased spouse benefits do not include benefits from a spouse who died in 2016.

**Line 7:** If you have more than ten qualifying entries, continue those entries on the *2016 Michigan Pension Continuation Schedule* (Form 4973). Only include benefits from taxpayer(s) born after 1952 if you qualify to complete Section D of Form 4884 or if you are filing a joint return when the older spouse was born before 1953.

**Line 7B:** For each qualifying retirement and pension benefit attributable to a deceased spouse put an "X" in column 7B. See instructions for line 6 for more information on deceased spouse benefits.

**Line 7C:** If an individual has multiple retirement and pension benefits from the same Payer FEIN and distribution code, combine those amounts on the same line.

**Line 7D:** List the distribution code from box 7 of the federal Form 1099-R.

Line 7F: Include the taxable amount of retirement or pension reported in federal AGI. If you are a part-year resident only use the portion from the Michigan Schedule NR, line 10 column B. Line 8: If you or your spouse reported any retirement and pension benefits from service in the U.S. Armed Forces, the Michigan National Guard or any taxable railroad retirement benefits reported on Schedule 1, line 11, these amounts should be subtracted from the allowable private pension deduction limits. For purposes of this line, single limits apply to taxpayers who are married filing separately.

Amounts deducted on Schedule 1, line 11, are not deducted again on Form 4884, and are only used to reduce the allowable deduction for private retirement and pension benefits. For example, if a joint filer born in 1945 received \$30,000 in retirement benefits from service in the U.S. Armed Forces the allowable private deduction limit reported on line 8 would be \$99,723 - \$30,000 = \$69,723.

**Line 12:** If you checked either SSA Exempt box 23C or 23F from Schedule 1, your maximum is increased by \$15,000. If you checked both boxes 23C and 23F your maximum is increased by \$30,000.

**Line 15:** Carry this amount to Schedule 1, line 25. Do not complete Section B, Section C or Section D.

Line 16: If you or your spouse received and reported any retirement and pension benefits from service in the U.S. Armed Forces or Michigan National Guard, or any taxable railroad retirement benefits reported on Schedule 1, line 11, these amounts should be subtracted from the allowable private pension deduction limit here.

Amounts deducted on Schedule 1, line 11, are not deducted again on Form 4884 and are only used to reduce the allowable deduction for private retirement and pension benefits.

**Line 22:** Do not include benefits received from a deceased spouse (who died prior to 2016).

**Line 23:** If you checked either SSA Exempt box 23C or 23F from Schedule 1, your maximum is increased by \$15,000. If you checked both boxes 23C and 23F your maximum is increased by \$30,000.

**Line 26:** Carry this amount to Schedule 1, line 25. Do not complete Section A, Section C or Section D.

**Line 27:** If you checked either SSA Exempt box 23C or 23F from Schedule 1, your maximum is increased by \$15,000. If you checked both boxes 23C and 23F your maximum is increased by \$30,000.

Taxpayers who were born after January 1, 1950, who are receiving benefits from a deceased spouse who was born during the period January 1, 1946 through January 1, 1949 should also use Section C to calculate the deduction for retirement and pension benefits. Benefits received due to individuals born after 1952 are not deductible. If you deducted military retirement benefits, or taxable railroad retirement benefits on Schedule 1, line 11, your deduction for retirement or pension benefits received from a private source may be reduced.

To determine your allowable subtraction, use Worksheet 2 below if you have taxable railroad retirement benefits or qualifying retirement and pension benefits from service in

#### Which Section of Form 4884 Should I Complete?

Using the information from line 7, complete Section A, Section B, Section C or Section D. To determine which section of the form to complete, answer the following questions.

**1.** Were retirement or pension benefits received by a filer or spouse (if married filing jointly) born prior to January 1, 1953, or were surviving spouse benefits received for a deceased spouse who was born prior to January 1, 1953 and died prior to January 1, 2016?

Yes: Continue to question 2.

- No: If you or your spouse (if married filing jointly) have reached age 62 and receive Social Security exempt retirement benefits, complete Section D of Form 4884, otherwise you are not eligible for a retirement or pension benefits subtraction. Do not file Form 4884.
- **2.** Was the older of filer or spouse (if married filing jointly) born during the period January 1, 1946 through January 1, 1950?

Yes: Do not file Form 4884. Use Schedule 1, line 24 (see instructions, page 13).

No: Continue to question 3.

**3.** Was older of filer or spouse (if married filing jointly) born prior to January 1, 1946?

Yes: Complete Section A of Form 4884. No: Continue to question 4.

**4.** Is filer or spouse (if married filing jointly) receiving benefits from a deceased spouse who was born prior to January 1, 1946 and died prior to January 1, 2016?

Yes: Complete Section B of Form 4884. No: Complete Section C of Form 4884. the U.S. Armed Forces or Michigan National Guard and you are completing Section C of Form 4884.

Carry this amount to Schedule 1, line 25. Do not complete Section A, Section B, or Section D.

Line 28: If you checked box 23C and/or 23F on Schedule 1 and the older of you or your spouse was born on or after January 1, 1953 but before January 2, 1955, enter all qualifying retirement and pension benefits you received, up to \$15,000. If you are receiving benefits as a surviving spouse, your deceased spouse's birth date should not be considered unless you are filing a joint return for the year of your spouse's death. If both spouses on a joint return have retirement benefits from employment exempt from the Social Security Act, the maximum deduction is \$30,000. Recipients who deduct taxable railroad retirement benefits or military retirement benefits due to service in the U.S. Armed Forces or Michigan National Guard on Schedule 1, line 11 may have lower deduction limits on this line if the Schedule 1, line 11 totals more than \$34,861. For additional information and to determine your allowable subtraction, refer to the "Worksheet for Filers with Taxable Railroad Retirement Benefits or Qualifying Retirement and Pension Benefits from Service in the U.S. Armed Forces or Michigan National Guard and Completing Section D of Form 4884" available on Treasury's Web site.

Carry this amount to Schedule 1, line 25. Do not complete Section A, Section B, or Section C.

Worksheet 2 for Filers with Taxable Railroad Retirement Benefits or Qualifying Retirement and Pension Benefits from Service in the U.S. Armed Forces or Michigan National Guard and Completing Section C of Form 4884

1. Enter military retirement benefits due to service in the U.S. Armed Forces or Michigan National			
Guard and taxable railroad retirement benefits reported on Schedule 1, line 11.	1.	0	00
2. Enter public retirement and pension benefits reported on Form 4884, line 7	2.	0	00
3. Add lines 1 and 2	3.	0	00
4. Enter private retirement and pension benefits reported on Form 4884, line 7	4.	0	00
5. Enter \$49,861 if single or \$99,723 if filing jointly.	5.	0	00
6. Subtract line 3 from line 5. If less than zero, enter \$0	6.	0	00
7. Enter the smaller of line 4 or line 6	7.	0	00
8. Add line 2 and line 7	8.	0	00
<ol> <li>Enter \$20,000 if single or \$40,000 if filing jointly. Higher limits apply if you checked Schedule 1, box 23C or 23F (see line 11 below).</li> </ol>	9.	0	00
10. Enter the smaller of line 8 or line 9 here and on Form 4884, line 27	10.	0	00
Calculation for filers with benefits from employment exempt from the Social Security Act			
11. Enter \$20,000 if single or \$40,000 if filing jointly.	11.	0	00
12. If you checked box 23C or 23F on Schedule 1, enter \$15,000 for each box checked	12.	0	00
13. Add line 11 and line 12. This is your maximum deduction for line 9 of this Worksheet	13.	O	00

#### Form 4884 Various Scenarios

# Scenario 1: Single filer born after January 1, 1950 through December 31, 1952 (Tier 2) with retirement/pension benefits.

Henry is filing as single. He was born in 1952 and is receiving a private pension of \$25,000 with a distribution code of 7. Step 1: After completing lines 1 and 2, Henry enters 1952 on line 4.

Step 2:	He completes row 1 of line 7 by entering an X in Private for 7A, the payer FEIN in 7C, the distribution code 7 in 7D, the name of the payer in 7E, and \$25,000 in 7F.	Line 7F, Row 1	\$25,000
Step 3:	Henry refers to the questionnaire on page 16 to decide which Section of Form 4884 is to be completed.		
	• Henry answers yes to question 1 as he was born prior to January 1, 1953.		
	• He answers no to question 2 because he was not born during the period January 1, 1946 through January 1, 1950.		
	• He answers no to question 3 because he was not born prior to January 1, 1946.		
	• He answers no to question 4 because he is not receiving benefits from a deceased spouse. Based on his answers he completes Section C of Form 4884.		
Step 4:	Since he is single and his total pension benefits are over the maximum allowed, Henry enters the maximum of \$20,000 on line 27 and on the	Line 27	\$20,000
	Schedule 1, line 25	Schedule 1, Line 25	\$20,000

# Scenario 2: Joint filer with the older spouse born prior to January 1, 1946 (Tier 1) with private and public retirement/pension benefits.

Jerry and Beverly are filing a joint return. Jerry was born in 1943 and is receiving a public pension of \$40,000 with a distribution code of 7. Beverly was born in 1946 and is receiving a private pension of \$60,000 with a distribution code of 7.

Step 1:	After completing lines 1 through 3, Jerry and Beverly enter 1943 on line 4 and 1946 on line 5.		
Step 2:	They complete row 1 of line 7 by entering an X in Public for 7A, the payer FEIN in 7C, the distribution code 7 in 7D, the name of the payer in 7E and \$40,000 in 7F.	Line 7F, Row 1	\$40,000
	They complete row 2 of line 7 by entering an X in Private for 7A, the payer FEIN in 7C, the distribution code 7 in 7D, the name of the payer in 7E and \$60,000 in 7F	Line 7F, Row 2	\$60,000
Step 3:	Jerry and Beverly refer to the questionnaire on page 16 to decide which Section of Form 4884 is to be completed. They answer yes to question 1, no to question 2, yes to question 3 and complete Section A of Form 4884.		
Step 4:	They enter \$99,723 on line 8 as they are married filing jointly	Line 8	\$99,723
Step 5:	They enter \$40,000 on line 9, the total of their public pension benefits.	Line 9	\$40,000
Step 6:	They subtract line 9 from line 8 and enter \$59,723 on line 10	Line 10	\$59,723
Step 7:	They enter \$60,000 on line 11, the total of their private pension benefits.	Line 11	\$60,000
Step 8:	They leave line 12 blank as it does not apply to them	Line 12	leave blank
Step 9:	They enter \$60,000 on line 13, the total of lines 11 and 12	Line 13	\$60,000
Step 10:	They enter \$59,723, the smaller of lines 10 or 13	Line 14	\$59,723
Step 11:	They add lines 9 and 14, enter \$99,723 on line 15 and carry this amount to Schedule 1, line 25.	Line 15 Schedule 1, Line 25	\$99,723 \$99,723

# Scenario 3: Married filing separately with filer born after January 1, 1950 through December 31, 1952 (Tier 2) and separated spouse born prior to January 1, 1946 (Tier 1).

James and Phyllis are married filing separately. James was born in 1951 and is receiving a public pension of \$50,000. Phyllis was born in 1941 and is receiving a public pension of \$45,000.

mis was ou	in in 1941 and is receiving a public pension of \$45,000.		
Step 1:	As James is married filing separately, he completes lines 1 and 2, leaves the spouse's name line blank, and includes the spouse's Social Security number on line 3.		
Step 2:	James enters 1951 on line 4 and skips line 5.		
Step 3:	He completes row 1 of line 7 by entering an X in Public for 7A, the payer FEIN in 7C, the distribution code in 7D, the name of the payer in 7E, and \$50,000 in 7F.	Line 7F, Row 1	\$50,000
Step 4:	James refers to the questionnaire on page 16 to decide which Section of Form 4884 is to be completed. He answers yes to question 1, no to question 2, no to question 3 because the separated spouse's year of birth is not relevant, no to question 4 and completes Section C of Form 4884.		
Step 5:	Since he is married filing separately and his total pension benefits are over the maximum allowed, James enters the maximum of \$20,000 on line 27 and on the Schedule 1, line 25.	Line 27 Schedule 1, Line 25	\$20,000 \$20,000

#### Scenario 4: Single filer born after January 1, 1950 through December 31, 1952 (Tier 2) with SSA exempt benefits.

Monique is filing as single. She was born in 1952 and is receiving a pension of \$25,000 as a retired firefighter.

Step 1: After completing lines 1 and 2, Monique enters 1952 on line 4.

Step 2:	She completes row 1 of line 7 by entering an X in Public for 7A, the payer FEIN in 7C, the distribution code in 7D, the name of the payer in 7E, and the \$25,000 in 7F.	Line 7F, Row 1	\$25,000
Step 3:	She refers to the questionnaire on page 16 to decide which Section of Form 4884 is to be completed. She answers yes to question 1, no to question 2, no to question 3, no to question 4 and completes Section C of Form 4884.		
Step 4:	Since she is single and receiving benefits from employment	Line 27	\$25,000
-	that was SSA exempt her maximum allowable pension	Schedule 1, Line 23	
	deduction is increased from \$20,000 to \$35,000. She would enter \$25,000, the lesser of her total retirement and pension	23A	1952
	benefits or the maximum allowable pension deduction, on	23B	64
	line 27 and on the Schedule 1, line 25.	23C.	Х
	<b>NOTE:</b> It is important for taxpayers with benefits that were $SSA$ examples the benefit has been as $SA$ examples the benefit has been as $SA$ and $SA$ are the benefit has been as $SA$ and $SA$ are the benefit has been as $SA$ and $SA$ are the benefit has been as $SA$ and $SA$ are the benefit has been as $SA$ and $SA$ are the benefit has been as $SA$ and $SA$ are the benefit has been as $SA$ and $SA$ are the benefit has been as $SA$ and $SA$ are the benefit has been as $SA$ and $SA$ are the benefit has been as $SA$ and $SA$ are the benefit has been as $SA$ and $SA$ are the benefit has been as $SA$ and $SA$ are the benefit has been as $SA$ and $SA$ are the benefit has been as $SA$ and $SA$ are the benefit has been as $SA$ and $SA$ are the benefit has been as $SA$ and $SA$ are the benefit has a set of the benefit has a set of the benefit has been as $SA$ and $SA$ are the benefit has a set of thas a set of thas a set of thas a set of the	Schedule 1, Line 25	\$25,000

line 27 and on the Schedule 1, line 25. NOTE: It is important for taxpayers with be SSA exempt to check the box(es) on line 23 of the Schedule 1.

#### Scenario 5: Single filer born on or after January 1, 1953 but before January 2, 1955 (Tier 3) with SSA exempt benefits.

Leigh is filing as single, was born in 1953, and is receiving SSA exempt pension of \$8,000 and a private pension of \$10,000.

Step 1:	After completing lines 1 and 2, Leigh enters 1953 on line 4.		
Step 2:	Leigh completes row 1 of line 7 by entering an X in Public		
	for 7A, the payer FEIN in 7C, the distribution code in 7D, the name of the payer in 7E and \$8,000 in 7F.	Line 7F, Row 1	\$8,000
	Leigh completes row 2 of line 7 by entering an X in Private for 7A, the payer FEIN in 7C, the distribution code in 7D, the		
	name of the payer in 7E and \$10,000 in 7F.	Line 7F, Row 2.	\$10,000
Step 3:	Leigh refers to the questionnaire on page 16 to decide which section of Form 4884 is to be completed. She answers no to question 1, but because she has reached age 62 and receives SSA exempt retirement benefits, she completes Form 4884, Section D.		
Step 4:	Since Leigh is single, she enters \$15,000, which is the lesser	Line 28	\$15,000

of her total retirement and pension benefits (\$18,000) or the maximum allowable pension deduction (\$15,000) on line 28 and on the Schedule 1, line 25.

> NOTE: It is important for taxpayers with benefits that were SSA exempt to check the box(es) on line 23 of the Schedule 1.

Line 7F, Row 2	\$10,000
Line 28	\$15,000
Schedule 1, Line 23	
23A	1953
23B	63
23C.	Х
Schedule 1, Line 25	\$15,000

#### Scenario 6: Filer and spouse both born after December 31, 1952 (Tier 3).

Scott and Lisa are filing a joint return. Scott, born in 1954, is receiving private pension benefits of \$30,000. Lisa, born in 1957, is receiving an IRA distribution (private pension) of \$20,000.

Step 1:	As both Scott and Lisa were born after December 31, 1952	
	and did not check box 23C or 23F on Schedule 1, they are	
	not entitled to a pension subtraction. Do not complete Form	
	4884	Do not file Form 4884.

# Scenario 7: Joint filers, with the older spouse born prior to January 1, 1946 (Tier 1) who died during the tax year with private pension benefits.

Bob and Mary are filing a joint return. Bob, born in 1944, has a private pension of \$30,000. Bob died on October 15, 2016. Bob received a 1099-R for \$25,000 with a distribution code of 7 and Mary received a 1099-R for \$5,000 with a distribution code of 4 for the remainder of Bob's pension. Mary, born in 1952, is receiving a public pension of \$70,000 with a distribution code of 7.

Step 1:	After completing lines 1 through 3, Mary enters 1944 on line 4 and 1952 on line 5. Mary does not complete line 6 or check 7B because Bob died during the current tax year.		
Step 2:	Mary completes row 1 of line 7 by entering an X in Private for 7A, the payer FEIN in 7C, the distribution code 7 in 7D, the name of payer in 7E, and \$25,000 in 7F.	Line 7F, Row 1	\$25,000
	She completes row 2 of line 7 by entering an X in Private for 7A, the payer FEIN in 7C, the distribution code 4 in 7D, the name of payer in 7E, and \$5,000 in 7F	Line 7F, Row 2	\$5,000
	She completes row 3 of line 7 by entering an X in Public for 7A, the payer FEIN in 7C, the distribution code 7 in 7D, the name of payer in 7E, and \$70,000 in 7F	Line 7F, Row 3	\$70,000
Step 3:	Mary refers to the questionnaire on page 16 to decide which Section of Form 4884 is to be completed. She answers yes to question 1, no to question 2, yes to question 3 and completes Section A of Form 4884.		
Step 4:	She enters \$99,723 on line 8 as she is filing jointly	Line 8	\$99,723
Step 5:	She enters \$70,000, her public pension, on line 9	Line 9	\$70,000
Step 6:	She subtracts line 9 from line 8 and enters \$29,723 on line 10	Line 10	\$29,723
Step 7:	She enters \$30,000, the total private pension benefits, on line 11.	Line 11	\$30,000
Step 8:	Mary leaves line 12 blank as Bob is not considered a deceased spouse for purposes of this return; they are filing jointly	Line 12	leave blank
Step 9:	Mary enters \$30,000 on line 13, the total of lines 11 and 12	Line 13	\$30,000
Step 10:	She enters \$29,723, the smaller of lines 10 or 13.	Line 14	\$29,723
Step 11:	She adds lines 9 and 14, enters \$99,723 on line 15 and carries this amount to Schedule 1, line 25.	Line 15 Schedule 1, Line 25	,

# Scenario 8: Joint filers born after 1952 (Tier 3) with retirement/pension benefits and receiving surviving benefits from a deceased spouse born in 1949 (Tier 2).

Mark and Nancy are filing a joint return. Mark, born in 1953, is receiving a private pension of \$25,000. Nancy was born in 1953. Nancy's deceased spouse, Eduardo, was born in 1949 and died in 2008. Nancy is receiving \$35,000 in surviving spouse pension benefits from Eduardo's private pension.

- Step 1: After completing lines 1 through 3, Mark and Nancy enter 1953 on line 4 and 1953 on line 5. Nancy is receiving pension benefits from a deceased spouse so she then completes line 6. She enters Eduardo's full name on line 6a, his Social Security number on line 6b, and 1949 on line 6c.
- Step 2: As Mark and Nancy were both born in Tier 3 Mark's pension is not deductible and should not be listed on line 7 of Form 4884.

They complete row 1 of line 7 by entering an X in Private for 7A, an X in 7B, the payer FEIN in 7C, the distribution code in 7D, the name of payer in 7E, and \$35,000 in 7F.

- Step 3: They refer to the questionnaire on page 16 to decide which Section of Form 4884 is to be completed. They answer yes to question 1, no to question 2, no to question 3, no to question 4 and complete Section C of Form 4884.
- Step 4: They are married filing jointly and enter the total of their benefits from line 7 of \$35,000, since it is less than the maximum of \$40,000, on line 27 and on the Michigan Schedule 1, line 25.

Line 7F, Row 1. ..... \$35,000

Line 27	\$35,000
Schedule 1, Line 25	\$35,000

# Scenario 9: Joint filers born after 1952 (Tier 3) with retirement/pension benefits and receiving surviving benefits from a deceased spouse born in 1944 (Tier 1).

Howard and Georgia are filing a joint return. Howard, born in 1953, is receiving a private pension of \$40,000. Georgia was born in 1955. Howard's deceased spouse, Edith, was born in 1944 and died in 2006. Howard is receiving \$30,000 in surviving spouse pension benefits from Edith's private pension.

Step 1:	After completing lines 1 through 3, Howard and Georgia enter 1953 on line 4 and 1955 on line 5. Howard is receiving pension benefits from a deceased spouse so he then completes line 6. He enters Edith's full name on line 6a, her Social Security number on line 6b, and 1944 on line 6c.		
Step 2:	As Howard and Georgia were both born in Tier 3 their pension benefits are not deductible and should not be listed on line 7 of Form 4884.		
	They complete row 1 of line 7 by entering an X in Private for 7A, an X in 7B, the payer FEIN in 7C, the distribution code in 7D, the name of payer in 7E, and \$30,000 in 7F	Line 7F, Row 1	\$30,000
Step 3:	They refer to the questionnaire on page 16 to decide which Section of Form 4884 is to be completed. They answer yes to question 1, no to question 2, no to question 3, yes to question 4 and complete Section B of Form 4884.		
Step 4:	They enter \$99,723 on line 16 as they are filing jointly	Line 16	\$99,723
Step 5:	They leave line 17 blank because they are not receiving public benefits from Edith	Line 17	leave blank
Step 6:	They subtract line 17 from line 16 and enter \$99,723 on line 18.	Line 18	\$99,723
Step 7:	They enter \$30,000, private benefits received from Howard's deceased spouse, Edith, on line 19	Line 19	\$30,000
Step 8:	They enter the smaller of lines 18 or 19, \$30,000, on line 20.	Line 20	\$30,000
Step 9:	Howard and Georgia add lines 17 and 20 and enter \$30,000 on line 21.	Line 21	\$30,000
Step 10:	Since Howard and Georgia are born in Tier 3 and do not have deductible benefits they would leave line 22 blank	Line 22	leave blank
Step 11:	They enter \$40,000 on line 23 as they are filing jointly	Line 23	\$40,000
Step 12:	Since line 21 is less than line 23 they enter \$10,000 on line 24.	Line 24	\$10,000
Step 13:	They enter the smaller of lines 22 or 24, zero, on line 25	Line 25	\$0
Step 14:	They add lines 21 and 25 and enter \$30,000 on line 26 and Schedule 1, line 25.	Line 26 Schedule 1, Line 25	\$30,000 \$30,000

# Scenario 10: Single filer born after January 1, 1950 through December 31, 1952 (Tier 2) receiving surviving benefits from a deceased spouse born in 1939 (Tier 1).

Alice, born in 1952, is a surviving spouse filing a single return. Her deceased husband Miguel was born in 1939 and died in 2010. Alice has public pension benefits of \$37,500 and is also receiving surviving spouse benefits from Miguel's public pension of \$69,000.

01 \$07,000	•		
Step 1:	After completing lines 1 and 2, Alice enters 1952 on line 4. Alice is receiving pension benefits from a deceased spouse so she then completes line 6. She enters Miguel's full name on line 6a, his Social Security number on line 6b, and 1939 on line 6c.		
Step 2:	She completes row 1 of line 7 by entering an X in Public for 7A, the payer FEIN in 7C, the distribution code in 7D, the name of payer in 7E, and \$37,500 in 7F.	Line 7F, Row 1	\$37,500
	She completes row 2 of line 7 by entering an X in Public for 7A, entering an X in 7B, the payer FEIN in 7C, the distribution code of 4 in 7D, the name of payer in 7E, and \$69,000 in 7F	Line 7F, Row 2	\$69,000
Step 3:	Alice refers to the questionnaire on page 16 to decide which Section of Form 4884 is to be completed. She answers yes to question 1, no to question 2, no to question 3, yes to question 4 and completes Section B of Form 4884.		
Step 4:	She enters \$49,861 on line 16 because she is filing single	Line 16	\$49,861
Step 5:	She enters \$69,000, public benefits received from her deceased spouse, Miguel, on line 17	Line 17	\$69,000
Step 6:	Since line 17 is more than line 16, she enters zero on line 18	Line 18	\$0
Step 7:	She leaves line 19 blank because she is not receiving private benefits from her deceased spouse.	Line 19	leave blank
Step 8:	She enters the smaller of lines 18 or 19, she enters zero on line $20$ .	Line 20	\$0
Step 9:	Alice adds lines 17 and 20 and enters \$69,000 on line 21	Line 21	\$69,000
Step 10:	She enters \$37,500 on line 22, the total of her benefits	Line 22	\$37,500
Step 11:	Alice enters \$20,000 on line 23 as she is filing single	Line 23	\$20,000
Step 12:	Since line 21 is more than line 23 she enters zero on line 24	Line 24	\$0
Step 13:	She enters the smaller of lines 22 or 24, zero, on line 25	Line 25	\$0
Step 14:	Alice adds lines 21 and 25 and enters \$69,000 on line 26 and Schedule 1, line 25	Line 26 Schedule 1, Line 25	\$69,000 \$69,000

#### Scenario 11: Filer and spouse both born in Tier 2 with the older spouse born in 1948.

William and Betty are Michigan residents and are filing a joint return. William, born in 1951, is receiving public pension benefits of \$10,000 and wages from a part-time job. Betty, born in 1948, is receiving private pension benefits of \$20,000.

Step 1:	As the older of William and Betty was born in 1948 (age 68 in	
	2016), they do not complete Form 4884 and instead complete	
	Schedule 1, lines 23 and 24 for the Michigan Standard	
	Deduction. This standard deduction applies against all income	
	(pension, wages, interest, etc.).	Do not file Form 4884.

### General Information - Homestead Property Tax Credit (MI-1040CR)

The request for your Social Security number is authorized under USC Section 42. Social Security numbers are used by Treasury to conduct matches against benefit income provided by the Social Security Administration and other sources to verify the accuracy of the home heating credit and property tax credit claims filed and to deter fraudulent filings.

#### Who May Claim a Property Tax Credit

You may claim a property tax credit if all of the following apply:

- Your homestead is located in Michigan
- You were a Michigan resident at least six months of 2016
- You pay property taxes or rent on your Michigan homestead
- You were contracted to pay rent, or own the home in which you live.

You can have only one **homestead** at a time, and you must be the occupant as well as the owner or renter. Your homestead can be a rented apartment or a mobile home on a lot in a mobile home park. A vacation home or income property is **not** considered your homestead.

Your homestead is in your state of **domicile**. Domicile is the place where you have your permanent home. It is the place to which you plan to return whenever you go away. College students and others whose permanent homes are not in Michigan are **not** Michigan residents. Domicile continues until you establish a new permanent home.

Property tax credit claims may **not** be submitted on behalf of minor children. Filers claimed as a dependent on someone else's return see instructions for line 24 on page 28 to correctly report support received.

You may not claim a property tax credit if your total household resources are over \$50,000. In addition, you may not claim a property tax credit if your taxable value exceeds \$135,000 (excluding vacant farmland classified as agricultural). The computed credit is reduced by 10 percent for every \$1,000 (or part of \$1,000) that total household resources exceed \$41,000. If filing a part-year return, you must annualize total household resources to determine if the income limitation applies. See "Annualizing Total Household Resources" on page 26.

#### Which Form to File

Most filers should use the MI-1040CR in this booklet. If you are blind and own your homestead, are in the active military, are an eligible veteran, or an eligible veteran's surviving spouse, complete forms MI-1040CR and MI-1040CR-2 (available on Treasury's Web site.) Use the form that gives you a larger credit.

If you are blind and rent your homestead, you cannot use the MI-1040CR-2. Claim your credit on the MI-1040CR and check box 5b if you are age 65 or younger. Check boxes 5a and 5b if you are blind and age 65 or older.

#### When to File

If you are not required to file an MI-1040, you may file your credit claim as soon as you know your 2016 total household resources and property taxes levied in 2016. If you file a Michigan income tax return, your credit claim should be attached to your MI-1040 return and filed by April 18, 2017 to be considered timely. To avoid penalty and interest, if you owe tax, postmark no later than April 18, 2017. The filing deadline to receive a 2016 property tax credit is April 15, 2021.

#### Amending Your Credit Claim

File a new claim form and write "Amended" across the top. If applicable, attach a copy of your property tax statement(s) and/or lease agreement. You must file within four years of the date set for filing your original income tax return.

#### **Delaying Payment of Your Property Taxes**

Senior citizens, disabled people, veterans, surviving spouses of veterans, and farmers may be able to delay paying property taxes. Contact your local or county treasurer for more information.

#### **Total Household Resources**

Total household resources are the total income (taxable and nontaxable) of both spouses or of a single person maintaining a household. They are AGI, excluding net business and farm losses, net rent and royalty losses, and any carryover of a net operating loss, plus all income exempt or excluded from AGI. **Total household resources include the following items not listed on the form:** 

- Capital gains on sales of your residence regardless of them being exempt from federal income tax
- Nongovernmental scholarship, stipend or grant payments paid directly to an educational institution
- Compensation for damages to character or for personal injury or sickness
- An inheritance (except an inheritance from your spouse)
- Proceeds of a life insurance policy paid on the death of the insured (except benefits from a policy on your spouse)
- Death benefits paid by or on behalf of an employer
- Minister's housing allowance
- Forgiveness of debt, even if excluded from AGI (e.g., mortgage foreclosure)
- Reimbursement from dependent care and/or medical care spending accounts
- Payments made on your behalf, except government payments, paid directly to third parties such as an educational institution or subsidized housing project.

#### Total household resources do NOT include:

- Net operating loss deductions taken on your federal return
- Payments received by participants in the foster grandparent or senior companion program
- Energy assistance grants

• Government payments made directly to a third party (e.g., payments to a doctor, GI Bill benefits and payments from a PELL grant).

**NOTE:** If payment is made from money withheld from your benefit, the payment is part of total household resources. (For example, the MDHHS may pay your rent directly to the landlord.)

- Money received from a government unit to repair or improve your homestead
- Surplus food or food assistance program benefits
- State and city income tax refunds and homestead property tax credits
- Chore service payments (these payments are income to the provider of the service)
- The first \$300 from gambling, bingo, lottery, awards, or prizes
- The first \$300 in gifts of cash or merchandise received, or expenses paid on your behalf (rent, taxes, utilities, food, medical care, etc.) by parents, relatives, or friends
- Amounts deducted from Social Security or Railroad Retirement benefits for Medicare premiums
- Life, health, and accident insurance premiums paid by your employer
- Loan proceeds
- Inheritance from a spouse
- Life insurance benefits from a spouse
- Payments from a long-term care policy made to a nursing home or other care facility

• Most payments from The Step Forward Michigan program. For more information on total household resources, visit

#### www.michigan.gov/taxtotalhouseholdresources. Special Provisions for Farmers

If you received a farmland preservation tax credit in 2016, you must include it in total household resources. You may subtract the business portion of your homestead property tax credit if you included it in taxable farm income.

#### Property Taxes Eligible for Credit

Ad valorem property taxes that were levied on your homestead in 2016, including administrative collection fees up to 1 percent of the taxes, can be claimed no matter when you pay them. You may add to your 2016 taxes the amount of property taxes billed in 2016 from a corrected or supplemental tax bill. You must **deduct** from your 2016 property taxes any refund of property taxes received in 2016 that was a result of a corrected tax bill from a previous year.

#### Do not include:

- Delinquent property taxes (e.g., 2015 property taxes paid in 2016)
- · Penalty and interest on late payments of property tax
- Delinquent water or sewer bills
- Property taxes on cottages or second homes
- Association dues on your property
- Most special assessments for drains, sewers, and roads do not meet specific tests and may not be included. You may include special assessments only if they are levied using a uniform millage rate, are based on taxable value, and are either levied in the entire taxing jurisdiction or they are

used to provide police, fire, or advanced life support services and are levied township-wide, except for all or a portion of a village.

**NOTE:** School operating taxes are generally only levied on the non-homestead portion of the property and may not be included in taxes levied when computing the property tax credit on any portion of the home not used as your homestead.

**Home used for business.** If you use part of your home for business, you may claim the property taxes on the living area of your homestead, but **not** the property taxes on the portion used for business. Attach a copy of U.S. Form *8829* to your Michigan return.

**Owner-occupied duplexes.** When both units are equal, you are limited to 50 percent of the tax on both units, after subtracting the school operating taxes from the total taxes billed.

**Owner-occupied income property.** Apartment building and duplex owners who live in one of the units or single family homeowners who rent a room(s) to a tenant(s) must complete two calculations to figure the tax they can claim and base their credit on the **lower** amount. First, subtract 20 percent of the rent collected from the tax claimed for credit. Second, reduce the tax claimed for credit by the amount of tax claimed as rental expense on your U.S. Form *1040*. Include a copy of the U.S. *Schedule E* with your Michigan return.

**Example:** Your home has an upstairs apartment that is rented to a tenant for \$395 per month. Total property taxes on your home are \$2,150. Of this amount, \$858 is claimed as rental expense. The calculations are as follows:

#### Step 1:

\$395 x 12 = \$4,740 annual rent

```
4,740 \ge 0.20 = 948 taxes attributable to the apartment
```

2,150 total taxes - 948 = 1,202 taxes attributable to owner's homestead

#### Step 2:

\$2,150 total taxes - \$858 taxes claimed as a business deduction = \$1,292 taxes attributable to homestead

#### Step 3:

The owner's taxes that can be claimed for credit are \$1,202, the smaller of the two computations.

**Farmers.** Include farmland taxes in your property tax credit claim if any of the following conditions apply:

- If your gross receipts from farming are greater than your total household resources, you may claim all of your taxes on unoccupied farmland classified as agricultural. Do **not** include taxes on farmland that is not adjacent or contiguous to your home and that you rent or lease to another person.
- If gross receipts from farming are less than your total household resources and you have lived in your home **more** than ten years, you may claim the taxes on your home and the farmland adjacent and contiguous to your home.
- If gross receipts from farming are less than your total household resources and you have lived in your home **less** than ten years, you may claim the taxes on your home and five acres of farmland adjacent and contiguous to your home.

You may not claim rent paid for vacant farmland when computing your property tax credit claim. Farmland owned by a Limited Liability Company (LLC) may not be claimed for a homestead property tax credit by one of the individual members.

Include any farmland preservation tax credit in your total household resources. Enter the amount of credit you received in 2016 on line 20 or include it in net farm income on line 16.

Homestead property tax credits are not included in total household resources. If you included this amount in your taxable farm income, subtract it from total household resources.

#### **Rent Eligible for Credit**

You must be under a lease or rental contract to claim rent for credit. In most cases, 20 percent of rent paid is considered property tax that can be claimed for credit. The following are exceptions:

- If you rent or lease housing subject to a **service charge or fees paid** instead of property taxes, you may claim a credit based upon 10 percent of the gross rent paid. Use the amount the landlord gives you and enter rent paid on line 55 and 10 percent of rent paid on line 56, and follow instructions.
- If your housing is **exempt** from property tax and no service fee is paid, you are not eligible for a credit. **This includes university- or college-owned housing.**
- If your housing costs are subsidized, base your claim on the amount you pay. Do not include the federal subsidy amount.
- If you are a **mobile home park resident**, claim the \$3 per month specific tax on line 10, and the balance of rent paid on line 11.
- If you are a **cooperative housing corporation resident member**, claim your share of the property taxes on the building. If you live in a cooperative where residents pay rent on the land under the building, you may also claim 20 percent of that land rent. **NOTE:** Do **not** take 20 percent of your total monthly payment.
- If you are a resident of a **special housing facility** (not noted above), base your claim on rent only. **Do not** include other services. If you pay rent with other services and you are unable to determine the portion that constitutes rent only, you may determine your portion of the property taxes that can be claimed for credit based on square footage, or, divide the taxes by the number of residents for whom the home is licensed to care. This information may be obtained from your housing facility. Visit **www.michigan.gov/iit** for more information about claimants living in special housing facilities.

**Example:** You pay \$750 per month for room and board. You occupy 600 square feet of a 62,000 square foot apartment building. The landlord pays \$54,000 in taxes per year. **Step 1:** 600/62,000 = 0.0097

**Step 2:** \$54,000 x 0.0097 = \$524 taxes you can claim for credit

**Home used for business.** If you use part of your apartment or rented home for business, you may claim the rent on the living area of your homestead, but not the rent on the portion used for business.

#### If You Moved in 2016

**Residents** who temporarily lived outside Michigan may qualify for a credit if Michigan remained their state of domicile. Personal belongings and furnishings must have remained in the Michigan homestead **and** the homestead must **not** have been rented or sublet during the temporary absence. (See the definitions of resident on page 6 and domicile on page 23.)

If you bought or sold your home or moved during 2016, you must prorate your taxes. Complete MI-1040CR, Part 3, to determine the taxes that can be claimed for credit. Use only the taxes levied in 2016 on each Michigan homestead, then prorate taxes based on days of occupancy. Do not include taxes on out-of-state property. Do not include property taxes for property with a taxable value greater than \$135,000. Excluded from this restriction is unoccupied farmland classified as agricultural by your assessor.

#### **Part-Year Residents**

If you lived in Michigan at least six months during the year, you may be entitled to a partial credit. If you are a part-year resident, you must include all income received as a Michigan resident in total household resources (line 33). Complete MI-1040CR, Part 3, to determine the taxes eligible to be claimed for credit on your Michigan homestead.

#### **Deceased Claimant's Credit**

The estate of a taxpayer who died in 2016 (or 2017 before filing a claim) may be entitled to a credit for 2016. The surviving spouse, other authorized claimant, or personal representative can claim this credit. Use the decedent's Social Security number and the personal representative's address. If the taxpayer died after December 31, 2015, enter the date of death in the "Deceased Taxpayer" box on page 3.

The **surviving spouse** is considered married for the year in which the deceased spouse died and may file a joint credit for that year. Enter both names and Social Security numbers on the form, and write "DECD" after the decedent's name. Sign the return and write "filing as surviving spouse" in the deceased's signature line. Enter the date of death in the "Deceased Taxpayer" box on the bottom of page 3. Include the decedent's income in total household resources.

If filing as a **personal representative or claimant** for the refund of a **single** deceased taxpayer, you **must attach a U.S. Form 1310 or** *Michigan Claim for Refund Due a Deceased Taxpayer* (MI-1310). Enter the decedent's name in the Filer's Name line and the representative's or claimant's name, title and address in the Home Address line. See the "Deceased Taxpayer Chart of Examples" on page 59. A **claimant** must prorate to the date of death as noted in the following paragraph.

The **personal representative or claimant** claiming a credit for a single deceased person or on a jointly filed credit if both filers became deceased during the 2016 tax year, must prorate taxes to the date of death. Complete lines 47 through 51 to prorate the property taxes. Annualize total household resources. (See the instructions on page 26.) Attach a copy of the tax bills or lease agreements. If filing as a **personal representative or claimant** of deceased taxpayers for a **jointly** filed return, you **must attach a U.S. Form 1310 or**  *Michigan Claim for Refund Due a Deceased Taxpayer* (MI-1310). Enter the names of the deceased persons in the Filer's and Spouse's Name lines and the representative's or claimant's name, title, and address in the Home Address line. See "Deceased Taxpayer Chart of Examples" on page 59.

#### Annualizing Total Household Resources

If you are filing a part-year credit (for a deceased taxpayer or a part-year resident), you must annualize the total household resources to determine if the credit reduction applies. (Exception: the surviving spouse filing a joint claim does not have to annualize the deceased spouse's income.)

- If you have checked a box on line 5 and your annualized total household resources are less than \$6,000 use your annualized total household resources to determine your percentage of taxes not refundable from MI-1040CR Table 2, page 29.
- A senior, age 65 or older, filing a part-year credit must calculate annualized total household resources before using MI-1040CR Table A, page 29.
- If the annualized income is more than \$41,000 for any claimant, use annualized total household resources to determine the percentage allowable in MI-1040CR Table B, page 30.

### To annualize total household resources (project what it would have been for a full year):

**Step 1:** Divide 366 by the number of days the taxpayer was a Michigan resident in 2016.

**Step 2:** Multiply the answer from step 1 by the taxpayer's total household resources (MI-1040CR, line 33). The result is the annualized total household resources.

#### Married During 2016

If you married during 2016, combine each spouse's share of taxes or rent for the period of time you or your spouse lived in separate homesteads prior to getting married. Then add this to the prorated taxes or rent for your marital home after your marriage. You are only allowed to claim rent and taxes on homesteads located in Michigan.

### Filing a Joint Return and Maintaining Separate Homesteads

Your claim must be based on the tax or rent for 12 months on only one home. The total household resources must be the combined income of both you and your spouse for the entire year.

### Married Filing Separately and Divorced or Separated Claimants Schedule (Form 5049)

This form can be found at **www.michigan.gov/taxes**. Submit Form 5049 with Form MI-1040CR, MI-1040CR-2 or MI-1040CR-7 if any of the following situations apply to you:

- You filed as married filing separately, and you and your spouse maintained separate homesteads all year. Complete only Part 3 of Form 5049.
- You filed as married filing separately, and you shared a homestead with your spouse all year.
- You filed as married filing separately, and you and your spouse maintained separate homesteads at the end of the year.

# Filing Separate State Returns and Maintaining Separate Homesteads

Spouses who file separate Michigan income tax returns and did not share a household during the tax year may each claim a credit. Each credit is based on the individual taxes or rent and individual total household resources for each person. This only applies to homes located in Michigan. They each must complete Form 5049 and provide an explanation in Part 3.

# Married Filing Separately and Shared a Homestead

Spouses who file separate Michigan income tax returns but shared a homestead for the entire year are entitled to one property tax credit. The credit claim must be based on the total household resources of both spouses during the time the homestead was shared. A spouse claiming the credit must complete Form 5049 and include the total household resources for both spouses. A spouse filing the credit should also include the other spouse's income on the Other Nontaxable Income line of the Homestead Property Tax Credit Claim. You and your spouse may choose how you want to divide the credit. If each spouse claims a portion of the credit, attach a copy of the claim showing each spouse's share of the credit to each income tax return. Enter only your portion of the credit on your MI-1040CR, line 44.

#### Separated or Divorced in 2016

Figure your credit based on the taxes you paid together before your separation plus the taxes you paid individually after your separation. Complete and attach Form 5049 and attach a schedule showing your computation. For more information or to help you calculate a prorated share of taxes, see *Michigan Homestead Property Tax Credits for Separated or Divorced Taxpayers* (Form 2105).

**Example:** Karl and Cathy separated on October 2, 2016. The annual taxes on the home they owned were \$1,860. Cathy continued to live in the home and Karl moved to an apartment on October 2 and paid \$350 per month rent for the rest of the year. Cathy earned \$20,000 and Karl earned \$25,000. They lived together for 275 days.

**Step 1:** Calculate the prorated total household resources for each spouse for the 275 days they lived together. Divide each spouse's total income by 366 days, then multiply that figure by 275.

Cathy (\$20,000/366) x 275 = \$15,027

Karl (\$25,000/366) x 275 = \$18,784

Cathy and Karl must each complete Form 5049 and list income earned during the period they lived together.

**Step 2:** Add both prorated total household resources together to determine the total for the time they lived together.

\$15,027 + \$18,784 = \$33,811

**Step 3:** Divide each individual's prorated share of total household resources by the total from Step 2 to determine the percentage attributable to each.

Cathy \$15,027/\$33,811 = 44%

Karl \$18,784/\$33,811 = 56%

Step 4: Calculate the prorated taxes eligible for credit for the time they lived together. Divide the \$1,860 by 366 days, then multiply by 275 days.

(\$1,860/366) x 275 = \$1,398

Step 5: Calculate each individual's share of the prorated taxes. Multiply the \$1,398 by the percentages determined in Step 3.

Cathy \$1,398 x 44% = \$615

Karl \$1,398 x 56% = \$783

Enter these amounts on MI-1040CR, line 50, column B.

Cathy uses lines 47 through 50, column A, to compute her share of taxes for the remaining 91 days.

Karl uses lines 52 and 53 to compute his share of rent. Each completes the remaining lines of MI-1040CR according to the form instructions.

#### **Residents of Adult Care Homes including Assisted Living Facilities**

If you are a resident of a nursing home, adult foster care home, or home for the aged; including assisted living facilities, that facility is considered your homestead. If the facility provides an itemized statement that separates rent from other services, base your credit on rent. If the facility does not provide an itemized statement and pays local property taxes (many do not), you may claim your portion

### Line-by-Line Instructions for Homestead Property Tax Credit (MI-1040CR)

Lines not listed are explained on the form.

Lines 1, 2, and 3: Enter your name(s), address, and Social Security number(s). If you are married filing separately, enter both Social Security numbers, but do not enter your spouse's name.

Line 5: Check the box that applies to you or your spouse as of December 31, 2016, if any. If both boxes 5a and 5b apply, check both.

Line 5a: Age 65 or older. This includes the unremarried surviving spouse of a person who was 65 or older at the time of death. You are considered 65 the day before your 65th birthday.

Line 5b: Deaf, blind, hemiplegic, paraplegic, quadriplegic, or totally and permanently disabled (as defined under Social Security Guidelines 42 USC 416). If you are age 66 or older you may **not** claim an exemption as totally and permanently disabled. Blind means your better eye permanently has 20/200 vision or less with corrective lenses, or your peripheral field of vision is 20 degrees or less.

Line 6: Filing Status. Check the box to identify your filing status. All couples who are married under the laws of the State of Michigan, or under the laws of another state, and are treated as married for federal tax purposes must claim either married filing jointly or married filing separately status on the property tax credit. If you file a joint federal return, you must file a joint property tax credit. If you filed married filing separately, you must include the total household resources of both spouses unless you filed separate federal returns and maintained separate homesteads. If you filed your federal return as head of household or qualifying widow(er), file your property tax credit as single.

of those taxes for credit. Ask the facility manager what your share of the taxes are or, to determine it yourself, divide the amount of property tax levied on the facility in 2016 by the number of residents for which the facility is licensed. This is your share. If both you and your spouse live in the facility, add your shares together. If you lived in the facility only part of the year, multiply this amount by the portion of the year you lived at the facility.

**Exception:** Credit is not allowed if your care facility charges are paid directly to the facility by a government agency.

If you maintain a homestead and your spouse lives in an adult care home, you may file a joint credit claim. Combine the tax for your homestead and your spouse's share of the facility's property tax to compute your claim.

If you are single and maintain a homestead (that is not rented) while living in an adult care home, you may claim either your homestead or your share of the facility's property tax, but not both. Use the one that gives you the larger credit.

#### Single Adults Sharing a Home

When two or more single adults share a home, each may file a credit claim if each has contracted to pay rent or owns a share of the home. Each adult should file an individual claim based on his or her total household resources and prorated share of taxes or rent paid. Additional information can be found on Treasury's Web site.

Line 7: Residency. Check the box that describes your Michigan residency for 2016. If you and your spouse had a different residency status during the year, check a box for each of you. If you checked box c, enter the dates of Michigan residency in 2016.

#### **Property Tax**

Line 8: Homestead Status. Check this box if the taxable value of your homestead includes unoccupied farmland classified as agricultural by your assessor.

Line 9: If the taxable value of your homestead is greater than \$135,000, STOP; you are not eligible for the homestead property tax credit. If your taxable value is less than \$135,000, enter the 2016 taxable value from your 2016 property tax statement or assessment notice. If you do not know your taxable value, contact your local assessor. Farmers should include the taxable value of all land that qualifies for this credit (see instructions for farmers on page 24). Farmers should note that the \$135,000 limit on taxable value does not apply to the taxable value of their homestead attributable to unoccupied farmland classified as agricultural.

Line 10: Read "Property Taxes Eligible for Credit" on page 24 before you complete this line.

Line 11: Read "Rent Eligible for Credit" on page 25 before you complete this line.

#### **Total Household Resources**

Include all taxable and nontaxable income you and your spouse received in 2016. If your family lived in Michigan and one spouse earned wages outside Michigan, include the income earned both in and out-of-state in your total household resources. (See "Total Household Resources," page 23.)

**Line 14:** Enter all compensation received as an employee. Include strike pay, supplemental unemployment benefits (SUB pay), sick pay, or long-term disability benefits, including income protection insurance, and any other amounts reported to you on Form W-2.

**Line 15:** Do not include business dividend and interest income reported as a distributive share on Form K-1. See line 16 instructions.

Line 16: Add the amounts from:

- U.S. *Schedule C* (Profit or Loss from Business).
- Part II (Ordinary Gains and Losses) of the U.S. Form 4797.
- Part II (Income or Loss from Partnerships and S Corporations) and Part III (Income or Loss from Estates and Trusts) of the U.S. *Schedule E*.
- U.S. Schedule F (Profit or Loss from Farming).
- Include income items reported as a distributive share.

#### If the total is negative enter "0." Include amounts from sources outside Michigan. Attach the above federal schedules to your claim.

Line 17: Add the amounts from:

- Part I (Income or Loss from Rental Real Estate and Royalties) of the U.S. *Schedule E*.
- Part IV (Income or Loss from Real Estate Mortgage Investment Conduits (REMIC)) of the U.S. *Schedule E* (rents, royalties).
- Part V (Net farm rental income or (loss) from Form 4835) of the U.S. *Schedule E*.

#### If the total is negative enter "0." Include amounts from sources outside Michigan. Attach the above federal schedules to your claim.

Line 18: Enter all annuity, retirement, pension and individual retirement account (IRA) benefits. This should be the taxable amount shown on your U.S. Form 1099-R. If no taxable amount is shown on your U.S. Form 1099-R, use the amount required to be included in AGI. Enter "0" if all of your distribution is from your contributions made with income previously included in AGI. Include reimbursement payments such as an increase in a pension to pay for Medicare charges. Also include the total amount of any lump sum distribution including amounts reported on your U.S. Form 4972. Do not include recoveries of after-tax contributions or amounts rolled over into another plan (amounts rolled over into a Roth IRA must be included to the extent included in AGI). You must include any part of a distribution from a Roth IRA that exceeds your total contributions to the Roth IRA regardless of whether this amount is included in AGI. Assume all contributions to the Roth IRA are withdrawn first. NOTE: Losses from Roth IRAs cannot be deducted.

**Line 19:** Enter net capital gains and losses. This is the total of short-term and long-term gains, less short-term and long-term losses from your U.S. *Schedule D* (losses cannot exceed \$3,000 if single or married filing jointly, or \$1,500 if married filing separately). Include gains realized on the sale of your residence whether or not these gains are exempt from federal income tax.

Line 20: Enter alimony received and other taxable income. Describe other taxable income. This includes: awards, prizes, lottery, bingo, and other gambling winnings over \$300; farmland preservation tax credits if not included in net farm income on line 16; and forgiveness of debt to the extent included in federal AGI (e.g., mortgage foreclosure).

Line 21: Enter your Social Security, Supplemental Security Income (SSI), and/or Railroad Retirement benefits. Include death benefits and **amounts received for minor children or other dependent adults** who live with you. Report the amount actually received for the year. Medicare premiums reported on your Social Security or Railroad Retirement statement should be deducted.

**Line 22:** Enter child support and all payments received as a foster parent. **NOTE:** If you received a *2016 Custodial Party End of Year Statement* (FEN-851) showing child support payments paid to the Friend of the Court, enter the child support portion here and attach a copy of the statement. See line 27 instructions.

Line 23: Enter all unemployment compensation received during 2016.

Line 24: Enter the value over \$300 in gifts of cash or merchandise received, or expenses paid on your behalf (rent, taxes, utilities, food, medical care, etc.) by parents, relatives, or friends. This includes the amount of financial support you received if you are claimed as a dependent on someone else's return. Do not include government payments made directly to third parties such as an educational institution or subsidized housing project.

Line 25: Enter other nontaxable income. This includes:

- Nongovernmental scholarship, stipend or grant payments paid directly to an educational institution
- Compensation for damages to character or for personal injury or sickness
- Adoption subsidies
- An inheritance (except an inheritance from your spouse)
- Proceeds of a life insurance policy paid on the death of the insured (except benefits from a policy on your spouse)
- Death benefits paid by or on behalf of an employer
- Minister's housing allowance
- Forgiveness of debt to the extent not included in federal AGI (e.g., mortgage foreclosure)
- Reimbursement from dependent care and/or medical care spending accounts
- If you are married filing separately, include your spouse's income unless you maintained separate homesteads during the year. Complete and attach Form 5049.

**Line 26:** Enter workers' compensation, service-connected disability compensation and pension benefits from the Veterans Administration. Veterans receiving retirement benefits should enter the benefits on line 18.

Line 27: Enter the total payments made to your household by MDHHS and all other public assistance payments. Your 2016 Client Annual Statement (DHS-1241) mailed by MDHHS in January 2017 will show your total MDHHS payments. Your statement(s) may include the following: Family Independence Program (FIP) assistance, State Disability Assistance (SDA), Refugee Assistance, Repatriate Assistance, and vendor payments for shelter, heat, and utilities. **NOTE:** If you received a 2016 FEN-851 (attach a copy), subtract the amount of child support payments entered on line 22 from the total MDHHS payments and enter the difference here.

**Line 30:** Enter total adjustments from your U.S. Form *1040* or U.S. Form *1040A*. Describe adjustments to income. These adjustments reduce total household resources and include some of the following:

- Payments to IRAs, SEP, SIMPLE, or qualified plans
- Student loan interest deduction
- Moving expenses **into** or **within** Michigan can be included in "Other Adjustments" to reduce total household resources. Moving expenses when moving **out** of Michigan cannot be included in "Other Adjustments" to reduce total household resources
- Deduction for self-employment tax
- Self-employed health insurance deduction
- Penalty on early withdrawal of savings
- Alimony paid
- Jury duty pay you gave to your employer
- Archer Medical Savings Account (MSA) deduction
- Health Savings Account (HSA) deduction
- Any other adjustments to gross income included on your 2016 U.S. Form *1040*.

Line 31: Enter health insurance premiums, Health Maintenance Organization (HMO) premiums, or other insurance premiums you paid for yourself and your family. Include the following premiums:

- Medical insurance
- Dental insurance
- Vision insurance
- Prescription drug plan
- Automobile insurance (medical care portion only).

Do **not** include any insurance premiums deducted on lines 21 or 30, amounts paid for income protection insurance (long-term disability), long-term care insurance, or amounts paid by an employer with pre-tax payroll contributions.

You must reduce an insurance premium by the federal premium tax credit received under the Patient Protection and Affordable Care Act. Use the 2016 U.S. Premium Tax Credit Form *8962* to calculate the net insurance premium. The annual total insurance premium (line 11A of U.S. Form *8962* or the sum of lines 12A through 23A of U.S. Form *8962*) less the total premium tax credit (line 24 of U.S. Form *8962*) may be claimed.

#### **Property Tax Credit**

Line 34: Multiply line 33 by 3.5 percent (0.035) or the percentage from MI-1040CR Table 2. This is the amount that will not be refunded. The personal representative claiming a credit for a deceased taxpayer with total household resources of \$6,000 or less must annualize the decedent's income and use the annualized figure to determine the nonrefundable percentage from Table 2. Then use the actual total household resources to compute the credit. See "Annualizing Total Household Resources" on page 26.

#### MI-1040CR TABLE 2: PERCENT OF TAXES NOT REFUNDABLE ALL GENERAL CLAIMANTS

<u>Income</u>	<u>% of Income</u>
\$0 - \$50,000	

#### **OTHER CLAIMANTS \***

Income	<u>% of Income</u>
\$3,000 or less	
\$3,001 - \$4,000	
\$4,001 - \$5,000	
\$5,001 - \$6,000	
More than \$6 000	3 5%

\*Other claimants are senior citizens or people who are paraplegic, hemiplegic, quadriplegic, deaf, or totally and permanently disabled or unremarried spouse of an individual 65 or older.

### PART 1: Allowable Computation Based on Claimant Status

Complete only Section A, B, or C, whichever applies to you. Senior claimants who checked only 5a complete Section A. Claimants who checked only 5b or checked both boxes 5a and 5b complete Section B. All other claimants complete Section C.

**Line 37:** Enter the percentage from MI-1040CR Table A that applies to your total household resources from line 33. A senior, age 65 or older, filing a part-year credit must calculate annualized total household resources to determine the reduction percentage using MI-1040CR Table A.

MI-1040CR TABLE A: SENIOR CREDIT REDUCTION							
Total Household Resources	Percentage						
\$21,000 or less \$21,001 - \$22,000 \$22,001 - \$23,000 \$23,001 - \$24,000 \$24,001 - \$25,000 \$25,001 - \$26,000 \$26,001 - \$27,000 \$27,001 - \$28,000 \$28,001 - \$29,000 \$30,001 - \$50,000	96% (0.96) 92% (0.92) 88% (0.88) 84% (0.84) 80% (0.80) 76% (0.76) 72% (0.72) 68% (0.68) 64% (0.64)						

**Line 42:** If you checked only 5a enter the amount from line 38. If you checked only 5b or checked both 5a and 5b enter the amount from line 39. All others enter the amount from line 41. If you received FIP assistance or other MDHHS benefits in 2016, prorate your credit to reflect the ratio of income from other sources to total household resources. To prorate your credit use the information from your form to complete MI-1040CR Worksheet 3 on page 30.

**Line 43:** The computed credit is reduced by 10 percent for every \$1,000 (or part of \$1,000) that your total household resources exceed \$41,000. Enter the percentage from MI-1040CR Table B that applies to your total household resources from line 33.

**NOTE:** If you are filing a part-year credit and the annualized income is more than \$41,000, use annualized total household resources to determine the percentage allowable in MI-1040CR Table B.

MI-1040CR TABLE B: HOMESTEAD PROPERTY TAX CREDIT PHASE OUT							
Total Household Resources	Percentage						
\$41,000 or less	100% (1.00)						
\$41,001 - \$42,000	90% (0.90)						
\$42,001 - \$43,000							
\$43,001 - \$44,000							
\$44,001 - \$45,000	60% (0.60)						
\$45,001 - \$46,000							
\$46,001 - \$47,000	40% (0.40)						
\$47,001 - \$48,000	30% (0.30)						
\$48,001 - \$49,000	20% (0.20)						
\$49,001 - \$50,000	10% (0.10)						
\$50,001 - above	0% (0.00)						

### Alternate Property Tax Credit for Renters Age 65 or Older

If you are a senior renter age 65 or older you may qualify for the Alternate Property Tax Credit. Complete MI-1040CR Worksheet 4 to determine if you qualify.

**MI-1040CR Worksheet 4, Line B:** Enter rent paid from line 53 or, if you live in service fee housing, enter amount from line 55. If you moved from one rental homestead to another during the last two years (also see "If You Moved in 2016" on page 25), enter smaller of:

• The final month's rent on your previous rented homestead multiplied by 12, or

MI-1040CR WORKSHEET 3: FIP/MDHHS BENEFITS

• The actual rent paid from line 53 or line 55.

#### PART 4: Renters

See "Rent Eligible for Credit" on page 25.

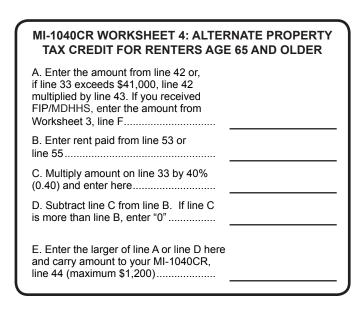
Line 52: If you rented a Michigan homestead subject to local property taxes, enter the street number and name, city, landlord's name and address, number of months rented, rent paid per month, and total rent paid. Do this for each Michigan homestead rented during 2016 and for each time rental amounts changed. If you need more space, attach an additional sheet. Do not include more than 12 months' rent. If you married during 2016, see page 26. Do not include amounts paid directly to the landowner on your behalf by a government agency, unless payment is made with money withheld from your benefit. If you pay lot rent on your mobile home, subtract the \$3 per month property tax from the monthly rent amount. Claim the remaining balance of rent on line 53 and on line 11. If you lived in a special housing facility (other than cooperative housing) and received an itemized statement from your landlord that separates rent from other services (such as food), report rent on this line.

**Line 54:** If your housing costs are subsidized, check box 54a and enter the total amount of rent **you** paid on line 55 and on line 11. Do not include amounts paid on your behalf by a government agency. Complete lines 12 through 44 to calculate your credit.

If you lived in Service Fee Housing, check box 54b and enter the amount of rent you paid on line 55 and 10 percent of the rent on lines 56 and 10 (as property taxes), and complete lines 13 through 44 to calculate your credit.

Line 57: If you lived in one of the special housing facilities identified and rent is not itemized, check the appropriate box and calculate your prorated share of property taxes. If you lived in a special housing facility (other than cooperative housing) and received an itemized statement from your landlord that separates rent from other services, <u>do not</u> complete line 57 since rent is reported on line 52. See "Rent Eligible for Credit" and "Residents of Adult Care Homes including Assisted Living Facilities" on pages 25 and 27.

	DIIIS BENEI IIS
A. Enter amount from line 27 (FIP and other MDHHS benefits)	
B. Enter amount from line 33 (Total Household Resources)	
C. Subtract line A from line B (if amount is a negative value, enter "0")	
D. Divide line C by line B and enter percentage here	
E. If you checked only box 5a, enter the amount from line 38. If you checked box 5b, enter the amount from line 39. All others, enter the amount from line 41 here (maximum \$1,200)	
F. Multiply line E by line D. If you are age 65 or older and you rent your home, enter amount here and on line A of Worksheet 4. <b>Otherwise, enter here</b> <b>and on your MI-1040CR, line 42</b>	



### 2016 MICHIGAN Individual Income Tax Return MI-1040

#### Return is due April 18, 2017.

Type or print in blue or black ink. Print numbers like this: 0/23456789 - NOT like this:  $\emptyset 1 4 7$ 

1. File	r's First Name	M.I.	Last Name				2. Filer's Ful	Social Sec	curity N	No. (Example: 123-45-67	'89)
lf a Jo	int Return, Spouse's First Name	M.I.	Last Name								
							3. Spouse's	Full Social	Securi	ty No. (Example: 123-45	-6789)
Home	Address (Number, Street, or P.O. Box	)									
City o	Town		S	State	ZIP Code		4. School Dis	strict Code	(5 digit	ts – see page 60)	
5.	STATE CAMPAIGN FUND		I			6. FARMEI	RS, FISHER	MEN, OF	R SEA	FARERS	
	Check if you (and/or your spouse, if a. Filer						eck this box	if 2/3 of y		come is from farming	,
i r	2016 FILING STATUS. Check one	э.						TATUS.	Check	all that apply.	
a.	Single		ou check box "c," c 3 and enter spouse	•		a Re	esident			* If you check box "b"	or
b.	Married filing jointly	belo				b. 📃 No	onresident *			"c," you must complet and attach Schedule	e
с.	Married filing separately*					c. 📃 Pa	art-Year Res	dent *			
9.	EXEMPTIONS. NOTE: If some	one els	e can claim you as	a dep	endent, che	ck box 9d, ente	er 0 on line 9	a and en	ter \$1	,500 on line 9d (see i	nstr.).
		d 0									
	<ul> <li>a. Number of exemptions claime</li> <li>b. Number of individuals who qua</li> </ul>						×	\$4,000	9a.		00
	blind, hemiplegic, paraplegic,	quadri	olegic, or totally an	d perm	nanently dis	abled 9b.	x	\$2,600	9b.		00
	c. Number of qualified disabled	veterar	IS			9c.	x	\$400	9c.		00
	d. Claimed as dependent, see li	ne 9 N	DTE above			9d.			9d.		00
	e. Add lines 9a, 9b, 9c and 9d.	Enter h	ere and on line 15					 Г	9e.		00
10.	Adjusted Gross Income from ye	our U.S	6. Forms <i>1040, 104</i>	40A, 10	040EZ or 10	40NR (see inst	tructions)	. 10.			00
11.	Additions from Schedule 1, line 9	). Atta	ch Schedule 1					. 11.			00
12.	Total. Add lines 10 and 11							. 12.			00
13.	Subtractions from Schedule 1, lir	ne 27.	Attach Schedule	1				13.			00
14.	Income subject to tax. Subtract	t line 1	3 from line 12. If lir	ne 13 is	s greater tha	an line 12, ente	er "O"	. 14.			00
15.	Exemption allowance. Enter an	nount f	rom line 9e or Sche	edule N	NR, line 19			. 15.			00
16.	Taxable income. Subtract line 1	5 from	line 14. If line 15 is	s great	ter than line	14, enter "0"		. 16.			00
	Tax. Multiply line 16 by 4.25% (0 REFUNDABLE CREDITS	.0425)				AMOUNT		. 17.		CREDIT	00
18.	Income Tax Imposed by governn Attach a copy of the return (see i				8a.		00	18b.			00
19.	Michigan Historic Preservation T Small Business Investment Tax (				9a.		00	19b.			00
20.	Income Tax. Subtract the sum o If the sum of lines 18b and 19b is							20.			00

2010 IV	11-1040, Page 2 of 2	Filer's F	Full Social Security I	Number				
21.	Enter amount of Income Tax from lin							00
22.	Voluntary Contributions from Form 4					. 22.		00
23.	USE TAX. Use tax due on Internet, r Worksheet 1 (see instructions)				ī	23.		00
24.	Total Tax Liability. Add lines 21, 22	and 23			24.			00
REFU	INDABLE CREDITS AND PAYM	ENTS						
25.	Property Tax Credit. Attach MI-104	40CR or MI-1040CR-2				25.		00
26.	Farmland Preservation Tax Credit	Attach MI-1040CR-5				26		00
27.	a. Federal Earned Income Tax Credi	t	27a.		00			
	b. Michigan Earned Income Tax Cree	dit. Multiply line 27a by	6% (0.06)			27b		00
28.	Michigan Historic Preservation Tax C	Credit (refundable). Atta	ich Form 3581…			28		00
29.	Michigan tax withheld from Schedule	e W, line 7. Attach Sch	edule W (do not	submit W-2s)		29		00
30.	Estimated tax, extension payments a	and 2015 credit forward			]	30.		00
31.	Total refundable credits and paymen	ts. Add lines 25, 26, 27	b, 28, 29 and 30.		31.			00
	IND OR TAX DUE				ī			
32.	If line 31 is less than line 24, subtract Include interest and p		pplicable (see ins	tr.) YOU OWE	32.			00
33.	Overpayment. If line 31 is greater the	nan line 24, subtract line	e 24 from line 31.		33.			00
34.	Credit Forward. Amount of line 33 to	o be credited to your 20	17 estimated tax	for your 2017 tax	return	34.		00
35.	Subtract line 34 from line 33			REFUND	35.			00
DIRE		a. Routing Transit N	umber	b. Account Num	iber	c.	Type of Account	
	sit your refund directly to your financial tion! See instructions and complete nd c.					1. Ch	ecking 2. Sa	vings
	eased Taxpayer. If Filer and/or Spouse R DATE OF DEATH ONLY. Example:						under penalty of perjur which I have any knowle	
Filer		Spouse _	_	Preparer's P	TIN, FEIN	I or SSN		
	ayer Certification. I declare under p tachments is true and complete to the best		nformation in this ret	urn Preparer's N	lame (prin	t or type)		
Filer's Signature			Date	Preparer's B	usiness N	lame, Address and	d Telephone Number	
Spouse's Signature			Date		-			
	By checking this box, I authorize Tree	asury to discuss my ret	urn with my prepa	arer.				

Refund, credit, or zero returns. Mail your return to: Michigan Department of Treasury, Lansing, MI 48956 Pay amount on line 32. Mail your check and return to: Michigan Department of Treasury, Lansing, MI 48929

Make your check payable to "State of Michigan." Print the last four digits of your Social Security number and "2016 Income Tax" on the front of your check. If paying on behalf of another taxpayer, write the filer's name and the last four digits of the filer's Social Security number on the check. Do not staple your check to the return. You can pay electronically using Michigan's e-Payments service. Keep a copy of your return and supporting schedules for six years. For more information and to check your refund status, have a copy of your MI-1040 available when you visit www.michigan.gov/iit.

### 2016 MICHIGAN Individual Income Tax Return MI-1040

#### Return is due April 18, 2017.

Type or print in blue or black ink. Print numbers like this: 0/23456789 - NOT like this:  $\emptyset 1 4 7$ 

	r's First Name	M.I.	Last Name	. 0720	15070			Social Soc	ourity N	lo. (Example: 123-45-67	280)
										10. (Example: 123-43-07	09)
If a Jo	int Return, Spouse's First Name	M.I.	Last Name								
Home	Address (Number, Street, or P.O. Box)						3. Spouse's I	Full Social	Securit	y No. (Example: 123-45	-6789)
HOITIE	Address (Number, Street, or F.O. Box)										
City o	r Town			State	ZIP Code		4. School Dis	trict Code	(5 digit	s – see page 60)	
						r	L				
	STATE CAMPAIGN FUND Check if you (and/or your spouse,	if	a. 🗖 🗗	iler		6. <b>FARME</b>	RS, FISHER	MEN, OR	SEA	FARERS	
	filing a joint return) want \$3 of you	r taxes							our in	come is from farming	,
	to go to this fund. This will not incre your tax or reduce your refund.	ease	b. 🔤 s	Spouse		fish	ning, or seafa	aring.			
	2016 FILING STATUS. Check one					0 2016 DE			Chook		
и. а.	Single		ou check box "c,	" comple	te	i ———	esident	TATUS. (	CHECK	all that apply.	
		line	3 and enter spou							* If you check box "b"	
b.	Married filing jointly	belo	W:			b. N	onresident *			"c," you must complet and <b>attach Schedule</b>	
с.	Married filing separately*					c. 🗌 Pa	art-Year Resi	dent *			
9.	EXEMPTIONS. NOTE: If someo	ne els	e can claim you	as a dep	endent, che	ck box 9d, ent	er 0 on line 9	a and en	ter \$1	,500 on line 9d (see i	nstr.).
	a. Number of exemptions claime	d on 2	016 federal retur	n			x	\$4,000	9a.		00
	b. Number of individuals who qua	lify for	one of the follow	ing speci	al exemptio	ns: deaf,		, ,			
	blind, hemiplegic, paraplegic, o				-		×	\$2,600	9b.		00
	c. Number of qualified disabled v	eterar	15			9c.	X	\$400	9c.		00
	d. Claimed as dependent, see lin	e 9 N	OTE above			9d.			9d.		00
	a Add lines Os Ob Os and Od F	-ntor k	are and on line (	15					0.		
	e. Add lines 9a, 9b, 9c and 9d. E	Intern	iere and on line	10				Γ	9e.		00
10.	Adjusted Gross Income from yo	our U.S	S. Forms 1040, 1	040A, 10	040EZ or 10	40NR (see ins	tructions)	10.			00
11	Additional from Cohodula 1 line 0	A 44 a	ah Cahadula 1					11			
11.	Additions from Schedule 1, line 9	. Alla	ch Schedule 1					11.			00
12.	Total. Add lines 10 and 11							12.			00
12	Subtractions from Schedule 1, lin	o 07	Attach Schodul	o 1				12			00
13.	Subractions from Schedule 1, III	C 21.	Adach Schedul	e I				13.			
14.	Income subject to tax. Subtract	line 1	3 from line 12. If	line 13 i	s greater the	an line 12, ente	er "0"	14.			00
15	Exemption allowance. Enter am	ount f	rom line Oo or Sc	bodulo	IR line 10			15.			00
15.		IOUIILI		inequie i	NIX, III e 19.			13.			
16.	Taxable income. Subtract line 15	5 from	line 14. If line 1	5 is great	ter than line	14, enter "0"		16.			00
17	<b>Tax.</b> Multiply line 16 by 4.25% (0.	0425)						17.			00
	REFUNDABLE CREDITS	.0423)				AMOUNT		17. L		CREDIT	1001
18.	Income Tax Imposed by governm							Γ			$\square$
	Attach a copy of the return (see in		,		8a.		00	18b.			00
19.	Michigan Historic Preservation Ta Small Business Investment Tax C				9a.		00	19b.			00
20.	Income Tax. Subtract the sum of	lines	18b and 19b fror	n line 17				Ē			
	If the sum of lines 18b and 19b is	great	er than line 17, e	nter "0".				20.			00

2010 IV	11-1040, Page 2 of 2	Filer's F	Full Social Security I	Number				
21.	Enter amount of Income Tax from lin							00
22.	Voluntary Contributions from Form 4					. 22.		00
23.	USE TAX. Use tax due on Internet, r Worksheet 1 (see instructions)				]	23.		00
24.	Total Tax Liability. Add lines 21, 22	and 23			24.			00
REFU	INDABLE CREDITS AND PAYM	ENTS						
25.	Property Tax Credit. Attach MI-104	40CR or MI-1040CR-2				25.		00
26.	Farmland Preservation Tax Credit	Attach MI-1040CR-5				26.		00
27.	a. Federal Earned Income Tax Credi	t	27a.		00			
	b. Michigan Earned Income Tax Cree	dit. Multiply line 27a by	6% (0.06)			27b		00
28.	Michigan Historic Preservation Tax C	Credit (refundable). Atta	ich Form 3581…			28		00
29.	Michigan tax withheld from Schedule	e W, line 7. Attach Sch	edule W (do not	submit W-2s)		29		00
30.	Estimated tax, extension payments a	and 2015 credit forward			]	30.		00
31.	Total refundable credits and paymen	ts. Add lines 25, 26, 27	b, 28, 29 and 30.		31.			00
	IND OR TAX DUE				ī			
32.	If line 31 is less than line 24, subtract Include interest and p		pplicable (see ins	tr.) YOU OWE	32.			00
33.	Overpayment. If line 31 is greater the	nan line 24, subtract line	e 24 from line 31.		33.			00
34.	Credit Forward. Amount of line 33 to	o be credited to your 20	17 estimated tax	for your 2017 tax	return	34.		00
35.	Subtract line 34 from line 33			REFUND	35.			00
DIRE		a. Routing Transit N	umber	b. Account Num	iber	c.	Type of Account	
	sit your refund directly to your financial tion! See instructions and complete nd c.					1. Ch	ecking 2. Sa	vings
	eased Taxpayer. If Filer and/or Spouse R DATE OF DEATH ONLY. Example:						under penalty of perjur which I have any knowle	
Filer		Spouse _	_	Preparer's P	TIN, FEIN	I or SSN		
	ayer Certification. I declare under p tachments is true and complete to the best		nformation in this ret	urn Preparer's N	lame (prin	t or type)		
Filer's Signature			Date	Preparer's B	usiness N	lame, Address and	d Telephone Number	
Spouse's Signature			Date		-			
	By checking this box, I authorize Tree	asury to discuss my ret	urn with my prepa	arer.				

Refund, credit, or zero returns. Mail your return to: Michigan Department of Treasury, Lansing, MI 48956 Pay amount on line 32. Mail your check and return to: Michigan Department of Treasury, Lansing, MI 48929

Make your check payable to "State of Michigan." Print the last four digits of your Social Security number and "2016 Income Tax" on the front of your check. If paying on behalf of another taxpayer, write the filer's name and the last four digits of the filer's Social Security number on the check. Do not staple your check to the return. You can pay electronically using Michigan's e-Payments service. Keep a copy of your return and supporting schedules for six years. For more information and to check your refund status, have a copy of your MI-1040 available when you visit www.michigan.gov/iit.

### 2016 MICHIGAN Withholding Tax Schedule

Issued under authority of Public Act 281 of 1967, as amended.

Type or print in blue or black ink. Print numbers like this: O/23456789 - NOT like this:  $\emptyset$  1 4 7

Attachment 13

**INSTRUCTIONS:** If you had Michigan income tax withheld in 2016, you must complete a *Withholding Tax Schedule* (Schedule W) to claim the withholding on your *Individual Income Tax Return* (MI-1040, line 29). Report military pay in Table 1 and military retirement benefits and taxable railroad retirement benefits in Table 2 even if no Michigan tax was withheld. Attach your completed Schedule W to Form MI-1040 or MI-1040X-12 where applicable. See complete instructions on page 2 of this form. If you need additional space, attach another Schedule W.

1. Filer's First Name	M.I.	Last Name	2. Filer's Full Social Security No. (Example: 123-45-6789)
If a Joint Return, Spouse's First Name	M.I.	Last Name	3. Spouse's Full Social Security No. (Example: 123-45-6789)

#### TABLE 1: MICHIGAN TAX WITHHELD OR MILITARY PAY REPORTED ON W-2, W-2G or CORRECTED W-2 FORMS

A	В	С	D	E
Enter "X" for: Filer or Spouse	Employer's identification number (Example: 38-1234567)	Box c — Employer's name	Box 1 — Wages, tips, other compensation	Box 17 — Michigan income tax withheld
			00	00
			00	00
			00	00
			00	00
			00	00
			00	00
Enter Table	1 Subtotal from additional Sche	dule W forms (if applicable)		00
4. SUB	TOTAL. Enter total of Table 1, c	olumn E		00

### TABLE 2: MICHIGAN TAX WITHHELD OR MILITARY RETIREMENT BENEFITS AND RAILROAD RETIREMENT BENEFITS REPORTED ON 1099 FORMS

Α	В	С	D	E
Enter "X" for: Filer or Spouse	Payer's federal identification number (Example: 38-1234567)	Payer's name	Taxable pension distribution, misc. income, etc. (see inst.)	Michigan income tax withheld
			0	00
			0	00
			0	00
			0	
			0	00
			0	00
Enter Table	2 Subtotal from additional Sche	dule W forms (if applicable)		00
5. SUB	TOTAL. Enter total of Table 2, c	olumn E		. 00

#### TABLE 3: MICHIGAN FLOW-THROUGH WITHHOLDING

Α	В	С
Payer's federal identification number (Example: 38-1234567)	Payer's name	Michigan flow-through withholding tax withheld
		00
		00
		00
		00
		00
		00
Enter Table 3 Subtotal from ad	ditional Schedule W forms (if applicable)	00
6. SUBTOTAL. Enter total	l of Table 3, column C	6. 00
	and 6. Enter here and carry to MI-1040, line 29 apply, only submit page 1 of the Schedule W with your return.	7. 00

### Instructions for Schedule W Withholding Tax Schedule

Schedule W is designed to report State of Michigan income tax withholding. Schedule W enables us to process your individual income tax return more efficiently.

Attach the completed Schedule W to your return. An attachment number is listed in the upper right corner to help you assemble your forms in the correct order behind your *Individual Income Tax Return* (MI-1040).

# If a *Schedule W* is not attached when required, the processing of your return will be delayed. Do not submit W-2 and/or 1099 forms with your return.

If you are filing Form MI-1040X-12 because you received a corrected W-2 you must complete a Schedule W. Keep copies of your W-2s with your tax records for six years and have them available if requested by the Department of Treasury.

**Michigan Residents.** If you paid income tax to a governmental unit outside of Michigan, see instructions for MI-1040, line 18.

**Flow-Through Withholding.** Complete Table 3 and report Michigan flow-through withholding on MI-1040, line 29. Do not claim flow-through withholding as an estimated payment.

#### **Completing the Withholding Tables**

Lines not listed are explained on the form.

Complete the withholding tables using information from your W-2, 1099 and MI-4919 forms, and any other documents that report Michigan tax withheld. If you need additional space, attach another Schedule W.

**Table 1 Column D:** Enter wages, tips, and other compensation from W-2 forms from which Michigan tax was withheld. *Exception:* Enter military pay even if no Michigan tax was withheld.

**Table 2 Column D:** Enter unemployment compensation, taxable pension from federal return, and any other taxable income from any 1099 forms from which Michigan tax was withheld. *Exception:* Enter military retirement benefits and railroad retirement benefits from 1099-R, RRB-1099 and/or RRB-1099-R forms, even if no Michigan tax was withheld.

**Table 3:** Report Michigan flow-through information provided to you by the flow-through entity. *This form may be filed without page 2 if you are not claiming Flow-Through Withholding in Table 3*. If only page 1 needs to be filed, add lines 4 and 5 and carry the total to Form MI-1040, line 29.

**Line 7: Total.** Enter total of line 4 from Table 1, line 5 from Table 2, and line 6 from Table 3 and carry total to Form MI-1040, line 29.

Issued under authority of Public Act 281 of 1967, as amended.

Type or print in blue or black ink. Print numbers like this: 0/23456789 - NOT like this:  $\emptyset$  1 4 7

Attachment 01

Attach	to	Form	MI-1040.	

Filer's First Name	M.I.	Last Name	Filer's Full Social Security No. (Example: 123-45-6789)

### Additions to Income (all entries must be positive numbers)

1.	Gross interest and dividends from obligations issued by states (other than Michigan) or their political subdivisions	1.	00	0
2.	Deduction for taxes on, or measured by, income including self-employment tax taken on your federal return (see instructions)	2.	oc	0
3.	Gains from Michigan column of MI-1040D and MI-4797	3.	oc	0
4.	Losses attributable to other states (see instructions)	4.	oc	0
5.	Net loss from federal column of your Michigan MI-1040D or MI-4797	5.	00	0
6.	Oil, gas, and nonferrous metallic mineral expenses deducted to arrive at Adjusted Gross Income (AGI)	6.	00	0
7.	Federal Net Operating Loss deduction	7.	00	0
8.	Other (see instructions). Describe:	8.	oc	0
9.	Total additions. Add lines 1 through 8. Enter here and on MI-1040, line 11	9.		0

Filer	s First Name	M.I.	Last Name	Filer's Full Soc	ial Securi	ty No. (Example: 123-45-6789)	
Sub	tractions from Income (all						
			s must be positive numbers)			I	
			s and other U.S. obligations included in MI-10 00		10.		00
11.			from military retirement benefits due to servic onal Guard, or taxable railroad retirement ben		11.		00
12.	Gains from federal column of M	lichig	an MI-1040D and MI-4797		12.		00
13.	Income attributable to another	state.	Explain type and source:		13.		00
14.	Taxable Social Security benefit	s or r	nilitary pay (not retirement) included on MI-10	40, line 10	14.		00
			Renaissance Zone (see instructions).		15.		00
16.			refunds received in 2016 and included		16.		00
17.	Michigan Education Savings P	rogra	m and MI 529 Advisor Plan		17.		00
18.	Michigan Education Trust				18.		00
			nerals income included in AGI		19.		00
20.			mpted under a State/Tribal tax agreement or Bulletin 1988-47		20.		00
21.	Michigan Net Operating Loss D	educ	tion		21.		00
22.	Miscellaneous subtractions (se	e inst	ructions). Describe:		22.		00

# **Deduction Based on Year of Birth**

23.

24.

25.

26.

Complete this section if you are eligible to claim the Michigan Standard Deduction, the deduction for retirement benefits or the deduction for senior investment income on lines 24, 25 or 26. If you complete line 24, 25 or 26, lines 23A through 23F must be completed for you and your spouse, if married.

NOTI

E: See instructions be	efore continuing wi	th this section.						
	FILER		SPOUSE					
Α.	B. Age	C.		D.	E. A	lge	F.	
Year of Birth (19xx)	(as of 12-31-2016)	Check if SSA Exempt		Year of Birth (19xx)	(as of 12-	31-2016)	Check if SSA Exe	mpt
Michigan Standard I (if married) was born ( age 67 on or before D			00					
Retirement benefits. Pension Schedule. A				-	25.			00
Dividend/interest/capi limited to \$11,115 for s any deduction for retir	single or married filir	ng separately filers and	d \$2	22,229 for joint filers, I	ess			00
Check this box if vo	ou are the unremarried	surviving spouse claimin	ia a	dividend, interest or cap	ital			

00

gains deduction for someone born before 1946 who was at least age 65 at the time of death.

27. Total subtractions. Add lines 10 through 26. Enter here and on MI-1040, line 13..... 27.

Issued under authority of Public Act 281 of 1967, as amended.

Type or print in blue or black ink. Print numbers like this: 0/23456789 - NOT like this:  $\emptyset$  1 4 7

Attachment 01

Attach	to	Form	MI-1040.	

Filer's First Name	M.I.	Last Name	Filer's Full Social Security No. (Example: 123-45-6789)

### Additions to Income (all entries must be positive numbers)

1.	Gross interest and dividends from obligations issued by states (other than Michigan) or their political subdivisions	1.	00	0
2.	Deduction for taxes on, or measured by, income including self-employment tax taken on your federal return (see instructions)	2.	oc	0
3.	Gains from Michigan column of MI-1040D and MI-4797	3.	oc	0
4.	Losses attributable to other states (see instructions)	4.	oc	0
5.	Net loss from federal column of your Michigan MI-1040D or MI-4797	5.	00	0
6.	Oil, gas, and nonferrous metallic mineral expenses deducted to arrive at Adjusted Gross Income (AGI)	6.	00	0
7.	Federal Net Operating Loss deduction	7.	00	0
8.	Other (see instructions). Describe:	8.	oc	0
9.	Total additions. Add lines 1 through 8. Enter here and on MI-1040, line 11	9.		0

Filer	s First Name	M.I.	Last Name	Filer's Full Soc	ial Securi	ty No. (Example: 123-45-6789)	
Sub	tractions from Income (all						
			s must be positive numbers)			I	
			s and other U.S. obligations included in MI-10 00		10.		00
11.			from military retirement benefits due to servic onal Guard, or taxable railroad retirement ben		11.		00
12.	Gains from federal column of M	lichig	an MI-1040D and MI-4797		12.		00
13.	Income attributable to another	state.	Explain type and source:		13.		00
14.	Taxable Social Security benefit	s or r	nilitary pay (not retirement) included on MI-10	40, line 10	14.		00
			Renaissance Zone (see instructions).		15.		00
16.			refunds received in 2016 and included		16.		00
17.	Michigan Education Savings P	rogra	m and MI 529 Advisor Plan		17.		00
18.	Michigan Education Trust				18.		00
			nerals income included in AGI		19.		00
20.			mpted under a State/Tribal tax agreement or Bulletin 1988-47		20.		00
21.	Michigan Net Operating Loss D	educ	tion		21.		00
22.	Miscellaneous subtractions (se	e inst	ructions). Describe:		22.		00

# **Deduction Based on Year of Birth**

23.

24.

25.

26.

Complete this section if you are eligible to claim the Michigan Standard Deduction, the deduction for retirement benefits or the deduction for senior investment income on lines 24, 25 or 26. If you complete line 24, 25 or 26, lines 23A through 23F must be completed for you and your spouse, if married.

NOTI

E: See instructions be	efore continuing wi	th this section.						
	FILER		SPOUSE					
Α.	B. Age	C.		D.	E. A	lge	F.	
Year of Birth (19xx)	(as of 12-31-2016)	Check if SSA Exempt		Year of Birth (19xx)	(as of 12-	31-2016)	Check if SSA Exe	mpt
Michigan Standard I (if married) was born ( age 67 on or before D			00					
Retirement benefits. Pension Schedule. A				-	25.			00
Dividend/interest/capi limited to \$11,115 for s any deduction for retir	single or married filir	ng separately filers and	d \$2	22,229 for joint filers, I	ess			00
Check this box if vo	ou are the unremarried	surviving spouse claimin	ia a	dividend, interest or cap	ital			

00

gains deduction for someone born before 1946 who was at least age 65 at the time of death.

27. Total subtractions. Add lines 10 through 26. Enter here and on MI-1040, line 13..... 27.

Attachment 05

# 2016 MICHIGAN Homestead Property Tax Credit Claim MI-1040CR


Type or print in blue or black ink. Print numbers like this: 0/23456789 - NOT like this:  $\emptyset$  1 4 7

1. Filer's First Name	M.I.	Last Name				2. Filer's Full Social S	ecurity No. (Example: 123-45-6789)
If a Joint Return, Spouse's First Name		Last Name					_
· · · · · · · · · · · · · · · · · · ·						3. Spouse's Full Socia	al Security No. (Example: 123-45-6789)
Home Address (Number, Street, P.O. Bo	x). If using	a P.O. Box, you must co	omplete line	45.		1	
City of Town			State	ZIP Code		4. Seheel District Cod	e (E digita, ese page 60)
City or Town			State	ZIP Code		4. School District Cod	e (5 digits - see page 60)
5. Check the box(es) for which ye	ou or you	r spouse qualify (e	xcluding	dependen	ts). If you	qualify for both, se	ee instructions.
a. Age 65 or older; or an who was 65 or older at			erson	b. [		blind, hemiplegic, and permanently	paraplegic, quadriplegic, or disabled.
6. 2016 FILING STATUS: Check one.		RESIDENCY STA	ATUS:			ecked box "c," enter dat es as MM-DD-YYYY (E)	es of Michigan residency in 2016. kample: 04-15-2016).
a. Single		Resident			FILER SPOUSE		
b. Married filing jointly	b.	Nonresident		FROM:		2016	<u> </u>
c. Married filing separately (Attach Form 5049)	c.	Part-Year Resident *		TO:		2016	
8. Homestead Status Check here if the taxable va	2					<b>U U</b>	your assessor.
<ol> <li>Homeowners: Enter the 2 check box 8 above and y Farmers: enter the taxable</li> </ol>	our taxa	ble value is great	er than \$	135,000,	STOP; y	ou are not eligible	

10.	Property Taxes levied on your home for 2016 (see instructions) or amount from line 51, 56 and/or 57	10.	 00
11.	Renters: Enter rent you paid for 2016 from line 53 and/or 55    11.    00		
12.	Multiply line 11 by 20% (0.20)	12.	00
13.	Total. Add lines 10 and 12	13.	00

TOTAL HOUSEHOLD RESOURCES. If filing a joint return, include income from both spouses. If married filing separately, you must attach Form 5049 available on Treasury's Web site.

14.	Wages, salaries, tips, sick, strike		[]		21. Social Security, SSI, and/or
	and SUB pay, etc	14.		00	railroad retirement benefits
15.	All interest and dividend income (including nontaxable interest)	15.		00	22. Child support and foster parent payments
16.	Net business income (including net farm income). If negative enter "0"	16.		00	23. Unemployment compensation.
17.	Net royalty or rent income. If negative enter "0"	17.		00	24. Gifts or expenses paid on your behalf
18.	Retirement pension, annuity, and IRA benefits.	18.		00	25. Other nontaxable income Describe:
19.	Capital gains less capital losses, (see instructions).	19.		00	26. Workers'/veterans' disability compensation/pension benefits
20.	Alimony and other taxable income Describe:	20.		00	27. FIP and other MDHHS benefits (Do not include food assistance)



28. SUBTOTAL. Add lines 14 through 27 ......SUBTOTAL

Continue on page 2. This form cannot be processed if pages 2 and 3 are not completed and attached. Filer's Full Social Security Number

29.	Enter subtotal from line 28			29.		00
30.		30.	00			·
31.	Medical insurance/HMO premiums you paid for you and your family (see instructions)	31.	00			
32.	Add lines 30 and 31			32.		00
33.	TOTAL HOUSEHOLD RESOURCES. Subtract line 32 from line 29. If more than \$50,000, STOP; you are not eligible for this credit			33.		00
34.	Multiply line 33 by 3.5% (0.035) or by the percent in Table 2 (see instruct	ctions	s). If negative, enter "0".	34.		00
35.	Subtract line 34 from line 13 and enter the amount here. If line 34 is mo and <b>STOP</b> ; you are not eligible for this credit			35.		00
PAR	T 1: ALLOWABLE COMPUTATION Complete one of the section	ions	below, either A, B, or C	c (see	e instructions).	
SEC	TION A: SENIOR CLAIMANTS (if you checked only box 5a)					
36.	Enter amount from line 35			36.		00
37.	Percentage from Table A (see instructions) that applies to the amount on line 33		%			· · · ·

38. Multiply line 36 by line 37. Enter amount here and on line 42 (maximum \$1,200)...... 38.

### SECTION B: DISABLED CLAIMANTS (if you checked only box 5b, or both boxes 5a and 5b)

39.	Enter amount from line 35 here and on line 42 (maximum \$1,200)	39.		00
			L	

### SECTION C: ALL OTHER CLAIMANTS (if you did not check box 5a or 5b)

40.	Enter amount from line 35.	40.	00
41.	Multiply amount on line 40 by 60% (0.60). Enter amount here and on line 42 (maximum \$1,200)	41.	00

### PART 2: PROPERTY TAX CREDIT CALCULATION All filers must complete this section.

42.	Enter amount from line 38, 39 or 41, or from Worksheet 3 (see instructions) for <b>FIP/MDHHS</b> recipients.	42.	00	
43.	Percentage from Table B (see instructions) that applies to the amount on line 33			_
	<b>PROPERTY TAX CREDIT.</b> Multiply amount on line 42 by percentage on line 43. Enter amount here and if you file an MI-1040, carry this amount to MI-1040, line 25	44.	00	]

**NOTE: Seniors who pay rent (including rent paid to adult care facilities):** Complete Worksheet 4 in the MI-1040 book and enter amount from worksheet on line 44 (maximum \$1,200).

00

Filer's Full Social Security Number

# **PART 3: HOMEOWNERS WHO MOVED IN 2016.** Report on lines 45 and 46 the addresses of the homesteads for which you are claiming a credit. Homesteads with a taxable value greater than \$135,000 are not eligible for this credit

are claiming a credit. Homesteads with								
45. Address where you lived on December 31, 20	16, if different than rep	orted on line '	1 (Number, Str	eet, City, S	itate, ZIP C	ode).	Taxable Value	
46. Address of homestead sold (moved from) during 2016 (Number, Street, City, State, ZIP Code).							Taxable Value	
						HO	MESTEAD	
Homeowners who moved during 2016	6, complete lines	47 throug	jh 51.			A. Moved Into	B. Moved	From
47. Number of days occupied (total car								
48. Divide line 47 by 366 and enter per	•						%	%
49. Property taxes levied for calendar	•							
50. Prorated property taxes. Multiply	• •	-						
51. Taxes eligible for credit. Add line PART 4: RENTERS	e 50, columns A ai	Id B. Ente	r nere and	on line 1	0	5	51.	00
52. A		В			с	D	E	
Address of Homestead You Rented	Lan		e and Addres		# Months	Monthly		
(Number, Street, Apt. #, City, State, ZIP Cod		City, State and		5	Rented	Rent	Total Rent	Paid
53. Total rent you paid (not more than 1	2 months) Add tot	al ront for a	ach pariod	Entor ho	ro and or	L	53.	00
PART 5: ALTERNATE HOUSING FA			-					
<ul> <li>55. Enter the total rent you paid in 2016 amounts paid on your behalf by a g</li> <li>56. If you checked box 54b, multiply li</li> <li>57. Special Housing: If you lived in c (see instructions).</li> <li>a. Cooperative Housing</li> <li>d. Adult Foster Care Home Enter your prorated share of taxes</li> <li>58. Name and Address (including City, State and State Stat</li></ul>	overnment agency ine 55 by 10% (0. one of these types b Home e Paid F s from the type of	10) (see in of facilities for the Ag Room and facility che	structions). s for all or p ed Board cked on lin	Enter h part of 20 c e 57 her	ere and 016, cheo ] Nursin e and on	on line 10 5 ok the appropria ng Home n line 10 5		00
DIRECT DEPOSIT	a. Routing Transi	it Numbor	h	Account N	lumbor		c. Type of Account	
Deposit your refund directly to your financial			U.	Account				Savings
institution! See instructions and complete parts a, b and c.								ournigo
Deceased Taxpayer. If Filer and/or Spouse	died after December 3	1, 2015, ente	r dates below.	Prepar	er Certif	ication. I declard	e under penalty of pe	erjury that
ENTER DATE OF DEATH ONLY. Example: 04	4-15-2016 (MM-DD-YY	YY)					f which I have any kno	owledge.
Filer — —	Spouse –			Preparer	's PTIN, FE	EIN or SSN		
I				December	la Niama (n			
Taxpayer Certification. I declare under per and attachments is true and complete to the best o		information i	n this return	Preparer	s Name (p	rint or type)		
Filer's Signature	n my knowledge.	Date		Preparer	's Business	s Name, Address ar	nd Telephone Numbe	r
-								
Spouse's Signature		Date		1				
By checking this box, I authorize Treas	sury to discuss my r	eturn with m	y preparer.					

If you are also filing Form MI-1040, attach this form behind it. If not, mail this form to: Michigan Department of Treasury, Lansing, MI 48956

Attachment 05

# 2016 MICHIGAN Homestead Property Tax Credit Claim MI-1040CR

Type or print in blue or black ink. Print numbers like this: 0/23456789 - NOT like this: Ø 1 4 7

1. Filer's First Name	M.I.	Last Name				2. Filer's Full Social Se	ecurity N	o. (Example: 123-45-6789)	)
If a Joint Return, Spouse's First Name	M.I.	Last Name							
						3. Spouse's Full Socia	I Securit	y No. (Example: 123-45-67	89)
Home Address (Number, Street, P.O. Bo	x). If using a	a P.O. Box, you must co	omplete line	45.		]			
City or Town			State	ZIP Code		4. School District Code	o (5 diaite	s - see page 60)	
			Oluce				o digiti	0 000 page 00)	
5. Check the box(es) for which y	ou or you	r spouse qualify (e	xcluding	dependen	ts). If you	qualify for both, se	e instru	uctions.	
a. Age 65 or older; or an who was 65 or older a			erson	b. 🗌		blind, hemiplegic, p and permanently of	•	egic, quadriplegic, or d.	
6. 2016 FILING STATUS: Check one.		RESIDENCY STA	TUS:			ecked box "c," enter date es as MM-DD-YYYY (Ex		higan residency in 2016. 4-15-2016).	
a. Single	a. 🔄 F	Resident				FILER		SPOUSE	
b. Married filing jointly	b. 🗌 I	Nonresident		FROM:		<u> </u>			;
c. Married filing separately (Attach Form 5049)	c. 🕅 I	Part-Year Resident *		TO:		2016			;
8. Homestead Status									
Check here if the taxable va	alue of you	ir homestead include	es unoccu	pied farmla	and classif	ied as agricultural by	your as	sessor.	
<ul> <li>9. Homeowners: Enter the 2016 taxable value of your homestead (see instructions). If you did not check box 8 above and your taxable value is greater than \$135,000, STOP; you are not eligible. Farmers: enter the taxable value of your homestead, including eligible unoccupied farmland</li></ul>									
10. Property Taxes levied on y	our hom	e for 2016 (see ins	structions	s) or amou	unt fro <u>m li</u>	ine 51, 56 and/or 5	<u>7</u> 10.		00
11. Renters: Enter rent you p	aid for 20	16 from line 53 ar	nd/or 55 .		11.		0	[]	

12. Multiply line 11 by 20% (0.20)..... 12.

If married filing separately, you must attach Form 5049 available on Treasury's Web site.

14.	Wages, salaries, tips, sick, strike and SUB pay, etc	14.	00	21. Social Security, SSI, and/or railroad retirement benefits
15.	All interest and dividend income (including nontaxable interest)	15.	00	22. Child support and foster parent payments
16.	Net business income (including net farm income). If negative enter "0"	16.	00	23. Unemployment compensation
17.	Net royalty or rent income. If negative enter "0"	17.	00	24. Gifts or expenses paid on your behalf
18.	Retirement pension, annuity, and IRA benefits.	18.	00	25. Other nontaxable income Describe:
19.	Capital gains less capital losses, (see instructions).	19.	00	26. Workers'/veterans' disability compensation/pension benefits
20.	Alimony and other taxable income Describe:	20.	00	27. FIP and other MDHHS benefits (Do not include food assistance)

21.	 00
22.	00
23.	00
24.	00
25.	 00
26.	 00
27.	00
28.	00

00

00

28. SUBTOTAL. Add lines 14 through 27 ......SUBTOTAL

Continue on page 2. This form cannot be processed if pages 2 and 3 are not completed and attached.

Filer's Full Social Security Number

29.	Enter subtotal from line 28			29.		00
30.		30.	00			·
31.	Medical insurance/HMO premiums you paid for you and your family (see instructions)	31.	00			
32.	Add lines 30 and 31			32.		00
33.	TOTAL HOUSEHOLD RESOURCES. Subtract line 32 from line 29. If more than \$50,000, STOP; you are not eligible for this credit			33.		00
34.	Multiply line 33 by 3.5% (0.035) or by the percent in Table 2 (see instruct	ctions	s). If negative, enter "0".	34.		00
35.	Subtract line 34 from line 13 and enter the amount here. If line 34 is mo and <b>STOP</b> ; you are not eligible for this credit			35.		00
PAR	T 1: ALLOWABLE COMPUTATION Complete one of the section	ions	below, either A, B, or C	c (see	e instructions).	
SEC	TION A: SENIOR CLAIMANTS (if you checked only box 5a)					
36.	Enter amount from line 35			36.		00
37.	Percentage from Table A (see instructions) that applies to the amount on line 33		%			· · · ·

38. Multiply line 36 by line 37. Enter amount here and on line 42 (maximum \$1,200)...... 38.

### SECTION B: DISABLED CLAIMANTS (if you checked only box 5b, or both boxes 5a and 5b)

39.	Enter amount from line 35 here and on line 42 (maximum \$1,200)	39.		00
			L	

### SECTION C: ALL OTHER CLAIMANTS (if you did not check box 5a or 5b)

40.	Enter amount from line 35.	40.	00
41.	Multiply amount on line 40 by 60% (0.60). Enter amount here and on line 42 (maximum \$1,200)	41.	00

### PART 2: PROPERTY TAX CREDIT CALCULATION All filers must complete this section.

42.	Enter amount from line 38, 39 or 41, or from Worksheet 3 (see instructions) for <b>FIP/MDHHS</b> recipients.	42.	00	
43.	Percentage from Table B (see instructions) that applies to the amount on line 33			_
	<b>PROPERTY TAX CREDIT.</b> Multiply amount on line 42 by percentage on line 43. Enter amount here and if you file an MI-1040, carry this amount to MI-1040, line 25	44.	00	]

**NOTE: Seniors who pay rent (including rent paid to adult care facilities):** Complete Worksheet 4 in the MI-1040 book and enter amount from worksheet on line 44 (maximum \$1,200).

00

Filer's Full Social Security Number

# **PART 3: HOMEOWNERS WHO MOVED IN 2016.** Report on lines 45 and 46 the addresses of the homesteads for which you are claiming a credit. Homesteads with a taxable value greater than \$135,000 are not eligible for this credit

are claiming a credit. Homesteads with								
45. Address where you lived on December 31, 20	16, if different than rep	orted on line '	1 (Number, Str	eet, City, S	itate, ZIP C	ode).	Taxable Value	
46. Address of homestead sold (moved from) during 2016 (Number, Street, City, State, ZIP Code).								
						HO	MESTEAD	
Homeowners who moved during 2016	6, complete lines	47 throug	jh 51.			A. Moved Into	B. Moved	From
47. Number of days occupied (total car								
48. Divide line 47 by 366 and enter percentage here 9								%
49. Property taxes levied for calendar	•							
50. Prorated property taxes. Multiply	• •	-						
51. Taxes eligible for credit. Add line PART 4: RENTERS	e 50, columns A ai	Id B. Ente	r nere and	on line 1	0	5	51.	00
52. A		В			с	D	E	
Address of Homestead You Rented	Lan		e and Addres		# Months	Monthly		
(Number, Street, Apt. #, City, State, ZIP Cod		City, State and		5	Rented	Rent	Total Rent	Paid
53. Total rent you paid (not more than 1	2 months) Add tot	al ront for a	ach pariod	Entor ho	ro and or	L	53.	00
PART 5: ALTERNATE HOUSING FA			-					
<ul> <li>55. Enter the total rent you paid in 2016 amounts paid on your behalf by a g</li> <li>56. If you checked box 54b, multiply li</li> <li>57. Special Housing: If you lived in c (see instructions).</li> <li>a. Cooperative Housing</li> <li>d. Adult Foster Care Home Enter your prorated share of taxes</li> <li>58. Name and Address (including City, State and State Stat</li></ul>	overnment agency ine 55 by 10% (0. one of these types b Home e Paid F s from the type of	10) (see in of facilities for the Ag Room and facility che	structions). s for all or p ed Board cked on lin	Enter h part of 20 c e 57 her	ere and 016, cheo ] Nursin e and on	on line 10 5 ok the appropria ng Home n line 10 5		00
DIRECT DEPOSIT	a. Routing Transi	it Numbor	h	Account N	lumbor		c. Type of Account	
Deposit your refund directly to your financial			U.	Account				Savings
institution! See instructions and complete parts a, b and c.								ournigo
Deceased Taxpayer. If Filer and/or Spouse	died after December 3	1, 2015, ente	r dates below.	Prepar	er Certif	ication. I declard	e under penalty of pe	erjury that
ENTER DATE OF DEATH ONLY. Example: 04	4-15-2016 (MM-DD-YY	YY)					f which I have any kno	owledge.
Filer — —	Spouse –			Preparer	's PTIN, FE	EIN or SSN		
I				Deserves	la Niama (n			
Taxpayer Certification. I declare under per and attachments is true and complete to the best o		information i	n this return	Preparer	s Name (p	rint or type)		
Filer's Signature	n my knowledge.	Date		Preparer	's Business	s Name, Address ar	nd Telephone Numbe	r
-								
Spouse's Signature		Date		1				
By checking this box, I authorize Treas	sury to discuss my r	eturn with m	y preparer.					

If you are also filing Form MI-1040, attach this form behind it. If not, mail this form to: Michigan Department of Treasury, Lansing, MI 48956

# 2016 MICHIGAN Nonresident and Part-Year Resident Schedule

Issued under authority of Public Act 281 of 1967, as amended.

Type or print in blue or black ink. Print numbers like this: O123456789 - NOT like this: Ø 1 4 7

Attach to Form MI-1040. Read all instructions before completing this form.

### Attachment 02

1. Filer's First Name	M.I.	Last Name	2. Filer's Full Social Security No. (Example: 123-45-6789)
If a Joint Return, Spouse's First Name	M.I.	Last Name	3. Spouse's Full Social Security No. (Example: 123-45-6789)
4			

#### 4. 2016 RESIDENCY STATUS: \*Dates of Michigan residency in 2016 (Enter dates as MM-DD-YYYY, Example: 04-15-2016) Check all that apply. FILER SPOUSE Nonresident a. -- 2016 - 2016 FROM: b. Part-Year Resident of Michigan. - 2016 - 2016 TO: Enter dates of Michigan residency in 2016\*

Incor	ne Allocation	A. Total Income	B. Michigan Income	C. Other State(s) Income
5.	Wages, salaries, other payments (tips, etc.)	OC	00	00
6.	Interest and dividends	00	00	00
7.	Business and farm income (attach U.S. Schedules C and F)		00	00
8.	Gains/losses from MI-1040D or U.S. S <i>chedule D</i> , and/or MI-4797 or U.S Form 4797		00	00
9.	Income reported on U.S. <i>Schedule E</i> (attach U.S. <i>Schedule E</i> and supporting statements)		00	00
10.	Pensions, IRA distributions, annuities and Social Security (see Form 4884)	00	00	00
11.	Other (see instructions)	00	00	00
12.	Total income. Add lines 5 through 11	00	00	00
13.	Enter the total adjustments from U.S. Form 1040 or 1040A. Describe:	00	00	00
14.	Subtract line 13 from line 12. The amount in column A should equal MI-1040, line 10. Enter amount in column C on Schedule 1, line 13 or, if a negative amount, enter as a positive amount on Schedule 1, line 4.	00	00	00

### Exemption Allowance (If one spouse is a full-year resident, and the other is not, see instructions.)

15.	Enter amount from MI-1040, line 9e		1
16.	Enter Michigan source income from line 14, column B 16.	00	
17.	Enter total income from line 14, column A 17.	00	
18.	Divide line 16 by line 17 (if line 16 is greater than line 17, enter 100%)		1
19.	If both spouses are part-year or nonresidents, multiply line 15 by the p here and on MI-1040, line 15. If one spouse is a full-year resident, con here and on MI-1040, line 15.	mplete Worksheet 5 and enter	1



18.	%
19.	00

# Schedule NR

# Instructions for Schedule NR, Nonresident and Part-Year Resident Schedule

Part-year and nonresidents must pay income tax to Michigan on all income earned in Michigan or attributable to Michigan. List each type of income on Schedule NR and determine how much is attributable to Michigan. Each line in column A should equal the amount reported on your federal return to the extent included in the adjusted gross income (AGI). Enter income attributable to Michigan in column B and the rest in column C. The column C total on line 14 is the amount you may subtract from AGI.

The following definitions may help you determine Michigan income (column B): (1) <u>Allocate</u>: To assign or distribute to one state. (2) <u>Apportion</u>: To divide or share between two or more states. (3) <u>Attribute</u>: To assign income by use of allocation and/ or apportionment.

### **Income Allocation**

Line 5: Wages, salaries, tips, etc.

**Example:** You reported \$50,000 in wages on your U.S. Form *1040*. Of this, \$30,000 was earned in Michigan. Enter \$50,000 in column A, \$30,000 in column B, and \$20,000 in column C.

- Column B: Part-year residents enter salaries and wages received for the period you were a Michigan resident plus any wages earned in Michigan after your residency changed. Nonresidents enter salaries and wages earned in Michigan. Non-qualified stock options earned in Michigan are allocated to Michigan.
- Column C: Residents of reciprocal states enter all wages earned in Michigan plus wages earned in another state. See "Reciprocal States" in instructions.

**Line 6:** Nonbusiness interest and dividend income is attributable to the state of residence when received.

• Column B: Enter the total interest and dividend income you received while a Michigan resident.

**Line 7:** Enter income from U.S. *Schedules C* and *F*. Allocate business or farm income, including interest and dividends, to the state where the business operates no matter where it is registered. If the business activity is in Michigan and in another state, use a *Schedule of Apportionment* (Form MI-1040H) to apportion this income. If you have income from more than one business, the income from each must be allocated and apportioned separately. Do this on a separate schedule, then enter the totals in columns B and C. Attach all schedules to your return and identify the state where the business or farm is located.

• Column B: Enter the business or farm income earned in Michigan.

Line 8: If you are allocating your income, complete an *Adjustments of Capital Gains and Losses* (Form MI-1040D) and/ or *Adjustments of Gains and Losses From Sales of Business Property* (Form MI-4797) to allocate gains/losses. Enter in column B the amount allocated to Michigan from MI-1040D, column G, line 12 (gains), or line 13 (losses). MI-4797 filers, include in column B the amount allocated to Michigan from column E, line 18b(2). If you are not allocating your income, enter in column 8A and 8B the gains/losses from the U.S. *Schedule D* or U.S. Form *4797*.

**Line 9:** Enter income from U.S. *Schedule E*. Allocate to Michigan net rents and royalties from real and tangible personal property located in Michigan. Allocate income or loss to the state where the business, estate, or trust operates, no matter where it is registered. If the business activity is in Michigan and in another state, use Form MI-1040H to apportion this income. Describe the business or property that is the source of the U.S. *Schedule E* income or loss and list the state where the income originates.

• Column B: Enter the share of U.S. *Schedule E* income attributable to Michigan.

**Line 10:** Pensions, annuities, IRA distributions, Social Security benefits, and income reported on Form 1099-R (e.g., deferred compensation) are allocated to the state where you were a resident when you received it.

• **Column B:** Enter pensions, annuities, and IRA distributions received as a Michigan resident here and on Form 4884. See Form 4884 and instructions.

Line 11: Enter other income subject to federal income tax, such as alimony, prizes, unemployment, state and local tax refunds, gambling winnings, or jury duty fees and identify the source. Except as noted below, this income is allocated to the state where you lived when you received it.

- Column B: Enter "other income" received while a Michigan resident. Nonresidents must include Michigan lottery winnings won after December 31, 1996, and winnings won from casinos or licensed horse tracks located in Michigan.
- Column C: Allocate a federal net operating loss (NOL) deduction entirely to Column C. If a Michigan NOL deduction is allowed, it will be taken on Schedule 1, line 21.

**Line 13:** Enter your total adjustments to income from U.S. Form *1040* or *1040A*. Allocate or apportion these items in the following ways:

- Contributions to IRAs, SEP, SIMPLE, and qualified plans are apportioned by the ratio of Michigan wages or self-employment income to total wages or self-employment income.
- Moving expenses are allocated to the state of destination. If you moved into Michigan, enter these expenses in column B. If you moved out of Michigan, enter these expenses in column C.
- The deduction for self-employment tax is apportioned by the ratio of self-employment earned in Michigan to total self-employment income.
- The deduction for self-employed health insurance and penalty for early withdrawal are allocated to the state where you lived when it was paid.
- Domestic production activities deductions and bonus depreciation are allocated or apportioned in the same manner as the income or loss of the related business activity. Describe these adjustments on the line given or attach a detailed schedule.
- Column B: Enter the amount of these adjustments allocated or apportioned to Michigan.

Line 14: Subtract line 13 from line 12 and enter totals in each column. The amount in column A should equal MI-1040, line 10. If the column C total is more than zero, enter it on Schedule 1, line 13. If the column C total is less than zero, enter it as a positive amount on Schedule 1, line 4. Out-of-state losses cannot reduce Michigan taxable income.

### **Exemption Allowance**

Use lines 15 through 19 to figure the prorated amount allowed for personal and dependent exemptions. **NOTE:** If one spouse was a full-year Michigan resident and the other a part-year or nonresident, and you are filing a joint return, complete Worksheet 5. Do not complete lines 15 through 18.

**NOTE:** Part-year residents of a renaissance zone must use Schedule NR to determine their subtraction. Enter total income in column A, income received as a nonresident of the zone in column B, and income received as a resident of the zone in column C. Enter the total from line 14, column C on Schedule 1, line 15. Full-year Michigan residents should not prorate their exemption allowance.

### Attach to Form MI-1040 and Schedule 1.

Issued under authority of Public Act 281 of 1967, as amended.

# 2016 MICHIGAN Pension Schedule (Form 4884)

If the filer and spouse (and deceased spouse from whom a surviving spouse is receiving benefits) were born after December 31, 1952, STOP; you are not entitled to a pension subtraction *unless* you have reached age 62 and receive Social Security exempt retirement benefits. Refer to the instructions for more details.

If the older of you or your spouse was born during the period January 1, 1946 through January 1, 1950, and reached age 67 on or before December 31, 2016, do not complete this form. Instead, complete Schedule 1, line 24.

Type or print in blue or black ink. Print numbers like this: 0/23456789 - NOT like this:  $\emptyset$  1 4 7

### Attachment 23

1. Filer's First Name	M.I.	Last Name	2. Filer's Full Social Security No. (Example: 123-45-6789)
If a Joint Return, Spouse's First Name	M.I.	Last Name	3. Spouse's Full Social Security No. (Example: 123-45-6789)

#### Failure to complete this form in its entirety will result in your pension subtraction being denied.

### PART 1: FILER'S AGE

 4. Primary Filer Year of Birth (ex. 19xx)
 5. If a Joint Return, Spouse Year of Birth (ex. 19xx)

#### If you are receiving retirement and pension benefits from a deceased spouse who was born prior to January 1, 1953, complete lines 6a through 6c.

6a. Deceased Spouse Name	6b. Deceased Spouse Full Social Security No.	6c. Deceased Spouse Year of Birth (ex. 19xx)

### PART 2: RETIREMENT AND PENSION BENEFITS (see instructions)

Do not enter Social Security, military or railroad retirement benefits here (see Schedule 1).

7. Retirement and pension benefits. List all that apply for filer (and spouse if filing jointly) including benefits from a deceased spouse.

A	4	В	С	D	E	F
Enter Private o	"X" for or Public	Enter "X" for Deceased Spouse	Payer FEIN (from 1099-R) (Example: 38-1234567) (see instructions)	Distribution Code	Name of Payer	Pension Amount Included in AGI
						00
						00
						00
						00
						00
						00
						00
						00
						00
						00

Check this box and complete the *Michigan Pension Continuation Schedule* (Form 4973) if you have more than ten sources of Retirement and Pension Benefits.

Continue on page 2. This form cannot be processed if page 2 is not completed and attached. You must also attach a completed MI-1040 and Schedule 1 when filing Form 4884.

# PART 3: To determine which section below to complete, review the questionnaire: "Which Section of Form 4884 Should I Complete?" on page 16 of the MI-1040 book. Complete only <u>one</u> of the sections below. SECTION A:

8.	Enter \$49,861 if single or \$99,723 if filing jointly. Reduce this amount by any military or railroad retirement benefits from Schedule 1, line 11.	8.	00
9.	Enter total <b>public</b> retirement and pension benefits (including public benefits received from a deceased spouse if deceased spouse was born prior to January 1, 1946 and died prior to 2016).	9.	00
10.	Subtotal. Subtract line 9 from line 8. If line 9 is more than line 8, enter "0"	10.	00
11.	Enter total <b>private</b> retirement and pension benefits (including private benefits received from a deceased spouse if deceased spouse was born prior to January 1, 1946 and died prior to 2016).	11.	00
12.	If deceased spouse was born between January 1,1946 and December 31, 1952 and died prior to 2016, enter deceased spouse retirement and pension benefits (maximum \$20,000 if single or \$40,000 if filing jointly).	12.	00
13.	Add lines 11 and 12	13.	00
14.	Enter the smaller of lines 10 or 13	14.	00
	Total Retirement and Pension Benefits Subtraction. Add lines 9 and 14. Carry this amount to Schedule 1, line 25.	15.	00
SECT	ION B:		
16.	Enter \$49,861 if single or \$99,723 if filing jointly. Reduce this amount by any military or railroad retirement benefits from Schedule 1, line 11	16.	00
17.	Enter <b>public</b> benefits received from a deceased spouse who died prior to 2016	17.	00
18.	Subtotal. Subtract line 17 from line 16. If line 17 is more than line 16, enter "0"	18.	00
19.	Enter <b>private</b> benefits received from a deceased spouse who died prior to 2016	19.	00
20.	Enter the smaller of lines 18 or 19	20.	00
21.	Add lines 17 and 20	21.	00
22.	Enter total filer and spouse retirement and pension benefits	22.	00
23.	Maximum Allowable Pension Deduction. Enter \$20,000 if single or \$40,000 if filing jointly. If you checked box 23C or 23F on Schedule 1, see instructions	23.	00
24.	Subtract line 21 from line 23. If line 21 is more than line 23, enter "0"	24.	00
25.	Enter the smaller of lines 22 or 24	25.	00
	Total Retirement and Pension Benefits Subtraction. Add lines 21 and 25. Carry this amount to Schedule 1, line 25	26.	00
	ION C:		
21.	<b>Total Retirement and Pension Benefits Subtraction.</b> Enter total retirement and pension benefits, including benefits received from a deceased spouse who died prior to 2016 (maximum \$20,000 if single or \$40,000 if filing jointly). If you checked box 23C and/or 23F on Schedule 1 or have military or railroad retirement benefits reported on Schedule 1, line 11, see instructions. Carry this amount to Schedule 1, line 25.		00

#### **SECTION D:**

28.	Total Retirement and Pension Benefits Subtraction. If you checked box 23C and/or 23F on
	Schedule 1 and the older of you or your spouse was born on or after January 1, 1953 but before
	January 2, 1955, enter retirement and pension benefits you received, up to \$15,000 per eligible
	taxpayer. If you have military or railroad retirement benefits reported on Schedule 1, line 11, see
	instructions. Carry this amount to Schedule 1, line 25



### Attach to Form MI-1040 and Schedule 1.

Issued under authority of Public Act 281 of 1967, as amended.

# 2016 MICHIGAN Pension Schedule (Form 4884)

If the filer and spouse (and deceased spouse from whom a surviving spouse is receiving benefits) were born after December 31, 1952, STOP; you are not entitled to a pension subtraction *unless* you have reached age 62 and receive Social Security exempt retirement benefits. Refer to the instructions for more details.

If the older of you or your spouse was born during the period January 1, 1946 through January 1, 1950, and reached age 67 on or before December 31, 2016, do not complete this form. Instead, complete Schedule 1, line 24.

Type or print in blue or black ink. Print numbers like this: 0/23456789 - NOT like this:  $\emptyset$  1 4 7

### Attachment 23

1. Filer's First Name	M.I.	Last Name	2. Filer's Full Social Security No. (Example: 123-45-6789)
If a Joint Return, Spouse's First Name	M.I.	Last Name	3. Spouse's Full Social Security No. (Example: 123-45-6789)

#### Failure to complete this form in its entirety will result in your pension subtraction being denied.

### PART 1: FILER'S AGE

 4. Primary Filer Year of Birth (ex. 19xx)
 5. If a Joint Return, Spouse Year of Birth (ex. 19xx)

#### If you are receiving retirement and pension benefits from a deceased spouse who was born prior to January 1, 1953, complete lines 6a through 6c.

6a. Deceased Spouse Name	6b. Deceased Spouse Full Social Security No.	6c. Deceased Spouse Year of Birth (ex. 19xx)

### PART 2: RETIREMENT AND PENSION BENEFITS (see instructions)

Do not enter Social Security, military or railroad retirement benefits here (see Schedule 1).

7. Retirement and pension benefits. List all that apply for filer (and spouse if filing jointly) including benefits from a deceased spouse.

A	4	В	С	D	E	F
Enter Private o	"X" for or Public	Enter "X" for Deceased Spouse	Payer FEIN (from 1099-R) (Example: 38-1234567) (see instructions)	Distribution Code	Name of Payer	Pension Amount Included in AGI
						00
						00
						00
						00
						00
						00
						00
						00
						00
						00

Check this box and complete the *Michigan Pension Continuation Schedule* (Form 4973) if you have more than ten sources of Retirement and Pension Benefits.

Continue on page 2. This form cannot be processed if page 2 is not completed and attached. You must also attach a completed MI-1040 and Schedule 1 when filing Form 4884.

# PART 3: To determine which section below to complete, review the questionnaire: "Which Section of Form 4884 Should I Complete?" on page 16 of the MI-1040 book. Complete only <u>one</u> of the sections below. SECTION A:

8.	Enter \$49,861 if single or \$99,723 if filing jointly. Reduce this amount by any military or railroad retirement benefits from Schedule 1, line 11.	8.	00
9.	Enter total <b>public</b> retirement and pension benefits (including public benefits received from a deceased spouse if deceased spouse was born prior to January 1, 1946 and died prior to 2016).	9.	00
10.	Subtotal. Subtract line 9 from line 8. If line 9 is more than line 8, enter "0"	10.	00
11.	Enter total <b>private</b> retirement and pension benefits (including private benefits received from a deceased spouse if deceased spouse was born prior to January 1, 1946 and died prior to 2016).	11.	00
12.	If deceased spouse was born between January 1,1946 and December 31, 1952 and died prior to 2016, enter deceased spouse retirement and pension benefits (maximum \$20,000 if single or \$40,000 if filing jointly).	12.	00
13.	Add lines 11 and 12	13.	00
14.	Enter the smaller of lines 10 or 13	14.	00
	Total Retirement and Pension Benefits Subtraction. Add lines 9 and 14. Carry this amount to Schedule 1, line 25.	15.	00
SECT	ION B:		
16.	Enter \$49,861 if single or \$99,723 if filing jointly. Reduce this amount by any military or railroad retirement benefits from Schedule 1, line 11	16.	00
17.	Enter <b>public</b> benefits received from a deceased spouse who died prior to 2016	17.	00
18.	Subtotal. Subtract line 17 from line 16. If line 17 is more than line 16, enter "0"	18.	00
19.	Enter <b>private</b> benefits received from a deceased spouse who died prior to 2016	19.	00
20.	Enter the smaller of lines 18 or 19	20.	00
21.	Add lines 17 and 20	21.	00
22.	Enter total filer and spouse retirement and pension benefits	22.	00
23.	Maximum Allowable Pension Deduction. Enter \$20,000 if single or \$40,000 if filing jointly. If you checked box 23C or 23F on Schedule 1, see instructions	23.	00
24.	Subtract line 21 from line 23. If line 21 is more than line 23, enter "0"	24.	00
25.	Enter the smaller of lines 22 or 24	25.	00
	Total Retirement and Pension Benefits Subtraction. Add lines 21 and 25. Carry this amount to Schedule 1, line 25	26.	00
	ION C:		
21.	<b>Total Retirement and Pension Benefits Subtraction.</b> Enter total retirement and pension benefits, including benefits received from a deceased spouse who died prior to 2016 (maximum \$20,000 if single or \$40,000 if filing jointly). If you checked box 23C and/or 23F on Schedule 1 or have military or railroad retirement benefits reported on Schedule 1, line 11, see instructions. Carry this amount to Schedule 1, line 25.		00

#### **SECTION D:**

28.	Total Retirement and Pension Benefits Subtraction. If you checked box 23C and/or 23F on
	Schedule 1 and the older of you or your spouse was born on or after January 1, 1953 but before
	January 2, 1955, enter retirement and pension benefits you received, up to \$15,000 per eligible
	taxpayer. If you have military or railroad retirement benefits reported on Schedule 1, line 11, see
	instructions. Carry this amount to Schedule 1, line 25



Attachment 04

# **2016 MICHIGAN Pension Continuation Schedule**

INSTRUCTIONS: Complete this form if you have income from more than ten (10) retirement and pension benefits. This is a continuation of the *Michigan Pension Schedule* (Form 4884), Part 2, line 7. Do not enter Social Security, military or railroad retirement benefits here (see Schedule 1).

Type or print in blue or black ink. Print numbers like this: 0/23456789 - NOT like this: Ø 1 4 7

31 I			Attachment 24
1. Filer's First Name	M.I.	Last Name	2. Filer's Full Social Security No. (Example: 123-45-6789)
			— —
If a Joint Return, Spouse's First Name	M.I.	Last Name	3. Spouse's Full Social Security No. (Example: 123-45-6789)

4. Retirement and pension benefits. List all additional benefits that apply for filer (and spouse if filing jointly) including benefits from a deceased spouse.

4	4	В	С	D	E	F
Enter Private o	"X" for or Public	Enter "X" for Deceased Spouse	Payer FEIN (from 1099-R) (Example: 38-1234567) (see instructions)	Distribution Code	Name of Payer	Pension Amount Included in AGI
						00
						00
						00
						00
						00
						00
						00
						00
						00
						00
						00
						00
						00
						00
						00

You must also attach a completed MI-1040, Schedule 1 and Form 4884 when filing this form.

# 2016 MICHIGAN Voluntary Contributions Schedule

INSTRUCTIONS: Use this schedule to make a donation from your refund to any of the organizations listed below. If you are not receiving a refund, your donation will increase your tax due. Check the box associated with the dollar amount you wish to contribute in columns A or B or enter a specific dollar amount greater than \$10 in the space provided in column C. Enter the total of your contribution for each line in column D. For detailed descriptions of each fund, see the reverse side of this form. Attach completed form to Form MI-1040.

Type or print in blue or black ink.	Print numbers like this:	0123456789 - NOT like this: $\emptyset$ 1 4 7	Attachment 18
Filer's First Name	M L Last Name	Filer's Full Social Socurity No. (F	vample: 123 45 6780)

If a Joint Return, Spouse's First Name	M.I.	Last Name	Spouse's Full Social Security No. (Example: 123-45-6789)

		Α.	В.	<b>C. Other Amount</b> (greater than \$10)	D. Total Contribution
1.	ALS of Michigan ("Lou Gehrig's Disease") Fund.	\$5	\$10	\$ 00 1.	00
2.	Alzheimer's Association of Michigan	\$5	\$10	\$ 00 2.	00
3.	American Red Cross Michigan Fund	\$5	\$10	\$ 00 3.	00
4.	Animal Welfare Fund	\$5	\$10	\$ 00 4.	00
5.	Children of Veterans Tuition Grant Program	\$5	\$10	\$ 00 5.	00
6.	Children's Trust Fund - Supporting and Strengthening Families in Michigan	\$5	\$10	\$ 00 6.	00
7.	Michigan Junior Achievement Fund	\$5	\$10	\$ 00 7.	00
8.	Military Family Relief Fund	\$5	\$10	\$ 00 8.	00
9.	Special Olympics Michigan	\$5	\$10	\$ 00 9.	00
10.	United Way Fund	\$5	\$10	\$ 00 10.	00
11.	Add column D, lines 1 through 10. Enter tota	al of column D	here and carry an	nount to your MI-1040, line 22 11.	00

This form must be attached to your MI-1040 to ensure your contributions are properly credited to the designated fund(s).

# Instructions for Form 4642, Voluntary Contributions Schedule

Michigan taxpayers can contribute \$5, \$10, or more to any of the following funds on the *Voluntary Contributions Schedule* (Form 4642). **Contributions to these funds will increase your tax liability or reduce your refund.** 

## ALS of Michigan - (Lou Gehrig's Disease) Fund

ALS of Michigan – Lou Gehrig's Disease Fund is dedicated to helping pALS (person with ALS), their families, and caregivers live life as fully as possible. We meet our mission through a full complement of critically needed programs including: support groups, workshops and seminars; durable medical equipment loan closet; augmentative and alternative speech services; Respite Care Assistance program; professional social work services; information and advocacy services for pALS; and much, much more. 100% of all contributions remain in Michigan helping Michigan's ALS community.

### Alzheimer's Association of Michigan

The Alzheimer's Association of Michigan offers life changing support to the nearly 200,000 Michigan individuals and families living with Alzheimer's disease and other dementias. Services include a 24/7 hour helpline, education to professional and family care partners, support groups, care consultations, early stage programming, advocacy and information and referral services. Safety services are also offered, including Safe Return/Medic Alert.

### American Red Cross Michigan Fund

The American Red Cross helps alleviate human suffering in the face of emergencies by mobilizing the power of volunteers and the generosity of donors. The Red Cross assisted 3,673 Michigan families through disasters last year, while more than 6,000 volunteers were recruited and an additional 81,000 residents received critical lifesaving training. The Red Cross also helped more than 2,200 Michigan military members, veterans and their families prepare for, cope with and respond to the challenges of military service. On average 91 cents of every dollar the Red Cross spends is invested in humanitarian services and programs.

### Animal Welfare Fund

The goal of the Animal Welfare Fund is to support projects that increase the number of Michigan dogs and cats sterilized prior to adoption and that educate the public and animal care personnel on the proper care of animals per Michigan's anti-cruelty laws. The Michigan Department of Agriculture and Rural Development (MDARD) offers grants to promote such activities pursuant to the Animal Welfare Fund Act, including spaying and neutering of Michigan dogs and cats, anti-cruelty and proper care programs, and certain anti-cruelty training for staff at Michigan's registered shelters. Michigan's homeless animals in registered shelters are the primary recipients of these grant dollars.

# Children of Veterans Tuition Grant Program

Help send the child of a Michigan veteran to a Michigan college or university! Contributions will be a key source of funding for the undergraduate tuition expenses of children of certain deceased or disabled veterans.

# Children's Trust Fund - Supporting and Strengthening Families in Michigan

Services funded by your generous donation include but are not limited to: parent education and support groups; adult and child education about child sexual abuse prevention; safe sleep education and resources to prevent accidental infant death due to reasons that are 100% preventable; in-home visitation services; teaching professionals about mandated reporting; infant head trauma prevention education to new parents and caregivers; supporting baby pantries across the state to provide diapers, formula, clothing and parenting education; and providing respite care to relieve parental stress. The Children's Trust Fund is the Michigan Chapter of Prevent Child Abuse America.

### Michigan Junior Achievement Fund

The Michigan Junior Achievement Fund empowers Michigan youth to own their economic success by inspiring and preparing them to succeed in a global economy. Our volunteer-led K-12 programs foster work-readiness, entrepreneurship, and financial literacy skills using experiential learning to inspire kids to dream big and reach their potential. JA Alumni have greater high school and post high school education completion rates. JA Alumni own their own businesses at twice the rate of the general population and have moved out of low income households to middle and upper income households at higher rates than the general population.

### Military Family Relief Fund

The Military Family Relief Fund provides grants to qualifying families of military members in either the Michigan National Guard or Reserves who are called to active duty as a result of the national response to the September 11, 2001 terrorist attacks.

### Special Olympics Michigan

Special Olympics Michigan provides life-changing opportunities for more than 23,000 children and adults with intellectual disabilities in Michigan to be respected, accepted, included and celebrated for their abilities. Our Unified Champion Schools program is a school-focused initiative that reduces bullying in schools by bringing students with and without intellectual disabilities together through education, sports and youth leadership, leading to acceptance, respect and friendship. Our Healthy Athletes program provides free health screenings to people with intellectual disabilities who face an increased risk of secondary health issues.

## United Way Fund

Contributions to the United Way Fund (of America) will be used to improve the lives of Michigan residents by mobilizing the caring power of communities to provide for basic needs, including, but not limited to, food, clothing, and shelter.

### **TABLE 3 - FEDERAL SCHEDULES**

If you file any of the following schedules or fo	orms with your federal return you must attach a copy to your Michigan income tax return:
Schedule A	Itemized Deductions
	Interest and Dividend Income (if over \$5,000)
Schedule C or C-EZ	Profit or Loss From Business
Schedules D and 4797	Capital and Ordinary Gains and Losses
Schedule E	Supplemental Income and Loss
Schedule F	
Schedule R or 1040A Schedule 3	Credit for the Elderly or Disabled
Form 1040NR	Nonresident Alien Income Tax Return
Form 2555	Foreign Earned Income
Form 3903 or 3903-F	
	Application for Automatic Extension of Time to File U.S. Individual Income Tax Returns
	Computation of Deductible Loss From Activity Described in IRC Section 465(c)
Form 8829	Expenses for Business Use of Your Home
If you have income or losses attributable to other	ner states, you must attach all relevant federal schedules and supporting statements. The type, source

If you have income or losses attributable to other states, you must attach all relevant federal schedules and supporting statements. The type, source and location of the income or losses must be identified. Schedules showing rental of personal property must report where the property is being used. Attach Schedule K-1s which support your attached federal Schedules B, D, E and 4797. If you do not attach these schedules and statements, processing of your return may be delayed or your credit/subtraction may be denied.

### Deceased Taxpayer Chart of Examples (see instructions, pages 6 and 25.)

#### A. Joint Filers with Surviving Spouse

	•	•	
1. Filer's First Name	M.I.	Last Name	
John	Α	Brown	DECD
If a Joint Return, Spouse's First Name	M.I.	Last Name	
Jane	C	Brown	

### **B. Single Filer with Personal Representative**

1. Filer's First Name	M.I.	Last Name			
John	A	Brown	EST OF		
If a Joint Return, Spouse's First Name	M.I.	Last Name			
Home Address (Number, Street, or P.O.	Box)	·			
Sam W. Jones	RE	EΡ	123 Main St.		
C. Single Filer with Claimant					
1. Filer's First Name	M.I.	Last Name			
John	A	Brown	DECD		
If a Joint Return, Spouse's First Name	M.I.	Last Name			
Home Address (Number, Street, or P.O.	Box)				
Sam W. Jones	CI	AIMANT	123 Main St.		

### **D. Joint Filers with Personal Representative**

1. Filer's First Name	M.I.	Last Name	
John	Α	Brown	EST OF
If a Joint Return, Spouse's First Name	M.I.	Last Name	
Jane	C	Brown	EST OF
Home Address (Number, Street, or P.O.	Box)		
Sam W. Jones	RI	EP 12	3 Main St.

### E. Joint Filers with Claimant

1. Filer's First Name	M.I.	Last Name	
John	Α	Brown	DECD
If a Joint Return, Spouse's First Name	M.I.	Last Name	
Jane	C	Brown	DECD
Home Address (Number, Street, or P.O.	Box)		
Sam W. Jones	CL	AIMANT	123 Main St.

CEANWART 125 Main St.	
WORKSHEET 5 - EXEMPTION ALLOWANCE FOR SCHE When One Spouse Is a Full-Year Resident and the other a Part-Year or N	-
Computing Amount of Exemption for Part-Year or Nonresident Income	
1. Michigan Taxable Income of spouse who is NOT a full-year resident income	1
<ol> <li>Z. Total Taxable Income of spouse who is NOT a full-year resident</li></ol>	
<ol> <li>Divide line 1 by line 2 and enter percentage here</li></ol>	
<ol> <li>Divide the Foy the 2 and ener percentage nere.</li> <li>Michigan personal exemption allowance.</li> </ol>	
<ol> <li>Number of spouse's special exemptions from MI-1040, line 9b</li> </ol>	ΤΨτιίου
x \$2,600	5
6. Spouse's qualified disabled veteran exemption from MI-1040, line 9c x \$400	
7. Add lines 4, 5, and 6	
8. Multiply line 7 by the percentage on line 3	
Computing Amount of Prorated Exemption Amount for Dependents	
9. Amount from Schedule NR, line 14B	9.
10. Amount from Schedule NR, line 14A	.10.
11. Divide line 9 by line 10 and enter percentage here	.11. %
12. Multiply line 11 by exemption allowance of \$4,000	.12.
13. Multiply line 12 by the number of dependents claimed	.13.
14. Multiply line 11 by the number of dependents claimed who are qualified disabled veterans	
(from MI-1040, line 9c) x \$400	.14
15. Multiply line 11 by the number of dependents claimed with special exemptions	
from MI-1040, line 9b x \$2,600	.15
Computing Amount of Exemption for Michigan Resident Spouse	
16. Resident spouse's personal exemption allowance	.16. \$4,000
17. Number of resident spouse's special exemptions from MI-1040, line 9b x \$2,600	.17
18. Resident spouse's qualified disabled veteran exemption from MI-1040, line 9c x \$400	.18
19. Add lines 16, 17, and 18	.19
20. Add lines 8, 13, 14, 15, and 19 and carry to Schedule NR, line 19	.20

# School District Code List (See MI-1040 or MI-1040CR, line 4.)

Michigan public school districts are listed alphabetically with code numbers to the **left** of the names. When more than one district has the same name, the county or city name in parentheses helps you choose the right district. **Residents**, choose the code for the district where you lived on December 31, 2016. Call your local assessor or treasurer if you do not know your school district name. **Nonresidents**, enter "10000" in the school district code box.

	5		,				
31020	Adams Twp.	73180	Bridgeport-Spaulding	80050	Decatur	70010	Grand Haven
46020	Addison	11340	Bridgman	76090	Deckerville	23060	Grand Ledge
46010	Adrian	47010	Brighton	08010	Delton-Kellogg	41010	Grand Rapids
58020	Airport	17140	Brimley	17050	DeTour	41130	Grandville
79010	Akron-Fairgrove	46050	Britton Deerfield	82010	Detroit	62050	Grant
24030	Alanson	12020	Bronson	19010	DeWitt	42030	Grant Twp.
05010	Alba	76060	Brown City	81050	Dexter	38050	Grass Lake
13010	Albion	11310	Buchanan	31100	Dollar Bay-Tamarack City	59070	Greenville
01010	Alcona	28035	Buckley	14020	Dowagiac Union	82300	Grosse Ile Twp.
74030	Algonac	56020	Bullock Creek	44050	Dryden	82055	Grosse Pointe
03030	Allegan	75020	Burr Oak	58050	Dundee	39065	Gull Lake
82020	Allen Park	02020	Burt Twp.	78030	Durand	52040	Gwinn
70040	Allendale	78020	Byron	74050	East China	11670	Hagar Twp.
29010	Alma	41040	Byron Center	50020	East Detroit	35020	Hale
44020	Almont	83010	Cadillac	41090	East Grand Rapids	03100	Hamilton
04010	Alpena	41050	Caledonia	38090	East Jackson	82060	Hamtramck
50040	Anchor Bay	31030	Calumet	15060	East Jordan	31010	Hancock
81010	Ann Arbor	30010	Camden-Frontier	33010	East Lansing	38100	Hanover-Horton
06010	Arenac Eastern	74040	Capac	34340	Easton Twp.	32060	Harbor Beach
50050	Armada	25080	Carman-Ainsworth	23050	Eaton Rapids	24020	Harbor Springs
07010	Arvon Twp.	55010	Carney-Nadeau	11250	Eau Claire	13070	Harper Creek
29020	Ashley	79020	Caro	82250	Ecorse	82320	Harper Woods
13050	Athens	73030	Carrollton	14030	Edwardsburg	18060	Harrison
25130	Atherton	59020	Carson City-Crystal	05060	Elk Rapids	64040	Hart
60010	Atlanta	76070	Carsonville-Pt. Sanilac	32050	Elkton-Pigeon-Bay Port Laker	80120	Hartford
06020	Au Gres-Sims	32030	Caseville	05065	Ellsworth	47060	Hartland
02010	AuTrain-Onota	79030	Cass City	31070	Elm River Twp.	33060	Haslett
63070	Avondale	14010	Cassopolis	49055	Engadine	08030	Hastings
32010	Bad Axe	41070	Cedar Springs	21010	Escanaba	63130	Hazel Park
43040	Baldwin	50010	Center Line	09050	Essexville-Hampton	73210	Hemlock
80020	Bangor (Van Buren)	05035	Central Lake	67020	Evart	62060	Hesperia
80240	Bangor Twp.	59125	Central Montcalm	66045	Ewen-Trout Creek	82070	Highland Park
09030	Bangor Twp. (Bay)	75030	Centreville	40060	Excelsior	60020	Hillman
07020	Baraga	15050	Charlevoix			30020	Hillsdale
21090	Bark River-Harris	23030	Charlotte	68030	Fairview	70020	Holland
19100	Bath	31050	Chassell Twp.	63200	Farmington	63210	Holly
13020	Battle Creek	16015	Cheboygan	18020	Farwell	33070	Holt
09010	Bay City	81040	Chelsea	03050	Fennville	61120	Holton
37040	Beal City	73110	Chesaning Union	25100	Fenton	13080	Homer
51020	Bear Lake	54025	Chippewa Hills	63020	Ferndale	03070	Hopkins
15010	Beaver Island	50080	Chippewa Valley	50090	Fitzgerald	72020	Houghton Lake
26010	Beaverton	32040	Church	82180	Flat Rock Flint	31110	Houghton-Portage Twp.
58030	Bedford	18010	Clare	25010 25120		47070	Howell
25240	Beecher	63090	Clarenceville	40020	Flushing	46080	Hudson
34080	Belding	63190	Clarkston	41110	Forest Area Forest Hills	70190	Hudsonville
05040	Bellaire	63270	Clawson	36015	Forest Park	82340	Huron
23010	Bellevue	39020	Climax-Scotts	19070	Fowler	63220	Huron Valley
25060	Bendle	46060	Clinton	47030	Fowlerville	58070	Ida
25230	Bentley	50070	Clintondale	73190	Frankenmuth	44060	Imlay City
11010	Benton Harbor	25150	Clio	10025	Frankfort-Elberta	82080	Inkster
10015	Benzie County Central	12010	Coldwater	50100	Fraser	16050	Inland Lakes
63050	Berkley	56030	Coleman	73200	Freeland	34010	Ionia
34140	Berlin Twp.	32260	Colfax Twp.	62040	Fremont	34360	Ionia Twp.
11240	Berrien Springs	11330	Coloma	61080	Fruitport	22010	Iron Mountain
27010	Bessemer	75040	Colon	29050	Fulton	27020	Ironwood
21065	Big Bay De Noc	38040	Columbia			52180	Ishpeming
62470	Big Jackson	39030	Comstock	39050	Galesburg-Augusta	29060	Ithaca
54010	Big Rapids	41080	Comstock Park	82050	Garden City		
73170	Birch Run	38080	Concord	69020	Gaylord	38170	Jackson
63010	Birmingham	75050	Constantine	25070	Genesee	58080	Jefferson (Monroe)
46040	Blissfield	70120	Coopersville	82290	Gibraltar	70175	Jenison
63080	Bloomfield Hills	78100	Corunna	21025	Gladstone	69030	Johannesburg-Lewiston
80090	Bloomingdale	80040	Covert	26040	Gladwin	30030	Jonesville
49020	Bois Blanc Pines	20015	Crawford AuSable	45010	Glen Lake		
15020	Boyne City	82230	Crestwood	03440	Glenn	39010	Kalamazoo
15030	Boyne Falls	76080	Croswell-Lexington	80110	Gobles	51045	Kaleva Norman Dickson
63180	Brandon	33040	Dansville	41120	Godfrey-Lee	40040	Kalkaska
11210	Brandywine	25140	Davison	41020	Godwin Heights	25110	Kearsley
29040	Breckenridge	82030	Dearborn	25050	Goodrich		
22030	Breitung Twp.	82040	Dearborn Heights	25030	Grand Blanc		

41140 Kelloggsville 41145 Kenowa Hills 41150 Kent City Kentwood 41160 28090 Kingsley 79080 Kingston 07040 L'Anse 50140 L'Anse Creuse 78040 Laingsburg 57020 Lake City 25200 Lake Fenton 31130 Lake Linden-Hubbell 63230 Lake Orion 50120 Lake Shore (Macomb) 11030 Lakeshore (Berrien) 13090 Lakeview (Calhoun) 50130 Lakeview (Macomb) Lakeview (Montcalm) 59090 25280 LakeVille 34090 Lakewood 63280 Lamphere 33020 Lansing 44010 Lapeer 80130 Lawrence 80140 Lawton 45020 Leland 49040 Les Cheneaux 33100 Leslie 81070 Lincoln Lincoln Park 82090 25250 Linden 30040 Litchfield 82095 Livonia Lowell 41170 Ludington 53040 49110 Mackinac Island 16070 Mackinaw City 46090 Madison (Lenawee) 63140 Madison (Oakland) 05070 Mancelona 81080 Manchester 51070 Manistee 77010 Manistique 83060 Manton Maple Valley 23065 13095 Mar Lee 14050 Marcellus 67050 Marion 76140 Marlette 52170 Marquette 13110 Marshall 03060 Martin 74100 Marysville 33130 Mason (Ingham) Mason (Monroe) 58090 53010 Mason County Central Mason County Eastern 53020 80150 Mattawan 79090 Mayville McBain 57030 82045 Melvindale-North Allen Park 74120 Memphis 75060 Mendon 55100 Menominee 56050 Meridian 73230 Merrill 83070 Mesick Michigan Center 38120 Mid Peninsula 21135 56010 Midland 81100 Milan 79100 Millington 68010 Mio-AuSable 61060 Mona Shores 58010 Monroe 59045 Montabella 61180 Montague 25260 Montrose

49070 Moran Twp. 46100 Morenci 54040 Morley Stanwood 78060 Morrice 50160 Mt. Clemens 25040 Mt. Morris Mt. Pleasant 37010 02070 Munising Muskegon 61010 Muskegon Heights 61020 Napoleon 38130 52090 Negaunee 11200 New Buffalo 50170 New Haven 78070 New Lothrop 62070 Newaygo 52015 N.I.C.E. (Ishpeming) 11300 Niles 30050 North Adams-Jerome 44090 North Branch 55115 North Central 22045 North Dickinson 32080 North Huron 61230 North Muskegon 45040 Northport 41025 Northview 82390 Northville 38140 Northwest 22025 Norway-Vulcan 75100 Nottawa 63100 Novi 63250 Oak Park 61065 Oakridge 33170 Okemos 23080 Olivet 71050 Onaway 23490 Oneida Twp. 51060 Onekama 46110 Onsted 66050 Ontonagon 61190 Orchard View 35010 Oscoda Otsego 03020 19120 Ovid-Elsie 32090 Owendale-Gagetown 78110 Owosso Oxford 63110 39130 Parchment 80160 Paw Paw 76180 Peck 24040 Pellston 13120 Pennfield 64070 Pentwater 78080 Perry Petoskev 24070 Pewamo-Westphalia 19125 17090 Pickford 47080 Pincknev 09090 Pinconning 67055 Pine River 30060 Pittsford 03010 Plainwell 82100 Plymouth-Canton 63030 Pontiac 74010 Port Huron 39140 Portage 34110 Portland 71060 Posen Potterville 23090 52100 Powell Twp. 12040 Quincy 21060 Rapid River 61210 Ravenna 30070 Reading 82110 Redford Union 67060 Reed City 79110 Reese

61220 Reeths-Puffer 52110 Republic-Michigamme Richmond 50180 82120 River Rouge River Valley 11033 82400 Riverview 63260 Rochester 41210 Rockford 71080 Rogers City 50190 Romeo 82130 Romulus 72010 Roscommon 50030 Roseville 63040 Royal Oak 17110 Rudyard 73010 Saginaw City 73040 Saginaw Twp 81120 Saline 46130 Sand Creek 76210 Sandusky 34120 Saranac 03080 Saugatuck 17010 Sault Ste. Marie 39160 Schoolcraft 64080 Shelby Shepherd 37060 Sigel Twp. 3 (Adams) 32610 Sigel Twp. 4 (Eccles) 32620 32630 Sigel Twp. 6 (Kipper) Sodus Twp. 11830 South Haven 80010 50200 South Lake 63240 South Lyon 82140 South Redford 63060 Southfield 82405 Southgate 41240 Sparta 70300 Spring Lake 38150 Springport 73240 St. Charles 49010 St. Ignace 19140 St. Johns 11020 St. Joseph 29100 St. Louis 06050 Standish-Sterling 31140 Stanton Twp 55120 Stephenson 33200 Stockbridge 75010 Sturgis 58100 Summerfield 02080 Superior Central 45050 Suttons Bay 73255 Swan Valley 25180 Swartz Creek 48040 Tahquamenon 35030 Tawas 82150 Taylor Tecumseh 46140 13130 Tekonsha 08050 Thornapple Kellogg 75080 Three Rivers 28010 Traverse City 82155 Trenton 59080 Tri County 63150 Troy 32170 Ubly 13135 Union City 79145 Unionville-Sebewaing 50210 Utica 82430 Van Buren 50220 Van Dyke 69040 Vanderbilt 38020 Vandercook Lake 79150 Vassar 32650 Verona Twp. Vestaburg 59150 Vicksburg 39170

27070	Wakefield-Marenisco
30080	Waldron
64090	Walkerville
63290	Walled Lake
50230	Warren
50240	Warren Woods
63300	Waterford
27080	Watersmeet Twp.
11320	Watervliet
33215	Waverly
03040	Wayland Union
82160	Wayne-Westland
33220	Webberville
52160	Wells Twp.
63160	West Bloomfield
65045	West Branch-Rose City
36025	West Iron County
70070	West Ottawa
38010	Western
82240	Westwood
25210	Westwood Heights
62090	White Cloud
75070	White Pigeon
17160	Whitefish Twp.
58110	Whiteford
61240	Whitehall
81140	Whitmore Lake
35040	Whittemore-Prescott
33230	Williamston
81150	Willow Run
16100	Wolverine
82365	Woodhaven-Brownstown
82170	Wyandotte
41026	Wyoming
74130	Yale
81020	Ypsilanti
	r

70350 Zeeland



# Summary of Income Tax Credits, Additions, and Subtractions

Below is a summary of income tax credits, additions, and subtractions available to taxpayers. Detailed information for each is provided on the page number indicated below.

### Credits

The following refundable credits may be claimed on your MI-1040. The line reference follows the credit listed below.

MI-1040 - Nonrefundable Credits	Page No.
Taxes paid to government units outside Michigan (18)	9
Historic Preservation Tax Credit (19)	9
Small Business Investment Tax Credit (19)	9
MI-1040 - Refundable Credits	Page No.
Homestead Property Tax Credit (25)	23
Farmland Preservation Tax Credit (26)	9
Earned Income Tax Credit (27)	9
Historic Preservation Tax Credit (28)	10

The following credit is claimed on your MI-1040CR-7 Home Heating Credit Claim form.

Home Heating Credit ...... See MI-1040CR-7 Instruction Booklet

### **Additions**

The following additions are claimed on your Schedule 1; total additions are carried forward to your MI-1040, line 11. The Schedule 1 line reference follows the addition listed below.

#### Page No.

<u>B</u>
Gross interest, dividends, and income from obligations or securities of states and their political subdivisions other than Michigan (1)11
Deduction taken on your federal return for self-employment tax or other taxes on or measured by income (2)11
Capital gains from the Michigan column of the MI-1040D or MI-4797 (3) 11
Certain losses from a business or property located in another state (4)11
Net loss from the federal column of your Michigan MI-1040D or MI-4797 (5)11
Gross expenses from Michigan oil and gas activity and nonferrous metallic minerals extraction (6)11
Net operating loss deduction used to reduce AGI (7)11
Money withdrawn in the tax year from a Michigan Education Savings Program (MESP) account if the withdrawal was not a qualified withdrawal as provided in the MESP Act (8) 11
Refund received from a Michigan Education Trust (MET) contract (8)

# **Subtractions**

The following subtractions are claimed on your Schedule 1; total subtractions are carried forward to your MI-1040, line 13. The Schedule 1 line reference follows the subtraction listed below.

Page No.
Income from U.S. government obligations (Series EE Bonds, Treasury notes, etc.) (10)11
Military, Michigan National Guard and taxable railroad retirement benefits (11)11
Gains from federal column of Michigan MI-1040D and MI-4797 (12)11
Income attributable to another state (13)11
Compensation received for active duty in U.S. Armed Forces and taxable Social Security (14)11
Renaissance zone deduction (15)12
Michigan state and city income tax refunds and homestead property tax credit refunds (16)12
Contributions made to accounts established through MESP (17)
Contract price for a MET contract (18)12
Charitable contributions to MET programs (18)12
Gross income from Michigan oil and gas activity and nonferrous metallic minerals extraction (19)12
Exempted Resident tribal member income (20)12
Michigan NOL deduction (21)12
Amount used to determine the credit for elderly or totally and permanently disabled from U.S. Form <i>1040</i> <i>Schedule R</i> (22)13
Holocaust victim payments (22)13
Michigan Standard Deduction (24)13
Qualifying retirement and pension benefits (25). See <i>Pension</i> <i>Schedule</i> (Form 4884)14
Dividends, interest, and capital gains for senior citizens (26)14

Income Tax	Page
Additions to income	
Amending	
Annualizing total household resources	
Appeals	
Blind exemption	
Canadian provincial tax credit	
Deaf exemption	
Deceased	
Direct Deposit	
Disabled, defined	
Due date	
Earned income tax credit	9
Electronic filing	
Estimated payments	
Extensions	
Federal schedules	
Filing requirements	
Homestead property	
Interest	
Line-by-line instructions	8
MESP	
MET	11, 12
Military pay	3, 11
Net operating losses	7, 12, 23
Nonresidents, income allocation6,	11, 49, 59
Out-of-state income tax credit	
Part-year residents, income allocation6,	
Penalty	
Pensions and retirement 11, 14, 15, 16,	
Qualified Disabled Veterans exemption	
Reciprocal states	6
Renaissance zone deduction	
Repayments of income reported in a prior year	
Residency	
Rounding numbers	4
Small Business Investment Tax	
(Venture Investment) Credit	
School district code list	
Special exemptions	
Standard Deduction	
State Campaign Fund	
Subtractions from income	
Tax credits available	
Voluntary Contributions Schedule	
Homostoad Proporty Tax Crodit	

# Homestead Property Tax Credit

Alternate credit for senior citizens (renters)	
Amending	23
Bought or sold a home	
Cooperative housing	
Deceased claimant	
Delay paying property tax	23
Disabled, defined (line 5 instructions)	27
Divorced, credit calculation	
Due date	23
Duplexes	24
Farmers	

Home used for business	24
Homestead, defined	23
Income property	24
Line-by-line instructions	27
Married filing separately	26
Married in 2016.	26
Mobile homes	25
Moving	25
Nursing homes	27
Part-year residents	25
Property taxes eligible for credit	24
Qualifying for a property tax credit	23
Rent	25, 30
School district code list	60
Senior citizens, defined (line 5 instructions)	27
Separated, credit calculation	26
Service fee housing	25
Shared housing	27
Special housing	
Subsidized housing	25
Tax-exempt housing	25
Total Household Resources defined	
Total Household Resources limits	23

# Forms, Worksheets and Tables

Forms

4642, Michigan Voluntary Contributions Schedule	57-58
4884, Michigan Pension Schedule	
4973, Michigan Pension Continuation Schedule	
MI-1040, Individual Income Tax Return	
MI-1040CR, Homestead Property Tax Credit Claim	
Schedule 1, Additions and Subtractions	
Schedule NR, Nonresident and Part-Year	
Resident Schedule	49-50
Schedule W, Withholding Tax Schedule	
Worksheets	
Alternate Property Tax Credit for Renters	
65 and Older	
Exemption Allowance for Schedule NR	59
FIP/MDHHS Benefits	
Taxable Railroad Retirement Benefits	
or Qualified Retirement and Pension Benefits	17
Use Tax	8
Questionnaire	
Which Section of Form 4884 Should I Complete	
Tables	
Federal Schedules	59
Homestead Property Tax Credit Phase Out	
Percent of Taxes Not Refundable (MI-1040CR)	
Senior Credit Reduction (MI-1040CR)	
Use Tax	8
Miscellaneous	
New for 2016	2
Tax Assistance	
Treasury Offices	64

## 

# **Financial Information for Fiscal Year 2015**

This information is intended to provide an overview and broad perspective of the State's financial operations. These figures were derived from the latest Michigan Comprehensive Annual Financial Report for the fiscal year ended September 30, 2015.

### **State Revenues and Financing Sources**

(Millions of Dollars)

<u>Financing Source</u> Sales and Use Taxes Income Tax Other Revenue & Taxes Motor Vehicle & Fuel Taxes State Education Tax Tobacco & Liquor Taxes Business Corporate and Ins. Taxes	<u>Amount</u> \$9,309.8 8,987.9 5,159.5 2,016.6 1,857.7 1,149.2 1,214.6	%           30.5%           29.5%           16.9%           6.6%           6.1%           3.8%           4.0%
Business, Corporate and Ins. Taxes Lottery Profits		4.0% 2.6%
Total	\$30,483.7	100.0%

### **State Expenditures and Financing Uses**

(Millions of Dollars)

Financing Source	Amount	<u>%</u>	Financing Use	Amount	<u>%</u>	
Sales and Use Taxes	\$9,309.8	30.5%	Education	\$13,661.9	44.8%	
Income Tax	8,987.9	29.5%	Health Services	4,832.7	15.9%	
Other Revenue & Taxes	5,159.5	16.9%	Public Safety & Corrections	2,586.6	8.4%	
Motor Vehicle & Fuel Taxes	2,016.6	6.6%	Transportation	2,069.7	6.8%	
State Education Tax	1,857.7	6.1%	General Government	2,683.0	8.8%	
Tobacco & Liquor Taxes	1,149.2	3.8%	Economic Dev. & Environmental Reg.	1,007.8	3.3%	
Business, Corporate and Ins. Taxes	s 1,214.6	4.0%	Human Services	1,327.0	4.4%	
Lottery Profits	788.4	2.6%	Revenue Sharing to Local Governments	5 1,122.4	3.7%	
			Other	1,210.6	<u>4.0%</u>	
Total	\$30,483.7	100.0%	Total	\$30,483.7	100.0%	
Figures represented in millions of dollars may not add to totals because of rounding.						
rightes represented in minions of donars may not add to totals because of rounding.						

# **Treasury Offices**

Treasury office staff do not prepare tax returns.

#### DETROIT

Cadillac Place, Suite L-380 3060 W. Grand Blvd.

### **DIMONDALE \***

7285 Parsons Drive (\*NOT a mailing address) **ESCANABA** 

State Office Building, 1st Floor 305 Ludington Street (open 8 - 12 only)

#### FLINT

State Office Building, 7th Floor 125 E. Union Street

#### **GRAND RAPIDS**

State Office Building, 2nd Floor 350 Ottawa Avenue, NW - Unit 17

# **STERLING HEIGHTS**

41300 Dequindre Road, Suite 200

### TRAVERSE CITY

701 S. Elmwood Avenue, 4th Floor (open 8 - 12 only)